

Arizona Corporation Commission FY 2022/2023 Budget Request & Business Strategies



Arizona Corporation Commission Mission Statement

The Arizona Corporation Commission's mission is to ensure safe, reliable, and affordable utility services; have railroad and pipeline systems that are operated and maintained in a safe manner; grow Arizona's economy as we help local entrepreneurs achieve their dream of starting a business; modernize an efficient, effective, and responsive government agency; and protect Arizona citizens by enforcing an ethical securities marketplace.

Commissioners

Lea Márquez Peterson, Chairwoman

Sandra Kennedy

Jim O'Connor

Justin Olson

Anna Tovar

Executive Director

Matt J. Neubert

Division Directors

Administration – Kim Battista Legal – Robin R. Mitchell

Corporations – Tanya Gibson Safety – Chris Watson

Hearing – Jane Rodda Securities – Mark Dinell

Information Technology – Letty Butner Utilities – Elijah Abinah

^{*}Cover photo curtesy of Southwest Gas, taken on February 28, 2021 of the 7th Street Bridge – Southwest Gas pipeline fire.



Table of Contents

Transmittal Letter	1
Funding Issues	5
Revenue Schedule	18
Sources and Uses Report	45
Agency Fund Summary	74
Expenditure Schedules	87
Administration Hearing Corporations Securities Railroad Pipeline Utilities	87 113 124 145 158 173 184
Legal Information Technology	206 217
Administration Costs	238
Federal Grants	239
Performance Measures	248

COMMISSIONERS

Lea Márquez Peterson – Chairwoman Sandra D. Kennedy Justin Olson Anna Tovar Jim O'Connor



Matthew J. Neubert Executive Director

ARIZONA CORPORATION COMMISSION

September 1, 2021

The Honorable Douglas A. Ducey Governor of Arizona 1700 W. Washington St. Phoenix, AZ 85007

Dear Governor Ducey:

We are pleased to submit our FY2023 Budget Request for the Arizona Corporation Commission. FY2023 finds us firmly committed to continuing our efforts to fulfill the duties entrusted us by the Arizona Constitution efficiently.

The Commission's FY2023 budget proposal continues our FY2022 budget while adding \$3,296,000 in funding to expedite work processes and fund mission-critical public safety positions across agency divisions.

I. General Fund, Operations Appropriation - \$196,000

The Commission is requesting an increase in the operations appropriation of the General Fund for the Railroad Safety program within the Commission's Safety Division. We seek to increase the Commission's operational appropriation authority by \$196,000 in FY2023. This funding will be used to hire one (1) additional Hazardous Materials Inspector and give much-needed base salary adjustments to our current railroad staff to bring them up to industry salary ranges. These railroad positions are critical for the public safety of Arizonans statewide. The Railroad Safety program currently employs six (6) inspectors and (1) supervising inspector. Each inspector is certified by the Federal Railroad Administration (F.R.A.) in a safety discipline. Arizona benefits from approximately 3,000 miles of railroad track and 695 public railroad crossings, and it supports one of the nation's busiest routes. One (1) hazardous materials inspector covers the entire State of Arizona for all hazardous cargo traversing the state. The current inspector has 50% administrative duties as the Supervisor of the Railroad program, translating to the inspector focusing on Hazardous Materials compliance on a part-time basis. Given the importance of the safety and growing volumes of Hazardous Materials, a permanent full-time Hazardous Materials Inspector is required for the public's protection. The Railroad Safety program is the only entity at the Commission funded by General Fund monies.

II. Utility Regulatory Revolving Fund, Operations Appropriation, \$3,100,000

The Commission is requesting an increase in the operations appropriation of the Utility Regulatory Revolving Fund (URRF). URRF is a statutorily created fund, under A.R.S. 40-401(c), that assesses 0.25% of annual gross operating revenues to all regulated utilities with intrastate revenues of \$500,000 and above. This assessment has the ability to generate approximately \$19.7 million each year. However, with our current appropriations, we only have the authority to collect \$16.3 million; \$1.39 million for Residential Utility Consumer Office (RUCO) and \$14.9 million for the Commission. We seek to increase the Commission's operational appropriation by \$3.1 million in FY2023 for a fund total of \$18 million. This additional funding will be used to give much-needed base salary adjustments to critical positions within the agency that have been extremely difficult to recruit and retain staff. Bringing our divisions up to full staffing levels will ensure that utility rates cases are processed in a timely and efficient manner, which will benefit the ratepayers of Arizona. The Commission has several significant rate cases in various process stages or that are anticipated in the coming months, including Arizona Public Service Company, Tucson Electric Power Company, UNS Electric, AEPCO, Southwest Gas, EPCOR Water, EPCOR San Tan Valley (formerly Johnson Utilities), Global Water, Arizona Water, Cactus States and Liberty Water. It is of critical importance that we can achieve full staffing levels to process these cases. This funding request will have no impact on the State's General Fund, or any other state fund, as this money is not usable unless the Commission receives the authority to collect it.

We appreciate your support of our constitutional mission and that of our Divisions, and we look forward to working with you and your staff. Our Executive Director and the ACC staff are happy to assist you and your staff with any questions or information on our budget or operations.

Sincerely,

Commissioner Sandra D. Kennedy

Commissioner Justin Olson

Commissioner Anna Tovar

Commissioner Jim O'Connor

COMMISSIONERS

Lea Márquez Peterson- Chairwoman Sandra D. Kennedy Justin Olson Anna Tovar Jim O'Connor



ARIZONA CORPORATION COMMISSION

August 30, 2021

The Honorable Douglas A. Ducey Governor of Arizona 1700 W. Washington St. Phoenix, AZ 85007

Dear Governor Ducey,

I am writing separately to explain my position on the FY2023 Budget Request for the Arizona Corporation Commission. Unfortunately, I cannot give my support to the entire budget proposal as it is presented. The budget proposal was voted on as a package deal. I am supportive of the Commission's budget request for Item I, but I cannot support the budget request under Item II.

I find the requests made in Item I reasonably supported and narrowly tailored to address specific Commission needs. Regarding Item I, the Commission is making a request for the fifth year in a row for funding for our Safety Division. Specifically, we are requesting funds for one additional Hazmat Inspector and funds to increase baseline salaries to keep up with current inspectors within the industry. Our Safety Division currently only has 7 railroad inspectors, which means each inspector must cover over 2,500 miles of rail in Arizona. Unfortunately, we are currently still dealing with several dangerous railroad crossings in the State.

In contrast to Item I, I do not believe Item II is narrowly tailored to address specific Commission needs. More importantly, I cannot support this item because it is funded through an increase in utility bills. In my view, the Commission should not increase its budget through an increased burden placed on Arizona ratepayers. I agree with the goal expressed that our Commission process rate cases in a more timely and efficient manner, but I don't support accomplishing that goal through an increase in utility bills.

Sincerely,

Commissioner Justin Olson



State of Arizona Budget Request

State Agency

Corporation Commission

A.R.S. Citation: Arizona Constitution, Article XV

Governor DUCEY:

This and the accompanying budget schedules, statements and explanatory information constitute the operating budget request for this agency for Fiscal Year 2023.

To the best of my knowledge all statements and explanations contained in the estimates submitted are true and correct.

Agency Head: Matthew J. Neubert

Title: Executive Director

Matthew J. Neubert 9/1/2021

(signature)

Phone: (602) 542-2965

Prepared By: Cristi Cost

Email Address: Ccost@azcc.gov

Date Prepared: Wednesday, September 1, 2021

Appropriated Funds	FY 2022 Approp	FY 2023 Fund. Issue	FY 2023 Total Budget
Total Amount Requested:	27,949.7	3,296.0	31,245.7
General Fund	623.1	196.0	819.1
Utility Regulation Revolving	14,619.1	3,100.0	17,719.1
Securities Regulatory & Enforcement	5,135.3	0.0	5,135.3
Public Access Fund	6,799.4	0.0	6,799.4
Securities Investment Management Fund	721.6	0.0	721.6
Arizona Arts Trust Fund	51.2	0.0	51.2

Non-Appropriated Funds		FY 2022 Expd. Plan	FY 2023 Fund. Issue	FY 2023 Total Budget
	Total Amount Planned:	2,219.5	0.0	2,219.5
Federal Grants Fund		2,219.5	0.0	2,219.5
Utility Siting Fund		0.0	0.0	0.0
IGA and ISA Fund		0.0	0.0	0.0
•				
	 Total:	30,169.2	3,296.0	33,465.2

Funding Issues List

Agency:	Corporation Commission	
	·	FY 2023

Pric	ority Funding Issue Title	Total FTE	Total Amount	General Fund	Other Aprop. Funds	Non-App Funds	
1	General Fund Appropriation Increase	0.0	196.0	196.0	0.0		0.0
2	Utility Regulatory Revolving Approp Increase	0.0	3,100.0	0.0	3,100.0		0.0
	Total:	0.0	3,296.0	196.0	3,100.0		0.0
	Decision Package Total:	0.0	3,296.0	196.0	3,100.0		0.0

Funding Issue Detail

Agency: Corporation Commission

Issue: 1 General Fund Appropriation Increase

Program: Railroad Safety Calculated ERE: \$32.70 Fund: AA1000-A General Fund (Appropriated) Uniform Allowance: \$0.00

Expenditure Categories FTE	FY 2023 0.0
Personal Services Employee Related Expenses	139.0 55.6
Subtotal Personal Services and ERE:	194.6
Professional & Outside Services	0.0
Travel In-State	0.0
Travel Out-of-State	0.0
Food	0.0
Aid to Organizations & Individuals	0.0
Other Operating Expenditures	1.4
Equipment	0.0
Capital Outlay	0.0
Debt Services	0.0
Cost Allocation	0.0
Transfers	0.0
Program / Fund Total:	196.0

Issue: 2 Utility Regulatory Revolving Approp Increase

Program: Administration Calculated ERE: \$512.10
Fund: CC2172-A Utility Regulation Revolving (Appropriated) Uniform Allowance: \$0.00

Expenditure Categories	FY 2023
FTE	0.0
Personal Services	2,175.0
Employee Related Expenses	870.0
Subtotal Personal Services and ERE:	3,045.0
Professional & Outside Services	0.0
Travel In-State	0.0
Travel Out-of-State	0.0
Food	0.0
Aid to Organizations & Individuals	0.0
Other Operating Expenditures	45.0
Equipment	10.0
Capital Outlay	0.0
Debt Services	0.0
Cost Allocation	0.0
Transfers	0.0
Program / Fund Total:	3,100.0

GENERAL FUND APPROPRIATION INCREASE FUNDING FOR HAZARDOUS MATERIAL RAILROAD INSPECTOR

Problem Statement

The Corporation Commission is asking for an increase to our General Fund appropriation. This will be used to hire one (1) full-time Hazardous Material Inspector and provide base salary adjustments to current railroad inspectors to bring them to industry salary ranges.

Total request: \$196,000 - General Fund.

Arizona benefits from approximately 3,000 miles of railroad track and 695 public railroad crossings, and it supports one of the nation's busiest routes. The Burlington Northern Santa Fe (BNSF) Railroad, which crosses the northern third of the State, carries freight from ports in Los Angeles to distribution points throughout the United States. The Union Pacific (UP) Railroad, which crosses the southern third of Arizona, has double-tracked significant portions of the route in the last couple of years, adding more miles of track to the Arizona rail system. Railroad transportation is an essential part of the economic engine in Arizona and the United States.

The Arizona Corporation Commission (ACC) has jurisdiction over matters of public rail and highway crossings. The Safety Division, Railroad Safety Program, protects the public, railroad employees, economy, and the environment by enforcing ARS Title 40, ACC Rules and Regulations, and the Code of Federal Regulations (CFR Title 49). In partnership with the Federal Railroad Administration (FRA), the ACC inspects and monitors activities to ensure that the railroads meet and maintain the minimum safety requirements. The Inspectors conduct regular inspections, investigate accidents, implement assessments and enforcement actions.

Hazardous Materials Inspector

The protection of rail employees and the public is critical as rail traffic, especially Hazardous Materials (hazmat) transport, increases, and regional population centers continue to grow. Hazmat incidents, especially in highly populated areas, are visible and can be catastrophic.

The Railroads in Arizona transport different hazmat, including corrosive acids to support mining and water treatment, toxic/poisonous inhalation hazards such as Anhydrous Ammonia used in agriculture, and chlorine for water treatment. Large volumes of energy-related hazmat travel through Arizona and enter population centers, including Phoenix and Tucson. Motor fuels, including highly flammable Ethanol, Liquified Petroleum gases, and crude oil, travel in and out of the Phoenix Valley and across the northern portion of the State. Rail shipments into Phoenix, containing ethanol, blended for auto fuel, have increased steadily and now account for more than 11,000 tank carloads per year. Liquified propane gas shipments, adjusting for market forces, account for 5,000 to 7,000 shipments annually.

The Hazardous Materials Inspector carefully inspects hazmat tank cars for the proper qualifications of tanks, valves, fittings, preparation seals, leaks, and damage. Improperly prepared and/or leaking

GENERAL FUND APPROPRIATION INCREASE FUNDING FOR HAZARDOUS MATERIAL RAILROAD INSPECTOR

hazmat packages in transportation pose a tremendous risk to rail employees and the general public. The inspector ensures that improperly prepared or leaking containers are identified and the shipment is contained in a safe place and removed from transportation. The inspector notifies Responders to protect the public. Relevant parties appropriately remediate the problematic package, and the railroad(s) and shipper(s) responsible for the error are held accountable. The inspector provides technical assistance to various parties to assist them in improving their processes and prevent reoccurrences. Data regarding occurrences is retained for statistical analysis and additional action when warranted.

Transloading hazardous materials between rail tank cars and trucks must be monitored and inspected. For example, in and out of Glendale and Tucson, hazmat is shipped by trailers and containers on flat rail cars. This inspector would monitor the condition of the hazmat shipment, the handling of the materials by the railroad, and conduct inspections at customer and shipping facilities. The inspector would review the practices and training of hazmat employees engaged in the loading, unloading, and preparing the hazmat tank cars and packages. The inspector examines the company's Hazardous Materials Security Plans and ensures the adherence to the hazmat regulations protection of the unloading tracks from unauthorized entry.

The Hazardous Materials Inspector conducts in-depth investigations to determine responsible parties in the event of Hazardous Materials accidents and incidents.

The Tempe train derailment on July 29, 2020, involving hazmat, provided an example of an Inspector's positive impact on the public. Two cars of Class 3 Flammable Liquids, Cyclohexanone, one tank car of Sulfuric Acid, and the second car of Sodium Hydroxide, both corrosive liquids, were trapped on a burning bridge above Tempe Town Lake, in Tempe, Arizona. It was later determined that a manway bolt snapped off in the wreck, making it impossible to maintain the integrity of the manway. A Hazardous Materials Inspector, currently the Railroad Supervisor, arrived at the Incident Command Post before the railroad company and assisted the Tempe Fire Department. The inspector identified the tank cars, hazmat involved and aided the Tempe Fire Department in formulating a plan to mitigate the hazards to the public and commence fighting the fire.

Currently, one (1) Hazardous Material Inspector covers the entire State of Arizona. This inspector has 50% administrative duties as the Supervisor of the Railroad Section, translating to the inspector focusing on hazmat compliance on a part-time basis. The Phoenix and Tucson population centers continue to grow, and growth will continue for the foreseeable future. The State's energy needs will increase along with the population growth, and these energy needs will be filled by increases in rail traffic volumes of hazmat.

Given the importance of the safety and growing volumes of Hazardous Materials, a full-time Hazardous Materials Inspector is required for the public's protection.

GENERAL FUND APPROPRIATION INCREASE FUNDING FOR HAZARDOUS MATERIAL RAILROAD INSPECTOR

Railroad Inspectors Job Duties and Disciplines

The Railroad section is responsible for investigating the following accidents, incidents, and complaints:

- Train derailments
- Train/auto Collisions
- Any railroad incident involving a release of hazmat
- Pedestrian injury or fatality at a highway-rail crossing
- Train to train collisions
- Trespasser injury or fatality

- Railroad employee workplace complaints and or injuries
- Complaints by citizens or other public agencies relating to:
 - Blocked Crossing
 - Roadway surfaces at rail crossings
 - Excessive noise caused by train operations

The following six (6) railroad disciplines are reviewed at regular intervals by our seven (7) Railroad Inspectors:

Railroad Tracks: The Inspector examines railroad tracks for proper condition, including alignment, profile, and geometrical surface. Curves and spirals are measured for uniformity and proper superelevation. They also examine switches, derails, and other track-related structures to comply with the state and federal minimum safety standards. Initial track inspections are done from a track-mounted highway vehicle and sometimes by walking. Staff also conducts unannounced "Roadway Worker Protection" inspections, ensuring that railroad workers who work in the foul of active railroad tracks are continuously and adequately protected from train movements.

Locomotives and Railcars: The Inspector examines various components of the several braking systems on railcars and locomotives, the general condition, and particularly the condition and operation of safety appliances that employees depend on for safety; ladders, handholds, and step wells. There are also certain safety features on locomotives with the very high amperage electrical current generated by them that are checked for proper and safe operation and ensure the carriers conduct the required periodic inspections. Locomotives are also inspected for proper operation of the horn, sidelights, headlights, and bells and compliance with all the applicable state and federal regulations. The conducting of entire-train mechanical inspections and air brake tests are also monitored to ensure they are done thoroughly and properly.

Railroad Operating Practices: The Inspector examine the railroad companies for compliance with extensive state and federal regulations in the operating practices area. Examples include the proper certification of locomotive engineers and train operating employees, drug and alcohol testing, and switching operations, including operation of switches and derails, adequate securement for trains and rolling stock, and observation of the efficiency testing of these employees by company officers. This is done to ensure tests are appropriately conducted by managers who are trained to do them and to see that employees are correctly observing wayside signals when moving their trains.

GENERAL FUND APPROPRIATION INCREASE FUNDING FOR HAZARDOUS MATERIAL RAILROAD INSPECTOR

<u>Transportation of Hazardous Materials by Rail:</u> The Inspector examines shipments of hazardous materials on the railroad for compliance with the applicable state and federal regulations. Inspections consist of examination of tank cars and containers on flatcars (COFC) for proper product classification, hazard marking and placarding, leaks, securement of valves and closures, and shipping paper hazardous information. Staff checks that the railroads are handling these hazardous shipments properly. Inspections are also done at shipper and receiver facilities around the state for proper compliance with the loading, unloading, package preparation, and securement standards.

Railroad Crossing Warning Signals, Train Control Signals, and Devices: The Inspector examines the various electronic crossing warning devices for proper operating voltages, grounding, etc., for compliance with state and federal regulations. Similarly, they also examine train control signals for compliance with federal regulations. This inspector also inspects and monitors compliance with the new Positive Train Control (PTC) monitoring and performance standards. PTC is a global railway system that utilizes GPS, wayside, and back-office digital equipment to ensure adequate separation of train movements. It prevents train to train collisions and assuring compliance with track occupancy orders, speed restrictions, and other operating elements.

<u>Public Highway-Rail At-Grade Crossings:</u> The Inspectors examine the crossing surface for driving roughness, roadway geometry, sight visibility, lighting, roadway jurisdiction, signing, striping, etc. Data is measured and recorded according to all applicable federal and state regulations. Staff evaluates the "big picture" in collaboration with other stakeholders such as ADOT, Municipal staff, the railroads, and others to ensure the safety and best interests of the local communities are represented in the railroad crossing maintenance, installation, and upgrade processes. Inspectors make their recommendations to the Commissioners, who are the final authority in regulating railroad crossings in the State of Arizona. They also work to ensure these stakeholders are accountable for maintaining existing crossings to these standards.

Required Training and Certifications

On top of the required five (5) years, minimum, of railroad industry experience in a discipline referenced above, the Commission requires our inspectors to attend and pass the FRA certification program within a year of accepting the job. Each discipline has its own FRA certification. The inspector must have the required railroad experience as a "Journeyman" to obtain the certification. Then the inspector completes a combination of guided on-the-job-training (OJT) with certified inspectors and must attend and graduate from a "Fundamentals" class in their discipline, which gives an overview of the discipline's regulations, inspection techniques, an overview of transportation law, report and violation writing, etc.

Once the inspector attends and successfully graduates from their Fundamentals class and their OJT, the FRA will certify them as an FRA Certified Inspector. The FRA requires annual re-certification via Annual Recurrency training.

GENERAL FUND APPROPRIATION INCREASE FUNDING FOR HAZARDOUS MATERIAL RAILROAD INSPECTOR

The Commission has successfully received grant funding from the FRA for three (3) consecutive years, so our inspectors can travel and attend without burdening the General Fund. This grant saves the State on average \$21,000 annually.

Public Safety Salary Discussion and Data

The current wage structure for the ACC Railroad Safety program is as followed:

Entry-level, Journeyman, Railroad Safety Inspector – \$58,500/yr.

Qualified Inspectors, Senior Inspector – \$63,500/yr.

GX Inspector/Database Manager 65,665/yr.

Assistant Supervisor - \$69,826/yr.

Supervisor –\$74,999/yr.

Comparative Wages and Cost of Living (COLA)

State	Agency	Position	Annual Pay	State COLA index
AZ	ACC RR	Senior Inspector	\$63,500	103.7
MN	MNDOT	RR Safety Spec II	\$66,701	106.5
AL	ALDOT	Safety Inspector	\$62,029	89
MS	MSDOT	RR Safety Spec II	\$66,701	88
ND	ND PUC	RR Inspector	\$74,670	100

^{*}Pay figures courtesy of the State Railroad Safety Manager's Association. Arizona has one of the highest overall state COLA and lowest wages of the equivalent agencies and positions shown.

When compared to our Federal counterparts, the variance between the salaries becomes more alarming. The ACC Railroad Inspectors are functionally identical to FRA Inspectors; FRA certified, FRA reporting system usage, and works together on incidents and events to determine the cause. FRA Inspectors are GS-12 in the federal system and have a 3-step ranking within their grade based on experience and training:

• Step 1: \$66,829

• Step 3: \$71,285

• Step 10: \$86,881

AGENCY NAME & AFIS CODE:

ARIZONA CORPORATION COMMISSION - CCA

COST CENTER/PROGRAM: SAFETY DIVISION

FY2023 FUNDING ISSUE JUSTIFICATION

GENERAL FUND APPROPRIATION INCREASE FUNDING FOR HAZARDOUS MATERIAL RAILROAD INSPECTOR

The FRA also adjusts for locality to compensate for local and regional cost of living issues. Locality pay for the Phoenix/Mesa area for 2021, per the US Office of Personnel Management, is as follows:

Step 1: \$80,275Step 3: \$85,628Step 10: \$104,361

An FRA inspector hired with no railroad experience starts at Step 1 and must undergo two (2) full years of "Railroad 101" training to prepare them for working alone in the Railroad environment and progress to a Discipline setting. An FRA Inspector hired with previous railroad experience starts at Step 3. Progression through each step is automatic every year with performance reviews, and so by year 7, an FRA inspector in Arizona is making \$104,361 at Step 10.

Proposed Solution to Salary Inequity

The ACC proposes a 9 - 11% increase to base salary wages across all experience levels. The impact of these increases is approximately \$80,900 (Payroll+ERE). The following is a breakdown of each position and the proposed changes:

Entry-level, Journeyman, Railroad Safety Inspector – \$58,500/yr. \$64,900

Qualified Inspectors, Senior Inspector – \$63,500/yr. \$70,485

GX Inspector/Database Manager - \$65,665/yr. \$72,250

Assistant Supervisor - \$69,826/yr. \$76,800

Supervisor – \$74,999/yr. \$86,250

For Railroad Safety Inspectors, such an increase would go a long way to reward the section for the excellent performance they turned in throughout the last several years and faithfully serving through the pandemic. Even though this increase would not be equal to our local FRA counterparts, this amount would set the stage for continuous improvements in individual performances. In addition, it would promote ongoing improvements in the program while maintaining a conservative balance between the interests of the Agency and the financial burden imposed on taxpayers through the General Fund.

Performance Measures to Quantify the Success of the Solution

- An effective response to citizen concerns
- Miles of railroad track inspected

- Industry Tracks inspected (new metric)
- Operating practices inspected
- Hazmat rail tank cars inspected

AGENCY NAME & AFIS CODE: ARIZONA CORPORATION COMMISSION - CCA SAFETY DIVISION

FY2023 FUNDING ISSUE JUSTIFICATION

GENERAL FUND APPROPRIATION INCREASE FUNDING FOR HAZARDOUS MATERIAL RAILROAD INSPECTOR

- Prevention of incidents
- The safety record of railroad operations

• Federal Railroad Administration audit results

Impact of Not Funding This Year

The staff hour resources available to work toward incident prevention and other positive Public Safety Impacts will continue to decline without a full-time Hazardous Materials Inspector. With the significant gap in salary wages between the ACC and the FRA, essential senior inspectors will leave state government, and the work will continue with understaffed inspections. This will lead to increased accidents and incidents involving track infrastructure caused derailments and incidents, and Hazardous Materials incidents that affect the safety and health of Arizona citizens.

Statutory Reference -

ARS Title 40, Arizona Corporation Commission Rules and Regulations, and the Code of Federal Regulations (CFR Title 49).

Cost Summary - GF \$196.0 thousand

Total request: \$196,000

COST CENTER/PROGRAM: AGENCY-WIDE

FY2023 FUNDING ISSUE JUSTIFICATION

UTILITY REGULATORY REVOLVING FUND APPROPRIATION INCREASE

Problem Statement

The Arizona Corporation Commission is asking for an increase to the Utility Regulatory Revolving Fund, Operations Appropriation. This will fund critical salary increases to aid in retention and recruitment and provide funding to add full-time positions to divisions struggling with workload volumes.

Total request: \$3,100,000 - Utility Regulatory Revolving Fund

The Arizona Corporation Commission (ACC) is challenged by an expanding workload of utility rate cases. Like most State agencies, it is challenging to keep salaries within current market ranges and competitive to retain staff and institutional knowledge. As the cost of living continues to rise, employees search for positions outside of the ACC that pay more money. As staff leave, they take with them institutional knowledge. On average, it takes 4-6 months to fully replace a specialized position, from finding and filling the vacancy to enrolling staff into training to get up to speed with the rest of their team. In the meantime, other staff within the organization are covering the caseload left off from the vacant position and become stressed out and overworked. The ACC then risks losing the overworked staff, and the cycle continues.

The ACC has a handful of vacant positions that we have not been able to fund due to the statewide hiring freezes and budget cuts during the 2008 recession. With 14% of staff eligible to retire today and 33% of our workforce eligible for retirement within the next five (5) years, the ACC needs to enact our succession plan and bring in new staff to start training to take over these crucial roles. In addition to the high percentage of eligible retirees, the ACC has several significant rate cases filed in the upcoming year. It will be vital that the ACC reach full staffing to process these cases and potentially transition them to team members as employees retire to minimize gaps and delays in due process.

Over the past several months, the agency has seen an increase in the number of staff choosing to leave for reasons such as relocation out of state, staying home with children, seeking a new career path, and some choosing to retire early. The Covid pandemic has had an impact on employment as the statewide vacancy rates are at 16.6%. Recruitment has been difficult, despite our efforts at posting available jobs beyond the state job website, and in many cases, few individuals with proper qualifications have even applied. Enhanced federal unemployment benefits could possibly explain this, but it is unclear.

Additionally, the agency has moved to a modified zero-based budgetary process over the past two fiscal years. Starting from zero every year, we work with each division to identify and justify their specific needs, including employee incentives such as bonuses, raises, and promotions, outlining division needs for remote work, equipment purchases, and building improvements. As budget priorities change year-over-year, funding is shifted between divisions to ensure those priorities are met, as many divisions can be sourced from multiple funds. The ACC can maximize every dollar

COST CENTER/PROGRAM: AGENCY-WIDE

FY2023 FUNDING ISSUE JUSTIFICATION

UTILITY REGULATORY REVOLVING FUND APPROPRIATION INCREASE

received under our current appropriation levels by completing a modified zero-base annually. Following the legislative session, the agency's budget is finalized and distributed to all divisions.

There has not been an across-the-board funding increase for employee salaries since 2013, and since then, employee bonuses and raises have been funded within current budget constraints. Over the past three (3) years, the ACC has awarded one-time bonuses to approximately 95% of staff through our MAP performance review process. The ROSE Committee was created eight (8) years ago to help boost employee morale. Funding for this Committee comes from donations, recycling, and snack sales. We do not utilize state funding for this program.

Despite all of that, the ACC faces challenges that cannot be overcome without additional funding. We have an aging workforce, a significant percentage of which are eligible for retirement or will be very soon. Our salary constraints make it challenging to attract and retain talent. The workload of the ACC continues to grow. Without adequate staffing levels and the ability to attract qualified talent, we will always be playing catch-up. While we have done as best as possible with our current appropriation level, we cannot stretch that money any further. Without additional funding, we will continue to struggle as an agency with attraction and retention, all of which impact workload efficiency.

Proposed Solution

The ACC is requesting an increase in the Operations Appropriation of the Utility Regulatory Revolving Fund (URRF). URRF is a statutorily created fund, under ARS 40-401(c), that assesses 0.25% of annual gross operating revenues to all regulated utilities with intrastate revenues of \$500,000 and above. This assessment can generate approximately \$19.7 million each year. However, with our current appropriations, we only have the authority to collect \$16.3 million; \$1.39 million for Residential Utility Consumer Office (RUCO), and \$14.9 million for the ACC. We seek to increase the ACC's operations appropriation by \$3.1 million in FY2023 for a fund total of \$18 million.

The operations appropriation has not been increased since 2006, and even with the proposed \$3.1 million increase, it would still be below the maximum allowable assessment of 0.25% currently in statute.

URRF monies are usable by six (6) of the eight (8) ACC divisions. An increase in this funding source would have a significant positive impact on the agency. The additional appropriation would allow for critical salary increases to aid retention and recruitment and provide funding to add full-time positions to divisions struggling with workload volumes. The workload here at the ACC can be onerous. This funding would help the agency's strategy run more effectively and efficiently, for example, process utility and other matters in a timelier fashion. Ultimately, this plan benefits all parties involved in ACC business. The ACC has several significant rate cases in various process stages, including Arizona Public Service Company, Tucson Electric Power Company, UNS

COST CENTER/PROGRAM: AGENCY-WIDE

FY2023 FUNDING ISSUE JUSTIFICATION

UTILITY REGULATORY REVOLVING FUND APPROPRIATION INCREASE

Electric, AEPCO, Southwest Gas, EPCOR Water, EPCOR San Tan Valley (formerly Johnson Utilities), Global Water, Arizona Water, Cactus States, and Liberty Water. It is of critical importance that we can achieve total staffing levels to process these cases.

The funding request has been placed in the Administration Division's budget to continue cross-division collaboration and keep with our modified zero-based budgetary process. The ACC issued a Classification and Compensation Study Request for Quotation (RFQ) on August 11, 2021, with the assistance of the State Procurement Office (SPO), with a targeted total project completion date of February 1, 2022. With the help of the ACC's Human Resource Manager and Deputy Director, positions within each division identified as critical and challenging to recruit will be heavily reviewed and assessed by this vendor.

The ACC already conducted a market review on some positions to determine how much of an increase to expect. For example, Investigators within our Securities Division are charted below.

Entity	Start Salary Range
Corporation Commission	\$47,000 - \$50,000
Attorney General	\$70,000
Maricopa County	\$55,224 - \$83,408
Department of Gaming	\$65,000

As one can see in this example, attracting quality candidates with the gap in the competitive market is challenging. Our Investigators are highly trained in white-collar investigations, particularly financial crimes, and are highly desired and recruited by outside entities with the promise of more money.

This funding request will have no impact on the State's General Fund, or any other state fund, as this money is not usable unless the ACC receives the authority to collect it. An increase in appropriation gives that authority.

Performance Measures to Quantify Success of Solution

- Timely, but thorough, responses to Commission inquiries and investigations,
- Workshop scheduling and coordination of the development of rules, policies, and guidelines,
- Meeting assignment processing timelines for numerous categories of approval requests, which will include:
 - o Rate case filings
 - Financing applications
 - Purchased power adjustor filings
 - Other rate adjustor approval requests
 - o Energy-efficiency cost-recovery filings
 - o Resource planning

- Net metering and avoided cost recovery filings
- o Telecom tariff filings
- o CC&N approval requests
- o Compliance checks
- o Review of annual reports

COST CENTER/PROGRAM: AGENCY-WIDE

FY2023 FUNDING ISSUE JUSTIFICATION

UTILITY REGULATORY REVOLVING FUND APPROPRIATION INCREASE

Impact of Not Funding This Year

It is paramount that the elected Commissioners have a robust and comprehensive evidential base to evaluate when making decisions to ensure that the public interest is protected and promoted. The staff's role in developing such a record is unquestionably critical and the key to guaranteeing the success of this process. Addressing public health and safety and assuring the availability of reliable and reasonably priced utility services can be delivered when the ACC is positioned with adequate staffing levels to respond in a timely and professional manner when both the predictable events and the unpredictable incidents emerge.

If left unfunded for the 3rd year in a row, the ACC's processing times will continue to diminish, and rate cases will continue to be extended out for years due to staffing issues. For our regulated utility companies, ratepayers will see an increase in their utility bills due to extended legal costs for rate cases that the ACC has significantly delayed. The ACC faces challenges that cannot be overcome without additional funding. We have an aging workforce, and our salary constraints make it challenging to attract and retain talent. Without additional funding, we will continue to struggle as an agency with attraction and retention, all of which impact workload efficiency.

Statutory Reference

ARS Title 40 Article 401 Section C

Cost Summary

Utilities Regulatory Revolving Fund, Operations Appropriation - \$3,100.0 thousand

Agency:	Corporation Commission				
Fund: AA1000	General Fund				
AFIS Code	Category of Receipt and Description		FY 2021	FY 2022	FY 2023
4314	FILING FEES	_	9,704.4	8,000.0	8,000.0
4339	OTHER FEES AND CHARGES FOR SERVICES		1,516.6	1,500.0	1,500.0
4372	PUBLICATIONS AND REPRODUCTIONS		21.8	24.5	24.5
4519	OTHER FINES OR FORFEITURES OR PENALTIES		1,176.7	850.0	850.0
4647	CREDIT CARD PROCESSING FEES PAID		(269.8)	(260.0)	(260.0)
4699	MISCELLANEOUS RECEIPTS		(3.1)	(5.0)	(5.0)
4872	CREDIT CARD REVENUE CLEARING		(5.8)	0.0	0.0
		Fund Total:	12,140.8	10,109.5	10,109.5

The Corporation Commission earns General Fund revenue primarily through its Corporations and Securities divisions that include filing fees, licensing, publications, and other charges. Using historical data, the Corporation Commission expects corporate filing fees (4314) and securities regulation fees (4339) to remain stable. The Commission saw a slight dip in revenues due to the COVID-19 business shutdown in 2020. Since then, the fund has fully recovered in addition to collecting the missing revenue from 2020 in 2021. We anticipate that the fund will return back to normal revenue levels in 2022.

Object Class	Object Code Description	2020	2021	2022 ESTIMATE	2023 ESTIMATE
4300	4314 - FILING FEES	(\$7,218,710)	(\$9,704,465)	(\$8,000,000)	(\$8,000,000)
	4339 - OTHER FEES AND CHARGES FOR SERVICES	(\$1,256,101)	(\$1,516,569)	(\$1,500,000)	(\$1,500,000)
	4372 - PUBLICATIONS AND REPRODUCTIONS	(\$24,001)	(\$21,847)	(\$24,500)	(\$24,500)
	Total 4300 - SALES-CHARGES FOR SERVICES-GOODS-CAPITAL:	(\$8,498,812)	(\$11,242,881)	(\$9,524,500)	(\$9,524,500)
4500	4512 - RESTITUTION		(\$57)	\$0	\$0
	4519 - OTHER FINES OR FORFEITURES OR PENALTIES	(\$613,426)	(\$1,176,653)	(\$850,000)	(\$850,000)
4600	Total 4500 - FINES FORFEITURES AND PENALTIES:	(\$613,426)	(\$1,176,710)	(\$850,000)	(\$850,000)
	4647 - CREDIT CARD PROCESSING FEES PAID	\$178,386	\$269,837	\$260,000	\$260,000
	4699 - MISCELLANEOUS RECEIPTS	\$12,349	\$3,100	\$5,000	\$5,000
4800	Total 4600 - OTHER REVENUE:	\$190,735	\$272,937	\$265,000	\$265,000
	4872 - CREDIT CARD REVENUE CLEARING	\$1,678	\$5,840	\$0	\$0
4900	Total 4800 - NON-REVENUE CASH RECEIPTS:	\$1,678	\$5,840	\$0	\$0
	Total Revenue:	(\$8,919,825)	(\$12,140,814)	(\$10,109,500)	(\$10,109,500)

Agency:	Corporation Commission			
Fund: CC200	0 Federal Grants Fund			
AFIS Code	Category of Receipt and Description	FY 2021	FY 2022	FY 2023
4211	FEDERAL GRANTS	1,578.0	1,500.0	1,500.0
	Fo	und Total: 1,578.0	1,500.0	1,500.0

The Commission, through its Safety Division, receives federal reimbursement of its prior-year program expenditures. The Pipeline Safety Program receives its money from the USDOT-Pipeline Safety Office. The amount of the annual reimbursement awarded to each state participant fluctuates upon the amount made available at the federal level, and the program rating compiled by the USDOT-Pipeline Safety Office. The Commission's Pipeline Safety Program is recognized annually for its consistently high ratings by the federal program. The Railroad Safety Program is reimbursed for travel and training expenses related to certifications as well as aid to out of state entities during disaster recovery.

The Securities Division was provided funds from the Coronavirus Aid, Relief, and Economic Security Act (CARES Act) in fiscal year 2020 for their efforts during the COVID-19 crisis, specifically the law enforcement officers on staff.

The Commission is actively searching for additional grants to not only assist programs within the agency, but for community outreach and education.

Object Class	Object Code Description	2020	2021	2022 ESTIMATE	2023 ESTIMATE
4200	4211 - FEDERAL GRANTS - OPERATING	\$ (1,022,582)	\$ (1,577,980)	\$ (1,500,000)	\$ (1,500,000)
	Total 4200 - INTERGOVERNMENTAL REVENUE:	\$ (1,022,582)	\$ (1,577,980)	\$ (1,500,000)	\$ (1,500,000)
4600	4616 - PRIVATE GRANTS	\$ (12,741)	\$ -	\$	\$ -
	4699 - MISCELLANEOUS RECEIPTS	\$ (8,042)	\$ -	\$ -	\$ -
	Total 4600 - OTHER REVENUE:	\$ (20,783)	\$ -	\$ -	\$ -
	Total Revenue:	\$ (1,043,365)	\$ (1,577,980)	\$ (1,500,000)	\$ (1,500,000)

Agency:	Corporation Commission				
Fund: CC20	76 Utility Siting Fund				
AFIS Code	Category of Receipt and Description		FY 2021	FY 2022	FY 2023
4339	OTHER FEES AND CHARGES FOR SERVICES	_	19.9	16.0	16.0
		Fund Total:	19.9	16.0	16.0

Agency:	Corporation Commission				
Fund: CC21	72 Utility Regulation Revolving				
AFIS Code	Category of Receipt and Description		FY 2021	FY 2022	FY 2023
4373	SURPLUS PROPERTY	- -	0.1	0.0	0.0
4633	INTRASTATE UTILITY REVENUE ASSESSMENT		13,013.9	15,000.0	15,000.0
		Fund Total:	13,014.0	15,000.0	15,000.0

ARS. 40-401.01 defines the methodology that is used to determine the allowable amount that can be assessed from public utility companies in Arizona. The Commission can assess .25% of intrastate revenues for utilities with an annual gross in excess of \$500,000. Operational and non-lapsing appropriations as well as current cash balance are taken into account when calculating the assessment amount in June. To date, the Commission has yet to collect the full .25% assessment rate.

Object Class	Object Code Description	2020	2021	2022 ESTIMATE	2023 ESTIMATE
4300	4373 - SURPLUS PROPERTY	\$0	(\$134)	\$0	\$0
	Total 4800 - NON-REVENUE CASH RECEIPTS:	\$0	(\$134)	\$0	\$0
4600	4633 - INTRASTATE UTILITY REVENUE ASSESSMENT	(\$13,235,784)	(\$13,013,885)	(\$15,000,000)	(\$15,000,000)
	Total 4600 - OTHER REVENUE:	(\$13,235,784)	(\$13,013,885)	(\$15,000,000)	(\$15,000,000)
	Total Revenue:	(\$13,235,784)	(\$13,014,019)	(\$15,000,000)	(\$15,000,000)

Since the assessment is sent out mid-June to the utilities, revenues post between the months of June and September, strattling fiscal years. This explains why revenues seem high in one year and lower in another.

Agency:	Corporation Commission				
Fund: CC2	75 Residential Utility Consumer Office Revolving				
AFIS Code	Category of Receipt and Description		FY 2021	FY 2022	FY 2023
4633	INTRASTATE UTILITY REVENUE ASSESSMENT	-	61.7	1,300.0	1,300.0
		Fund Total:	61.7	1,300.0	1,300.0

ARS. 40-401.01 defines the methodology that is used to determine the allowable amount that can be assessed from public utility companies in Arizona. The Commission can assess .25% of intrastate revenues for utilities with an annual gross in excess of \$500,000. Operational and non-lapsing appropriations as well as current cash balance are taken into account when calculating the assessment amount in June. To date, the Commission has yet to reach the full .25% assessment rate.

As money is received from the annual assessment, it is split out between the Utility Reg. Revolving Fund (CC2172) and the Residential Utility Consumer Office (RUCO) Fund (CC2175). The money in this fund (CC2175) is then transferred to RUCO for their operations.

Object Class	Object Code Description	2020	2021	2022 ESTIMATE	2023 ESTIMATE
4600	4633 - INTRASTATE UTILITY REVENUE ASSESSMENT	\$7,787	(\$61,713)	(\$1,300,000)	(\$1,300,000)
	Total 4600 - OTHER REVENUE:	\$7,787	(\$61,713)	(\$1,300,000)	(\$1,300,000)
	Total Revenue:	\$7,787	(\$61,713)	(\$1,300,000)	(\$1,300,000)

Since the assessment is sent out mid-June to the utilities, revenues post between the months of June and September, strattling fiscal years. This explains why revenues seem high in one year and low in another.

Agency:	Corporation Commission				
Fund: CC22	64 Securities Regulatory & Enforcement				
AFIS Code	Category of Receipt and Description		FY 2021	FY 2022	FY 2023
4339	OTHER FEES AND CHARGES FOR SERVICES	-	27,200.4	26,500.0	26,500.0
4373	SURPLUS PROPERTY		0.2	0.0	0.0
		Fund Total:	27,200.6	26,500.0	26,500.0

A.R.S. 44-2039 establishes this fund for education and regulatory, investigative and enforcement operations in the Securities Division and a part of general administrative and hearing expenses of the commission. The types of fees collected are under section 44-1861, subsections A, D and P, and section 44-3324. Notice filing fees deposited February 1st and June 30th are transferred to the General Fund. The Commission saw a slight dip in revenues due to the COVID-19 business shutdown in 2020. Since then, the fund has fully recovered in addition to collecting the missing revenue from 2020 in 2021. We anticipate that the fund will return back to normal revenue levels in 2022.

Object Class	Object Code Description	2020	2021	2022 ESTIMATE	2023 ESTIMATE
4300	4339 - OTHER FEES AND CHARGES FOR SERVICES	(\$26,210,845)	(\$27,200,466)	(\$26,500,000)	(\$26,500,000)
	4373 - SURPLUS PROPERTY	\$0	(\$176)	\$0	\$0
	Total 4300 - SALES-CHARGES FOR SERVICES-GOODS-CAPITAL:	(\$26,210,845)	(\$27,200,642)	(\$26,500,000)	(\$26,500,000)
4600	4699 - MISCELLANEOUS RECEIPTS	(\$53)	\$0	\$0	\$0
	Total 4600 - OTHER REVENUE:	(\$53)	\$0	\$0	\$0
4900	4901 - OPERATING TRANSFERS IN	\$161	\$0	\$0	\$0
	Total 4900 - TRANSFERS-IN:	\$161	\$0	\$0	\$0
	Total Revenue:	(\$26,210,737)	(\$27,200,642)	(\$26,500,000)	(\$26,500,000)

Agency:	Corporation Commission				
Fund: CC23	21 Utility Surety Fund				
AFIS Code	Category of Receipt and Description		FY 2021	FY 2022	FY 2023
4519	OTHER FINES OR FORFEITURES OR PENALTIES	_	0.0	0.0	0.0
		Fund Total:	0.0	0.0	0.0

Agency:	Corporation Commission				
Fund: CC233	3 Public Access Fund				
AFIS Code	Category of Receipt and Description	_	FY 2021	FY 2022	FY 2023
4314	FILING FEES	_	2,989.3	2,500.0	2,500.0
4339	OTHER FEES AND CHARGES FOR SERVICES		7,601.8	6,000.0	6,000.0
4372	PUBLICATIONS AND REPRODUCTIONS		112.6	50.0	50.0
4647	CREDIT CARD PROCESSING FEES PAID		(174.0)	(150.0)	(150.0)
		Fund Total:	10,529.7	8,400.0	8,400.0

As per A.R.S. 10-122.01, the Corporations Division collects a portion of revenues for corporate filing activities, including articles of incorporation, the authority to transact business in Arizona, and others, for deposit into the Public Access Fund. The Commission saw a slight dip in revenues due to the COVID-19 business shutdown in 2020. Since then, the fund has fully recovered in addition to collecting the missing revenue from 2020 in 2021. We anticipate that the fund will return back to normal revenue levels in 2022.

Object Class	Object Code Description	2020	2021	2022 ESTIMATE	2023 ESTIMATE
4300	4314 - FILING FEES	\$ (2,285,881)	\$ (2,989,300)	\$ (2,500,000)	\$ (2,500,000)
	4339 - OTHER FEES AND CHARGES FOR SERVICES	\$ (4,959,765)	\$ (7,601,831)	\$ (6,000,000)	\$ (6,000,000)
	4372 - PUBLICATIONS AND REPRODUCTIONS	\$ (78,564)	\$ (112,575)	\$ (50,000)	\$ (50,000)
	4373 - SURPLUS PROPERTY	\$ -	\$ (31)	\$ -	\$ -
	Total 4300 - SALES-CHARGES FOR SERVICES-GOODS-CAPITAL:	\$ (7,324,210)	\$ (10,703,737)	\$ (8,550,000)	\$ (8,550,000)
4600	4647 - CREDIT CARD PROCESSING FEES PAID	\$ 121,898	\$ 174,012	\$ 150,000	\$ 150,000
	Total 4600 - OTHER REVENUE:	\$ 121,898	\$ 174,012	\$ 150,000	\$ 150,000
	Total Revenue:	\$ (7,202,312)	\$ (10,529,725)	\$ (8,400,000)	\$ (8,400,000)

Agency:	Corporation Commission			
Fund: CC23	34 Moneys on Demand			
AFIS Code	Category of Receipt and Description	FY 2021	FY 2022	FY 2023
4339	OTHER FEES AND CHARGES FOR SERVICES	(384.1)	0.0	0.0
	Fund	Total: (384.1)	0.0	0.0

Agency:	Corporation Commission			
Fund: CC240	4 Securities Investment Management Fund			
AFIS Code	Category of Receipt and Description	FY 2021	FY 2022	FY 2023
4339	OTHER FEES AND CHARGES FOR SERVICES	3,286.7	3,200.0	3,200.0
	Fu	nd Total: 3,286.7	3,200.0	3,200.0

As per A.R.S. 44-3298, the Investment Management Regulatory and Enforcement Fund is for education and regulatory, investigative and enforcement operations in the Securities Division. The fees that are collected by the Securities Division are deposited as followed: 80% to the Securities Regulatory and Enforcement Fund; 10% to the Office of Economic Opportunity Operations Fund; 10% to the Investment Management Regulatory and Enforcement Fund. If the cash balance in the fund exceeds \$100,000 on December 31st of any calendar year, the amount in excess reverts to the General Fund.

The Commission saw a slight dip in revenues due to the COVID-19 business shutdown in 2020. Since then, the fund has fully recovered in addition to collecting the missing revenue from 2020 in 2021. We anticipate that the fund will return back to normal revenue levels in 2022.

Object Class	Object Code Description	2020	2021	2022 ESTIMATE	2023 ESTIMATE
4300	4339 - OTHER FEES AND CHARGES FOR SERVICES	\$ (3,159,296)	\$ (3,286,676)	\$ (3,200,000)	\$ (3,200,000)
	Total 4300 - SALES-CHARGES FOR SERVICES-GOODS-CAPITAL:	\$ (3,159,296)	\$ (3,286,676)	\$ (3,200,000)	\$ (3,200,000)
	Total Revenue:	\$ (3,159,296)	\$ (3,286,676)	\$ (3,200,000)	\$ (3,200,000)

Agency:	Corporation Commission			
Fund: CC250	0 IGA and ISA Fund			
AFIS Code	Category of Receipt and Description	FY 2021	FY 2022	FY 2023
4699	MISCELLANEOUS RECEIPTS	0.5	0.5	0.5
	Fund	d Total: 0.5	0.5	0.5

Agency:	Corporation Commission			
Fund: CC25	66 Automation Projects Fund			
AFIS Code	Category of Receipt and Description	FY 2021	FY 2022	FY 2023
4901	OPERATING TRANSFERS IN	0.0	0.0	0.0
	Fur	nd Total: 0.0	0.0	0.0

Fund Total:

0.0

0.0

0.0

Agency:	Corporation Commission			
Fund: (CC2975 Title VI - Coronavirus Relief Fund - NEW	1		
AFIS Co	de Category of Receipt and Description	FY 2021	FY 2022	FY 2023
4911	FEDERAL TRANSFERS IN	0.0	0.0	0.0

Agency:	Corporation Commission				
Fund: CC304	3 Arizona Arts Trust Fund				
AFIS Code	Category of Receipt and Description	_	FY 2021	FY 2022	FY 2023
4314	FILING FEES	_	1,365.2	1,200.0	1,200.0
4372	PUBLICATIONS AND REPRODUCTIONS		(0.1)	0.0	0.0
4821	PRIOR YEAR REIMBURSEMENT - REFUNDS		9.6	0.0	0.0
4901	OPERATING TRANSFERS IN		52.6	52.6	52.6
	1	- - - - - - - - - - - - - - - - - - -	1,427.3	1,252.6	1,252.6

As per ARS 10-122 Section E, one-third of the fees for the annual report of domestic and foreign corporations paid to the Commission shall be deposited in the Arizona Arts Trust Fund. The Commission transfers this money to the Arts Commission monthly. The Commission saw a slight dip in revenues due to the COVID-19 business shutdown in 2020. Since then, the fund has fully recovered in addition to collecting the missing revenue from 2020 in 2021. We anticipate that the fund will return back to normal revenue levels in 2022.

Object Class	Object Code Description	2020	2021	2022 ESTIMATE	2023 ESTIMATE
4300	4314 - FILING FEES	\$ (1,030,268)	\$ (1,365,170)	\$ (1,200,000)	\$ (1,200,000)
	4339 - OTHER FEES AND CHARGES FOR SERVICES	\$ 24,366	\$ -	\$ -	\$ -
	4372 - PUBLICATIONS AND REPRODUCTIONS	\$ -	\$ 75	\$ -	\$ -
	Total 4300 - SALES-CHARGES FOR SERVICES-GOODS-CAPITAL:	\$ (1,005,902)	\$ (1,365,095)	\$ (1,200,000)	\$ (1,200,000)
4800	4821 - PRIOR YEAR REIMBURSEMENT - REFUNDS	\$ -	\$ (9,615)	\$ -	\$ -
	Total 4600 - OTHER REVENUE:	\$ -	\$ (9,615)		\$ -
4900	4901 - OPERATING TRANSFERS IN	\$ (50,700)	\$ (52,600)	\$ (52,600)	\$ (52,600)
	Total 4900 - TRANSFERS-IN:	\$ (50,700)	\$ (52,600)	\$ (52,600)	\$ (52,600)
	Total Revenue:	\$ (1,056,602)	\$ (1,427,310)	\$ (1,252,600)	\$ (1,252,600)

Agency:	Corporation Commission				
Fund: CC31	80 Court Ordered Trust Fund				
AFIS Code	Category of Receipt and Description		FY 2021	FY 2022	FY 2023
4512	RESTITUTION	_	1,760.4	500.0	500.0
4631	TREASURERS INTEREST INCOME		5.4	17.5	17.5
		Fund Total:	1,765.8	517.5	517.5

Restitution funds are received from respondents following orders of restitution on securities law violations. Funds are invested with the State Treasurer in an interest-bearing account and distributed periodically to known investor claimants.

Object Class	Object Code Description	2020	2021	E	2022 STIMATE	Е	2023 STIMATE
4500	4512 - RESTITUTION	\$ (443,092)	\$ (1,760,385)	\$	(500,000)	\$	(500,000)
	4519 - OTHER FINES OR FORFEITURES OR PENALTIES	\$ (32,000)	\$ (35)	\$	-	\$	-
	Total 4500 - FINES FORFEITURES AND PENALTIES:	\$ (475,092)	\$ (1,760,420)	\$	(500,000)	\$	(500,000)
4600	4631 - TREASURERS INTEREST INCOME	\$ (22,927)	\$ (5,357)	\$	(17,500)	\$	(17,500)
	Total 4600 - OTHER REVENUE:	\$ (22,927)	\$ (5,357)	\$	(17,500)	\$	(17,500)
	Total Revenue:	\$ (498,019)	\$ (1,765,777)	\$	(517,500)	\$	(517,500)

Agency:	Corporation Commission				
Fund: CC388	8 Office of Economic Opportunity Operations Fund				
AFIS Code	Category of Receipt and Description		FY 2021	FY 2022	FY 2023
4339	OTHER FEES AND CHARGES FOR SERVICES	_	2,168.4	2,100.0	2,100.0
4647	CREDIT CARD PROCESSING FEES PAID		(1.1)	0.0	0.0
4872	CREDIT CARD REVENUE CLEARING	_	(1.5)	0.0	0.0
		Fund Total:	2,165.8	2,100.0	2,100.0

The Office of Economic Opportunity Operations (OEOO) Fund was established per ARS 41-5302. Ten percent of the fees collected in ARS 44-3324 via the Securities Division are deposited into the OEOO fund. Regular transfers from this fund to the Office of Economic Opportunity Operations division of the Govenor's Office are conducted with intent be used in the furtherance of the mission of the office and related economic development interests.

Object Class	Object Code Description	2020	2021	2022 ESTIMATE	2023 ESTIMATE
4300	4339 - OTHER FEES AND CHARGES FOR SERVICES	\$ (2,071,772)	\$ (2,168,396)	\$ (2,100,000)	\$ (2,100,000)
	4369 - OTHER INTER-AGENCY REVENUE	\$ -	\$ -	\$ -	\$ -
	Total 4300 - SALES-CHARGES FOR SERVICES-GOODS-CAPITAL:	\$ (2,071,772)	\$ (2,168,396)	\$ (2,100,000)	\$ (2,100,000)
4600	4647 - CREDIT CARD PROCESSING FEES PAID	\$ 526	\$ 1,113	\$ -	\$ -
	Total 4600 - OTHER REVENUE:	\$ 526	\$ 1,113	\$ -	\$ -
4800	4872 - CREDIT CARD REVENUE CLEARING	\$ (61)	\$ 1,450	\$ -	\$ -
	Total 4800 - NON-REVENUE CASH RECEIPTS:	\$ (61)	\$ 1,450	\$	\$ -
	Total Revenue:	\$ (2,071,307)	\$ (2,165,833)	\$ (2,100,000)	\$ (2,100,000)

Agency:	Corporation Commission				
Fund: CC90	000 Indirect Cost Recovery Fund				
AFIS Code	Category of Receipt and Description		FY 2021	FY 2022	FY 2023
4901	OPERATING TRANSFERS IN	_	0.0	0.0	0.0
		Fund Total:	0.0	0.0	0.0

Agency: Corporation Commission

Fund: CC2000 Federal Grants Fund

CC2000 Federal Grants Fund			
Cash Flow Summary	Actual FY 2021	Estimate FY 2022	Estimate FY 2023
Balance Forward from Prior Year	6,348.5	6,201.4	5,481.9
Revenue (From Revenue Schedule)	1,578.0	1,500.0	1,500.0
Total Available	7,926.5	7,701.4	6,981.9
Total Appropriated Disbursements	0.0	0.0	0.0
Total Non-Appropriated Disbursements	1,725.1	2,219.5	2,219.5
Balance Forward to Next Year	6,201.4	5,481.9	4,762.4
Appropriated Expenditure	•	•	,
Expenditure Categories	Actual FY 2021	Estimate FY 2022	Estimate FY 2023
Personal Services	0.0	0.0	0.0
Employee Related Expenses	0.0	0.0	0.0
Prof. And Outside Services	0.0	0.0	0.0
Travel - In State	0.0	0.0	0.0
Travel - Out of State	0.0	0.0	0.0
Food	0.0	0.0	0.0
Aid to Organizations and Individuals	0.0	0.0	0.0
Other Operating Expenses Equipment	0.0 0.0	0.0 0.0	0.0 0.0
Capital Outlay	0.0	0.0	0.0
Debt Service	0.0	0.0	0.0
Cost Allocation	0.0	0.0	0.0
Transfers	0.0	0.0	0.0
Expenditure Categories Total:	0.0	0.0	0.0
Non-Lapsing Authority from Prior Years	0.0	0.0	0.0
Administrative Adjustments	0.0	0.0	0.0
Capital Projects (Land, Buildings, Improvements)	0.0	0.0	0.0
Appropriated 27th Pay Roll	0.0	0.0	0.0
Legislative Fund Transfers	0.0	0.0	0.0
IT Project Transfers	0.0	0.0	0.0
Appropriated Expenditure Total:	0.0	0.0	0.0
Appropriated FTE:	0.0	0.0	0.0
Non-Appropriated Expenditure	A -4I	Fatimata	Fatimata
Expenditure Categories	Actual FY 2021	Estimate FY 2022	Estimate FY 2023
Personal Services	1,205.0	1,263.6	1,263.6
Employee Related Expenses	458.3	480.1	480.1
Prof. And Outside Services	1.8	2.7	2.7
Travel - In State Travel - Out of State	76.0 (17.6)	155.4 67.5	155.4 67.5
Food	0.0	0.0	0.0
Aid to Organizations and Individuals	0.0	0.0	0.0
Other Operating Expenses	(73.8)	193.4	193.4
Equipment	11.2	56.8	56.8
Capital Outlay	0.0	0.0	0.0
Debt Service	0.0	0.0	0.0
Cost Allocation	0.0	0.0	0.0
Transfers	64.2	0.0	0.0
Expenditure Categories Total:	1,725.1	2,219.5	2,219.5
Cap Transfer due to Fund Balance	0.0	0.0	0.0
Residual Equity Transfer	0.0	0.0	0.0
Prior Commitments or Obligated Expenditures	0.0	0.0	0.0
Non Appropriated 27th Pay Roll	0.0	0.0	0.0
Non-Appropriated Expenditure Total: Non-Apppropriated FTE:	1,725.1	2,219.5 19.0	2,219.5
ποιτ-Αμμριομπαίου ΓΙΕ.	18.0	19.0	19.0

Agency: Corporation Commission

Fund Description

OSPB:

Revenues come from the U.S. Department of Transportation. Funds are used to reimburse up to 50% of costs associated with the inspection of interstate pipelines transporting gas and hazardous liquids, and to conduct a pipeline safety program.

Agency: Corporation Commission

Fund: CC2076 Utility Siting Fund

CC2076 Utility Siting Fund			
Cash Flow Summary	Actual FY 2021	Estimate FY 2022	Estimate FY 2023
Balance Forward from Prior Year	0.9	1.6	17.6
Revenue (From Revenue Schedule)	19.9	16.0	16.0
Total Available	20.8	17.6	33.6
Total Appropriated Disbursements	0.0	0.0	0.0
Total Non-Appropriated Disbursements	19.2	0.0	0.0
Balance Forward to Next Year	1.6	17.6	33.6
Appropriated Expenditure	1.0	17.0	33.0
	Actual	Estimate	Estimate
Expenditure Categories	FY 2021	FY 2022	FY 2023
Personal Services	0.0	0.0	0.0
Employee Related Expenses	0.0	0.0	0.0
Prof. And Outside Services	0.0	0.0	0.0
Travel - In State Travel - Out of State	0.0 0.0	0.0	0.0
Food	0.0	0.0 0.0	0.0 0.0
Aid to Organizations and Individuals	0.0	0.0	0.0
Other Operating Expenses	0.0	0.0	0.0
Equipment	0.0	0.0	0.0
Capital Outlay	0.0	0.0	0.0
Debt Service	0.0	0.0	0.0
Cost Allocation	0.0	0.0	0.0
Transfers	0.0	0.0	0.0
Expenditure Categories Total:	0.0	0.0	0.0
Non-Lapsing Authority from Prior Years	0.0	0.0	0.0
Administrative Adjustments	0.0	0.0	0.0
Capital Projects (Land, Buildings, Improvements)	0.0	0.0	0.0
Appropriated 27th Pay Roll	0.0	0.0	0.0
Legislative Fund Transfers	0.0	0.0	0.0
IT Project Transfers	0.0	0.0	0.0
Appropriated Expenditure Total:	0.0	0.0	0.0
Apppropriated FTE:	0.0	0.0	0.0
Non-Appropriated Expenditure			
Expenditure Categories	Actual FY 2021	Estimate FY 2022	Estimate FY 2023
Personal Services	12.9	0.0	0.0
Employee Related Expenses	1.2	0.0	0.0
Prof. And Outside Services	0.0	0.0	0.0
Travel - In State	3.9	0.0	0.0
Travel - Out of State	0.0 0.0	0.0 0.0	0.0
Food Aid to Organizations and Individuals	0.0	0.0	0.0 0.0
Other Operating Expenses	1.2	0.0	0.0
Equipment	0.0	0.0	0.0
Capital Outlay	0.0	0.0	0.0
Debt Service	0.0	0.0	0.0
Cost Allocation	0.0	0.0	0.0
Transfers	0.0	0.0	0.0
Expenditure Categories Total:	19.2	0.0	0.0
Cap Transfer due to Fund Balance	0.0	0.0	0.0
Residual Equity Transfer	0.0	0.0	0.0
Prior Commitments or Obligated Expenditures	0.0	0.0	0.0
Non Appropriated 27th Pay Roll	0.0	0.0	0.0
Non-Appropriated Expenditure Total:	19.2	0.0	0.0
Non-Apppropriated FTE:	0.0	0.0	0.0

Agency: Corporation Commission

Fund Description

OSPB:

Funds come from fees paid for applications to the Line Siting Committee for proposed and expanded power plants and transmission lines. Funds are used for costs incurred by the Line Siting Committee in connection with the activities of the Committee.

Agency: Corporation Commission

Fund: CC2172 Utility Regulation Revolving

CC2172 Utility Regulation Revolving			
Cash Flow Summary	Actual FY 2021	Estimate FY 2022	Estimate FY 2023
Balance Forward from Prior Year	16,109.5	15,155.8	14,473.0
Revenue (From Revenue Schedule)	13,014.0	15,000.0	15,000.0
Total Available	29,123.5	30,155.8	29,473.0
Total Appropriated Disbursements	13,967.7	15,682.8	17,719.1
Total Non-Appropriated Disbursements	0.0	0.0	0.0
Balance Forward to Next Year	15,155.8	14,473.0	11,753.9
Appropriated Expenditure	10,100.0	- 1, 0.0	11// 00.5
Expanditure Categories	Actual	Estimate	Estimate
Expenditure Categories	FY 2021	FY 2022	FY 2023
Personal Services	8,347.8	9,064.8	11,239.8
Employee Related Expenses	3,152.0	3,496.4	4,366.4
Prof. And Outside Services Travel - In State	811.3 124.9	517.2 198.0	517.2 198.0
Travel - Out of State	2.9	99.5	99.5
Food	0.0	0.0	0.0
Aid to Organizations and Individuals	0.0	0.0	0.0
Other Operating Expenses	1,303.3	1,228.2	1,273.2
Equipment	52.9	15.0	25.0
Capital Outlay	0.0	0.0	0.0
Debt Service	0.0	0.0	0.0
Cost Allocation	0.0	0.0	0.0
Transfers	53.7	0.0	0.0
Expenditure Categories Total:	13,848.8	14,619.1	17,719.1
Non-Lapsing Authority from Prior Years	0.0	0.0	0.0
Administrative Adjustments	118.9	1,063.7	0.0
Capital Projects (Land, Buildings,Improvements)	0.0	0.0	0.0
Appropriated 27th Pay Roll	0.0	0.0	0.0
Legislative Fund Transfers	0.0	0.0	0.0
IT Project Transfers	0.0	0.0	0.0
Appropriated Expenditure Total:	13,967.7	15,682.8	17,719.1
Apppropriated FTE:	112.1	130.6	130.6
Non-Appropriated Expenditure			
Expenditure Categories	Actual FY 2021	Estimate FY 2022	Estimate FY 2023
Personal Services	0.0	0.0	0.0
Employee Related Expenses	0.0	0.0	0.0
Prof. And Outside Services	0.0	0.0	0.0
Travel - In State	0.0	0.0	0.0
Travel - Out of State	0.0	0.0	0.0
Food	0.0	0.0	0.0
Aid to Organizations and Individuals	0.0	0.0	0.0
Other Operating Expenses	0.0	0.0	0.0
Equipment Capital Outlay	0.0 0.0	0.0 0.0	0.0 0.0
Debt Service	0.0	0.0	0.0
Cost Allocation	0.0	0.0	0.0
Transfers	0.0	0.0	0.0
Expenditure Categories Total:	0.0	0.0	0.0
Cap Transfer due to Fund Balance	0.0	0.0	0.0
Residual Equity Transfer	0.0	0.0	0.0
Prior Commitments or Obligated Expenditures	0.0	0.0	0.0
Non Appropriated 27th Pay Roll	0.0	0.0	0.0
Non-Appropriated Expenditure Total:	0.0	0.0	0.0
Non-Appropriated Experiation Fotal.	0.0	0.0	0.0
	0.0	0.0	0.0

Agency: Corporation Commission

Fund Description

OSPB:

Revenues consist of annual assessments against public utilities regulated by the Commission. Funds are used to conduct research and analysis to the elected commissioners on all matters relating to the regulation of public service corporations.

Agency: Corporation Commission

Fund: CC2175 Residential Utility Consumer Office Revolving

CC2175 Residential Utility Consumer Office Revolving			
Cash Flow Summary	Actual FY 2021	Estimate FY 2022	Estimate FY 2023
Balance Forward from Prior Year	957.2	1,018.9	2,318.9
Revenue (From Revenue Schedule)	61.7	1,300.0	1,300.0
Total Available	1,018.9	2,318.9	3,618.9
Total Appropriated Disbursements	0.0	0.0	0.0
Total Non-Appropriated Disbursements	0.0	0.0	0.0
Balance Forward to Next Year	1,018.9	2,318.9	3,618.9
Appropriated Expenditure	·	,	,
Expenditure Categories	Actual FY 2021	Estimate FY 2022	Estimate FY 2023
Personal Services	0.0	0.0	0.0
Employee Related Expenses	0.0	0.0	0.0
Prof. And Outside Services	0.0	0.0	0.0
Travel - In State	0.0	0.0	0.0
Travel - Out of State Food	0.0 0.0	0.0 0.0	0.0 0.0
Aid to Organizations and Individuals	0.0	0.0	0.0
Other Operating Expenses	0.0	0.0	0.0
Equipment	0.0	0.0	0.0
Capital Outlay	0.0	0.0	0.0
Debt Service	0.0	0.0	0.0
Cost Allocation	0.0	0.0	0.0
Transfers	0.0	0.0	0.0
Expenditure Categories Total:	0.0	0.0	0.0
Non-Lapsing Authority from Prior Years	0.0	0.0	0.0
Administrative Adjustments	0.0	0.0	0.0
Capital Projects (Land, Buildings,Improvements)	0.0	0.0	0.0
Appropriated 27th Pay Roll Legislative Fund Transfers	0.0 0.0	0.0 0.0	0.0 0.0
IT Project Transfers	0.0	0.0	0.0
Appropriated Expenditure Total:	0.0	0.0	0.0
Apppropriated FTE:	0.0	0.0	0.0
Non-Appropriated Expenditure			
Expenditure Categories	Actual FY 2021	Estimate FY 2022	Estimate FY 2023
Personal Services	0.0	0.0	0.0
Employee Related Expenses	0.0	0.0	0.0
Prof. And Outside Services	0.0	0.0	0.0
Travel - In State	0.0	0.0	0.0
Travel - Out of State	0.0	0.0	0.0
Food	0.0	0.0	0.0
Aid to Organizations and Individuals	0.0	0.0	0.0
Other Operating Expenses Equipment	0.0	0.0	0.0
Capital Outlay	0.0 0.0	0.0 0.0	0.0 0.0
Debt Service	0.0	0.0	0.0
Cost Allocation	0.0	0.0	0.0
Transfers	0.0	0.0	0.0
Expenditure Categories Total:	0.0	0.0	0.0
Cap Transfer due to Fund Balance	0.0	0.0	0.0
Residual Equity Transfer	0.0	0.0	0.0
Prior Commitments or Obligated Expenditures	0.0	0.0	0.0
Non Appropriated 27th Pay Roll	0.0	0.0	0.0
Non-Appropriated Expenditure Total:	0.0	0.0	0.0
Non-Apppropriated FTE:	0.0	0.0	0.0

Agency: Corporation Commission

Fund Description

OSPB:

Date Printed:

8/24/2021 8:29:23 AM

This fund consists of annual residential consumer assessments against each qualifying public service corporation. The fund is used to pay for the operation of the Residential Utility Consumer Office.

Agency: Corporation Commission

Fund: CC2264 Securities Regulatory & Enforcement

CC2264 Securities Regulatory & Enforcement			
Cash Flow Summary	Actual FY 2021	Estimate FY 2022	Estimate FY 2023
Balance Forward from Prior Year	13,873.0	20,902.3	22,267.0
Revenue (From Revenue Schedule)	27,200.6	26,500.0	26,500.0
Total Available	41,073.6	47,402.3	48,767.0
Total Appropriated Disbursements	4,977.2	5,135.3	5,135.3
Total Non-Appropriated Disbursements	15,194.1	20,000.0	20,000.0
Balance Forward to Next Year	20,902.3	22,267.0	23,631.7
Appropriated Expenditure	,	•	,
Expenditure Categories	Actual FY 2021	Estimate FY 2022	Estimate FY 2023
Personal Services	3,076.2	3,168.3	3,168.3
Employee Related Expenses	1,144.9	1,222.5	1,222.5
Prof. And Outside Services	191.0	74.4	74.4
Travel - In State	14.1	22.0	22.0
Travel - Out of State	0.0	13.0	13.0
Food	0.0	0.0	0.0
Aid to Organizations and Individuals	0.0 633.3	0.0 635.1	0.0 635.1
Other Operating Expenses Equipment	2.6	0.0	0.0
Capital Outlay	0.0	0.0	0.0
Debt Service	0.0	0.0	0.0
Cost Allocation	0.0	0.0	0.0
Transfers	0.0	0.0	0.0
Expenditure Categories Total:	5,062.1	5,135.3	5,135.3
Non-Lapsing Authority from Prior Years	0.0	0.0	0.0
Administrative Adjustments	(84.9)	0.0	0.0
Capital Projects (Land, Buildings, Improvements)	0.0	0.0	0.0
Appropriated 27th Pay Roll	0.0	0.0	0.0
Legislative Fund Transfers	0.0	0.0	0.0
IT Project Transfers	0.0	0.0	0.0
Appropriated Expenditure Total:	4,977.2	5,135.3	5,135.3
Apppropriated FTE:	40.0	43.0	43.0
Non-Appropriated Expenditure			
Expenditure Categories	Actual FY 2021	Estimate FY 2022	Estimate FY 2023
Personal Services	0.0	0.0	0.0
Employee Related Expenses	0.0	0.0	0.0
Prof. And Outside Services	0.0	0.0	0.0
Travel - In State Travel - Out of State	0.0	0.0	0.0
Food	0.0 0.0	0.0 0.0	0.0 0.0
Aid to Organizations and Individuals	0.0	0.0	0.0
Other Operating Expenses	0.0	0.0	0.0
Equipment	0.0	0.0	0.0
Capital Outlay	0.0	0.0	0.0
Debt Service	0.0	0.0	0.0
Cost Allocation	0.0	0.0	0.0
Transfers	0.0	0.0	0.0
Expenditure Categories Total:	0.0	0.0	0.0
Cap Transfer due to Fund Balance	15,194.1	20,000.0	20,000.0
Residual Equity Transfer	0.0	0.0	0.0
Prior Commitments or Obligated Expenditures	0.0	0.0	0.0
Non Appropriated 27th Pay Roll	0.0	0.0	0.0
Non-Appropriated Expenditure Total:	15,194.1	20,000.0	20,000.0
Non-Apppropriated FTE:	0.0	0.0	0.0

Agency: Corporation Commission

Fund Description

OSPB:

Revenues include part of a registration fee for each dealer and salesman, part of the fee for a salesman transferring registration from one registered dealer to another, and an exchange registration fee for each unit of a security exchanged. The Commission uses these monies for education, regulatory, investigative, and enforcement operations in the securities division. All revenue in excess of the appropriation is deposited into the General Fund.

Agency: Corporation Commission

Fund: CC2321 Utility Surety Fund

CC2321 Utility Surety Fund			
Cash Flow Summary	Actual FY 2021	Estimate FY 2022	Estimate FY 2023
Balance Forward from Prior Year	0.0	0.0	0.0
Revenue (From Revenue Schedule)	0.0	0.0	0.0
Total Available	0.0	0.0	0.0
Total Appropriated Disbursements	0.0	0.0	0.0
Total Non-Appropriated Disbursements	0.0	0.0	0.0
Balance Forward to Next Year	0.0	0.0	0.0
Appropriated Expenditure	0.0	0.0	0.0
Appropriated Experiance	Actual	Estimate	Estimate
Expenditure Categories	FY 2021	FY 2022	FY 2023
Personal Services	0.0	0.0	0.0
Employee Related Expenses	0.0	0.0	0.0
Prof. And Outside Services	0.0	0.0	0.0
Travel - In State	0.0	0.0	0.0
Travel - Out of State	0.0	0.0	0.0
Food	0.0	0.0	0.0
Aid to Organizations and Individuals	0.0	0.0	0.0
Other Operating Expenses	0.0	0.0	0.0
Equipment	0.0	0.0	0.0
Capital Outlay	0.0	0.0	0.0
Debt Service	0.0	0.0	0.0
Cost Allocation	0.0	0.0	0.0
Transfers Expanditure Catagories Total:	0.0	0.0	0.0
Expenditure Categories Total:	0.0	0.0	0.0
Non-Lapsing Authority from Prior Years	0.0	0.0	0.0
Administrative Adjustments	0.0	0.0	0.0
Capital Projects (Land, Buildings,Improvements)	0.0	0.0	0.0
Appropriated 27th Pay Roll Legislative Fund Transfers	0.0 0.0	0.0 0.0	0.0 0.0
IT Project Transfers	0.0	0.0	0.0
Appropriated Expenditure Total:	0.0	0.0	0.0
Appropriated FTE:	0.0	0.0	0.0
Non-Appropriated Expenditure	0.0	0.0	0.0
Expenditure Categories	Actual FY 2021	Estimate FY 2022	Estimate FY 2023
Personal Services	0.0	0.0	0.0
Employee Related Expenses	0.0	0.0	0.0
Prof. And Outside Services	0.0	0.0	0.0
Travel - In State	0.0	0.0	0.0
Travel - Out of State	0.0	0.0	0.0
Food	0.0	0.0	0.0
Aid to Organizations and Individuals	0.0	0.0	0.0
Other Operating Expenses	0.0	0.0	0.0
Equipment	0.0	0.0	0.0
Capital Outlay	0.0	0.0	0.0
Debt Service	0.0	0.0	0.0
Cost Allocation	0.0	0.0	0.0
Transfers	0.0	0.0	0.0
Expenditure Categories Total:	0.0	0.0	0.0
Cap Transfer due to Fund Balance	0.0	0.0	0.0
Residual Equity Transfer	0.0	0.0	0.0
Prior Commitments or Obligated Expenditures	0.0	0.0	0.0
Non Appropriated 27th Pay Roll	0.0	0.0	0.0
Non-Appropriated Expenditure Total:	0.0	0.0	0.0
Non-Apppropriated FTE:	0.0	0.0	0.0

Agency: Corporation Commission

Fund Description

OSPB:

Monies in the fund consist of deposits ordered by the Commission from public utilities as penalties for violations. Funds are used for the benefit of customers of public service corporations who have lost service as a result of violations.

Agency: Corporation Commission

Fund: CC2333 Public Access Fund

CC2333 Public Access Fund			
Cash Flow Summary	Actual FY 2021	Estimate FY 2022	Estimate FY 2023
Balance Forward from Prior Year	652.9	4,238.4	300.3
Revenue (From Revenue Schedule)	10,529.7	8,400.0	8,400.0
Total Available	11,182.6	12,638.4	8,700.3
Total Appropriated Disbursements	6,556.3	, 7,457.3	6,799.4
Total Non-Appropriated Disbursements	387.9	4,880.8	1,500.3
Balance Forward to Next Year	4,238.4	300.3	400.6
Appropriated Expenditure	,		
Expenditure Categories	Actual FY 2021	Estimate FY 2022	Estimate FY 2023
Personal Services	3,359.7	3,624.4	3,624.4
Employee Related Expenses	1,332.5	1,465.1	1,465.1
Prof. And Outside Services	97.3	209.5	209.5
Travel - In State	0.0	4.0	4.0
Travel - Out of State Food	0.0 0.0	3.5 0.0	3.5
Aid to Organizations and Individuals	0.0	0.0	0.0 0.0
Other Operating Expenses	1,380.4	1,222.0	1,222.0
Equipment	148.4	270.9	270.9
Capital Outlay	0.0	0.0	0.0
Debt Service	0.0	0.0	0.0
Cost Allocation	0.0	0.0	0.0
Transfers	0.0	0.0	0.0
Expenditure Categories Total:	6,318.3	6,799.4	6,799.4
Non-Lapsing Authority from Prior Years	0.0	0.0	0.0
Administrative Adjustments	238.0	657.9	0.0
Capital Projects (Land, Buildings,Improvements)	0.0	0.0	0.0
Appropriated 27th Pay Roll	0.0	0.0	0.0
Legislative Fund Transfers IT Project Transfers	0.0 0.0	0.0 0.0	0.0 0.0
Appropriated Expenditure Total:	6,556.3	7,457.3	6,799.4
Apppropriated FTE:	65.0	76.0	76.0
Non-Appropriated Expenditure	33.3	7 0.0	7 0.0
Expenditure Categories	Actual FY 2021	Estimate FY 2022	Estimate FY 2023
Personal Services	0.0	0.0	0.0
Employee Related Expenses	0.0	0.0	0.0
Prof. And Outside Services	0.0	0.0	0.0
Travel - In State	0.0	0.0	0.0
Travel - Out of State	0.0	0.0	0.0
Food	0.0 0.0	0.0	0.0
Aid to Organizations and Individuals Other Operating Expenses	0.0	0.0 0.0	0.0 0.0
Equipment	0.0	0.0	0.0
Capital Outlay	0.0	0.0	0.0
Debt Service	0.0	0.0	0.0
Cost Allocation	0.0	0.0	0.0
Transfers	0.0	0.0	0.0
Expenditure Categories Total:	0.0	0.0	0.0
Cap Transfer due to Fund Balance	387.9	4,880.8	1,500.3
Residual Equity Transfer	0.0	0.0	0.0
Prior Commitments or Obligated Expenditures	0.0	0.0	0.0
Non Appropriated 27th Pay Roll	0.0 387.9	0.0	0.0
Non-Appropriated Expenditure Total: Non-Apppropriated FTE:	387.9 0.0	4,880.8 0.0	1,500.3 0.0
Hon-Apppropriated FTE.	0.0	0.0	0.0

Agency: Corporation Commission

Fund Description

OSPB:

Revenues consist of fees charged for expedited services, special computer printouts, reports, and tapes. The Commission also charges for remote access to the Commission's data processing system. Funds are used for improvements to the Commission's data processing system. Fund balances in excess of \$200,000 at the end of each fiscal year are transferred to the General Fund.

Agency: Corporation Commission

Fund: CC2334 Moneys on Demand

CC2334 Moneys on Demand			
Cash Flow Summary	Actual FY 2021	Estimate FY 2022	Estimate FY 2023
Balance Forward from Prior Year	909.0	524.9	524.9
Revenue (From Revenue Schedule)	(384.1)	0.0	0.0
Total Available	524.9	524.9	524.9
Total Appropriated Disbursements	0.0	0.0	0.0
Total Non-Appropriated Disbursements	0.0	0.0	0.0
Balance Forward to Next Year	524.9	524.9	524.9
Appropriated Expenditure			
Expenditure Categories	Actual FY 2021	Estimate FY 2022	Estimate FY 2023
Personal Services	0.0	0.0	0.0
Employee Related Expenses	0.0	0.0	0.0
Prof. And Outside Services	0.0	0.0	0.0
Travel - In State	0.0	0.0	0.0
Travel - Out of State	0.0	0.0	0.0
Food	0.0	0.0	0.0
Aid to Organizations and Individuals	0.0	0.0	0.0
Other Operating Expenses Equipment	0.0 0.0	0.0 0.0	0.0 0.0
Capital Outlay	0.0	0.0	0.0
Debt Service	0.0	0.0	0.0
Cost Allocation	0.0	0.0	0.0
Transfers	0.0	0.0	0.0
Expenditure Categories Total:	0.0	0.0	0.0
Non-Lapsing Authority from Prior Years	0.0	0.0	0.0
Administrative Adjustments	0.0	0.0	0.0
Capital Projects (Land, Buildings,Improvements)	0.0	0.0	0.0
Appropriated 27th Pay Roll	0.0	0.0	0.0
Legislative Fund Transfers	0.0	0.0	0.0
IT Project Transfers	0.0	0.0	0.0
Appropriated Expenditure Total:	0.0	0.0	0.0
Appropriated FTE:	0.0	0.0	0.0
Non-Appropriated Expenditure	Actual	Estimate	Catimata
Expenditure Categories	Actual FY 2021	FY 2022	Estimate FY 2023
Personal Services	0.0	0.0	0.0
Employee Related Expenses	0.0	0.0	0.0
Prof. And Outside Services	0.0	0.0	0.0
Travel - In State Travel - Out of State	0.0 0.0	0.0 0.0	0.0 0.0
Food	0.0	0.0	0.0
Aid to Organizations and Individuals	0.0	0.0	0.0
Other Operating Expenses	0.0	0.0	0.0
Equipment	0.0	0.0	0.0
Capital Outlay	0.0	0.0	0.0
Debt Service	0.0	0.0	0.0
Cost Allocation	0.0	0.0	0.0
Transfers	0.0	0.0	0.0
Expenditure Categories Total:	0.0	0.0	0.0
Cap Transfer due to Fund Balance	0.0	0.0	0.0
Residual Equity Transfer	0.0	0.0	0.0
Prior Commitments or Obligated Expenditures	0.0	0.0	0.0
Non Appropriated 27th Pay Roll Non-Appropriated Expenditure Total:	0.0	0.0	0.0
Non-Appropriated Experience Total. Non-Appropriated FTE:	0.0	0.0	0.0
ιτοιι-προβιομιαίου ι ι Ε.	0.0	0.0	0.0

Agency: Corporation Commission

Fund Description

OSPB:

The Monies On Demand Fund contains deposits made by Customers of the Corporations Division that maintain On Demand Accounts. The client balances allow for tax filings, multiple business filings, etc., without delay for lack of payment in advance or having multiple accounts' fees paid with separate checks. As the customer completes their filings and incurs expenses, funds are moved from the Monies On Demand account into the appropriate revenue account.

Agency: Corporation Commission

Fund: CC2404 Securities Investment Management Fund

CC2404 Securities Investment Management Fund			
Cash Flow Summary	Actual FY 2021	Estimate FY 2022	Estimate FY 2023
Balance Forward from Prior Year	1,777.6	1,899.8	1,967.9
Revenue (From Revenue Schedule)	3,286.7	3,200.0	3,200.0
Total Available	5,064.3	5,099.8	5,167.9
Total Appropriated Disbursements	740.2	, 731.9	, 721.6
Total Non-Appropriated Disbursements	2,424.3	2,400.0	2,400.0
Balance Forward to Next Year	1,899.8	1,967.9	2,046.3
Appropriated Expenditure	,	,	,
Expenditure Categories	Actual FY 2021	Estimate FY 2022	Estimate FY 2023
Personal Services	469.0	476.8	476.8
Employee Related Expenses	208.6	181.2	181.2
Prof. And Outside Services	0.0	0.0	0.0
Travel - In State	0.0	0.0	0.0
Travel - Out of State	0.0	0.0	0.0
Food	0.0	0.0	0.0
Aid to Organizations and Individuals	0.0	0.0	0.0
Other Operating Expenses	57.7	63.6	63.6
Equipment Capital Outlay	0.0 0.0	0.0 0.0	0.0 0.0
Debt Service	0.0	0.0	0.0
Cost Allocation	0.0	0.0	0.0
Transfers	0.0	0.0	0.0
Expenditure Categories Total:	735.3	721.6	721.6
Non-Lapsing Authority from Prior Years	0.0	0.0	0.0
Administrative Adjustments	4.9	10.3	0.0
Capital Projects (Land, Buildings,Improvements)	0.0	0.0	0.0
Appropriated 27th Pay Roll	0.0	0.0	0.0
Legislative Fund Transfers	0.0	0.0	0.0
IT Project Transfers	0.0	0.0	0.0
Appropriated Expenditure Total:	740.2	731.9	721.6
Apppropriated FTE:	10.0	11.0	11.0
Non-Appropriated Expenditure			
Expenditure Categories	Actual FY 2021	Estimate FY 2022	Estimate FY 2023
Personal Services	0.0	0.0	0.0
Employee Related Expenses	0.0	0.0	0.0
Prof. And Outside Services	0.0	0.0	0.0
Travel - In State	0.0	0.0	0.0
Travel - Out of State	0.0	0.0	0.0
Food Aid to Organizations and Individuals	0.0 0.0	0.0 0.0	0.0 0.0
Other Operating Expenses	0.0	0.0	0.0
Equipment	0.0	0.0	0.0
Capital Outlay	0.0	0.0	0.0
Debt Service	0.0	0.0	0.0
Cost Allocation	0.0	0.0	0.0
Transfers	0.0	0.0	0.0
Expenditure Categories Total:	0.0	0.0	0.0
Cap Transfer due to Fund Balance	2,424.3	2,400.0	2,400.0
Residual Equity Transfer	0.0	0.0	0.0
Prior Commitments or Obligated Expenditures	0.0	0.0	0.0
Non Appropriated 27th Pay Roll	2.424.3	0.0	2.400.0
Non-Appropriated Expenditure Total: Non-Apppropriated FTE:	2,424.3	2,400.0 0.0	2,400.0
Non-Apppropriateu FIE.	0.0	0.0	0.0

Agency: Corporation Commission

Fund Description

OSPB:

Revenues consist of fees and costs collected pursuant to enforcement of investment management regulations. The Commission uses these funds for education, regulatory, investigative, and enforcement operations in the securities division. Fund balances in excess of \$100,000 on Dec 31st of each year are transferred to the General Fund.

Agency: Corporation Commission

Fund: CC2500 IGA and ISA Fund

CC2500 IGA and ISA Fund			
Cash Flow Summary	Actual FY 2021	Estimate FY 2022	Estimate FY 2023
Balance Forward from Prior Year	6.4	6.4	6.9
Revenue (From Revenue Schedule)	0.5	0.5	0.5
Total Available	6.9	6.9	7.4
Total Appropriated Disbursements	0.0	0.0	0.0
Total Non-Appropriated Disbursements	0.5	0.0	0.0
Balance Forward to Next Year	6.4	6.9	7.4
Appropriated Expenditure	011	0.5	,
Evnenditure Cote revise	Actual	Estimate	Estimate
Expenditure Categories	FY 2021	FY 2022	FY 2023
Personal Services	0.0 0.0	0.0 0.0	0.0 0.0
Employee Related Expenses Prof. And Outside Services	0.0	0.0	0.0
Travel - In State	0.0	0.0	0.0
Travel - Out of State	0.0	0.0	0.0
Food	0.0	0.0	0.0
Aid to Organizations and Individuals	0.0	0.0	0.0
Other Operating Expenses	0.0	0.0	0.0
Equipment	0.0	0.0	0.0
Capital Outlay	0.0	0.0	0.0
Debt Service	0.0	0.0	0.0
Cost Allocation	0.0	0.0	0.0
Transfers	0.0	0.0	0.0
Expenditure Categories Total:	0.0	0.0	0.0
Non-Lapsing Authority from Prior Years	0.0	0.0	0.0
Administrative Adjustments	0.0	0.0	0.0
Capital Projects (Land, Buildings,Improvements)	0.0	0.0	0.0
Appropriated 27th Pay Roll	0.0	0.0	0.0
Legislative Fund Transfers	0.0	0.0	0.0
IT Project Transfers	0.0	0.0	0.0
Appropriated Expenditure Total:	0.0	0.0	0.0
Apppropriated FTE:	0.0	0.0	0.0
Non-Appropriated Expenditure			
Expenditure Categories	Actual FY 2021	Estimate FY 2022	Estimate FY 2023
Personal Services	0.0	0.0	0.0
Employee Related Expenses	0.0	0.0	0.0
Prof. And Outside Services	0.0	0.0	0.0
Travel - In State	0.0	0.0	0.0
Travel - Out of State	0.0	0.0	0.0
Food	0.0	0.0	0.0
Aid to Organizations and Individuals	0.0	0.0	0.0
Other Operating Expenses	0.5	0.0	0.0
Equipment Capital Outlay	0.0 0.0	0.0 0.0	0.0 0.0
Debt Service	0.0	0.0	0.0
Cost Allocation	0.0	0.0	0.0
Transfers	0.0	0.0	0.0
Expenditure Categories Total:	0.5	0.0	0.0
Cap Transfer due to Fund Balance	0.0	0.0	0.0
Residual Equity Transfer	0.0	0.0	0.0
Prior Commitments or Obligated Expenditures	0.0	0.0	0.0
Non Appropriated 27th Pay Roll	0.0	0.0	0.0
Non-Appropriated Expenditure Total:	0.5	0.0	0.0
Non-Appropriated FTE:	0.0	0.0	0.0
E. E	0.0	0.0	0.0

Agency: Corporation Commission

Fund Description

OSPB:

This fund was established for state agencies as a clearing account to properly account for, control, and report receipts and disbursements associated with intergovernmental and interagency service agreements, which are not reported in other funds.

Agency: Corporation Commission

Fund: CC2566 Automation Projects Fund

CC2566 Automation Projects Fund			
Cash Flow Summary	Actual FY 2021	Estimate FY 2022	Estimate FY 2023
Balance Forward from Prior Year	0.0	0.0	0.0
Revenue (From Revenue Schedule)	0.0	0.0	0.0
Total Available	0.0	0.0	0.0
Total Appropriated Disbursements	0.0	0.0	0.0
Total Non-Appropriated Disbursements	0.0	0.0	0.0
Balance Forward to Next Year		0.0	0.0
	0.0	0.0	0.0
Appropriated Expenditure Expenditure Categories	Actual FY 2021	Estimate FY 2022	Estimate FY 2023
Personal Services	0.0	0.0	0.0
Employee Related Expenses	0.0	0.0	0.0
Prof. And Outside Services	0.0	0.0	0.0
Travel - In State	0.0	0.0	0.0
Travel - Out of State	0.0	0.0	0.0
Food	0.0	0.0	0.0
Aid to Organizations and Individuals	0.0	0.0	0.0
Other Operating Expenses	0.0	0.0	0.0
Equipment	0.0	0.0	0.0
Capital Outlay	0.0	0.0	0.0
Debt Service	0.0	0.0	0.0
Cost Allocation	0.0	0.0	0.0
Transfers	0.0	0.0	0.0
Expenditure Categories Total:	0.0	0.0	0.0
Non-Lapsing Authority from Prior Years	0.0	0.0	0.0
Administrative Adjustments	0.0	0.0	0.0
Capital Projects (Land, Buildings,Improvements)	0.0 0.0	0.0	0.0
Appropriated 27th Pay Roll Legislative Fund Transfers	0.0	0.0 0.0	0.0 0.0
IT Project Transfers	0.0	0.0	0.0
Appropriated Expenditure Total:	0.0	0.0	0.0
Apppropriated FTE:	0.0	0.0	0.0
Non-Appropriated Expenditure	0.0	0.0	0.0
	Actual	Estimate	Estimate
Expenditure Categories	FY 2021	FY 2022	FY 2023
Personal Services	0.0	0.0	0.0
Employee Related Expenses	0.0	0.0	0.0
Prof. And Outside Services	0.0	0.0	0.0
Travel - In State Travel - Out of State	0.0	0.0	0.0
Food	0.0 0.0	0.0 0.0	0.0 0.0
Aid to Organizations and Individuals	0.0	0.0	0.0
Other Operating Expenses	0.0	0.0	0.0
Equipment	0.0	0.0	0.0
Capital Outlay	0.0	0.0	0.0
Debt Service	0.0	0.0	0.0
Cost Allocation	0.0	0.0	0.0
Transfers	0.0	0.0	0.0
Expenditure Categories Total:	0.0	0.0	0.0
Cap Transfer due to Fund Balance	0.0	0.0	0.0
Residual Equity Transfer	0.0	0.0	0.0
Prior Commitments or Obligated Expenditures	0.0	0.0	0.0
Non Appropriated 27th Pay Roll	0.0	0.0	0.0
Non-Appropriated Expenditure Total:	0.0	0.0	0.0
Non-Appropriated FTE:	0.0	0.0	0.0
Fund Description			

OSPB:

Agency: Corporation Commission

Fund: CC2975 Title VI - Coronavirus Relief Fund - NEW

CC2975 Title VI - Coronavirus Relief Fund - NEW			
Cash Flow Summary	Actual FY 2021	Estimate FY 2022	Estimate FY 2023
Balance Forward from Prior Year	147.1	0.0	0.0
Revenue (From Revenue Schedule)	0.0	0.0	0.0
Total Available	147.1	0.0	0.0
Total Appropriated Disbursements	147.1	0.0	0.0
Total Non-Appropriated Disbursements	0.0	0.0	0.0
Balance Forward to Next Year			
	0.0	0.0	0.0
Appropriated Expenditure Expenditure Categories	Actual FY 2021	Estimate FY 2022	Estimate FY 2023
Personal Services	0.0	0.0	0.0
Employee Related Expenses	0.0	0.0	0.0
Prof. And Outside Services	0.0	0.0	0.0
Travel - In State	0.0	0.0	0.0
Travel - Out of State	0.0	0.0	0.0
Food	0.0	0.0	0.0
Aid to Organizations and Individuals	0.0	0.0	0.0
Other Operating Expenses	0.0	0.0	0.0
Equipment	0.0	0.0	0.0
Capital Outlay	0.0	0.0	0.0
Debt Service	0.0	0.0	0.0
Cost Allocation	0.0	0.0	0.0
Transfers	0.0	0.0	0.0
Expenditure Categories Total:	0.0	0.0	0.0
Non-Lapsing Authority from Prior Years	0.0	0.0	0.0
Administrative Adjustments	147.1	0.0	0.0
Capital Projects (Land, Buildings,Improvements)	0.0	0.0	0.0
Appropriated 27th Pay Roll	0.0	0.0	0.0
Legislative Fund Transfers	0.0	0.0	0.0
IT Project Transfers	0.0	0.0	0.0
Appropriated Expenditure Total:	147.1	0.0	0.0
Apppropriated FTE:	0.0	0.0	0.0
Non-Appropriated Expenditure	Actual	Estimate	Estimate
Expenditure Categories	FY 2021	FY 2022	FY 2023
Personal Services	0.0	0.0	0.0
Employee Related Expenses	0.0	0.0	0.0
Prof. And Outside Services	0.0	0.0	0.0
Travel - In State	0.0	0.0	0.0
Travel - Out of State	0.0	0.0	0.0
Food	0.0	0.0	0.0
Aid to Organizations and Individuals	0.0	0.0	0.0
Other Operating Expenses	0.0	0.0	0.0
Equipment	0.0	0.0	0.0
Capital Outlay Debt Service	0.0	0.0	0.0 0.0
Cost Allocation	0.0 0.0	0.0 0.0	0.0
Transfers	0.0	0.0	0.0
Expenditure Categories Total:	0.0	0.0	0.0
Cap Transfer due to Fund Balance	0.0	0.0	0.0
Residual Equity Transfer	0.0	0.0	0.0
Prior Commitments or Obligated Expenditures	0.0	0.0	0.0
Non Appropriated 27th Pay Roll	0.0	0.0	0.0
Non-Appropriated Expenditure Total:	0.0	0.0	0.0
Non-Apppropriated FTE:	0.0	0.0	0.0
Fund Description	0.0	0.0	0.0

OSPB:

Agency: Corporation Commission

Fund: CC3043 Arizona Arts Trust Fund

CC3043 Arizona Arts Trust Fund			
Cash Flow Summary	Actual FY 2021	Estimate FY 2022	Estimate FY 2023
Balance Forward from Prior Year	104.0	145.5	181.1
Revenue (From Revenue Schedule)	1,427.3	1,252.6	1,252.6
Total Available	1,531.3	1,398.1	1,433.7
Total Appropriated Disbursements	1,385.8	1,217.0	51.2
Total Non-Appropriated Disbursements	0.0	0.0	0.0
Balance Forward to Next Year	145.5	181.1	1,382.5
Appropriated Expenditure	143.3	101.1	1,302.3
Physical Programmes	Actual	Estimate	Estimate
Expenditure Categories	FY 2021	FY 2022	FY 2023
Personal Services	20.9	28.6	28.6
Employee Related Expenses	15.9	22.1	22.1
Prof. And Outside Services	0.0	0.0	0.0
Travel - In State	0.0	0.0	0.0
Travel - Out of State	0.0	0.0	0.0
Food	0.0	0.0	0.0
Aid to Organizations and Individuals	0.0	0.0	0.0
Other Operating Expenses	0.0	0.5 0.0	0.5
Equipment	0.0 0.0	0.0	0.0
Capital Outlay Debt Service	0.0	0.0	0.0 0.0
Cost Allocation	0.0	0.0	0.0
Transfers	0.0	0.0	0.0
Expenditure Categories Total:	36.8	51.2	51.2
Non-Lapsing Authority from Prior Years	0.0	0.0	0.0
Administrative Adjustments	0.0	15.8	0.0
Capital Projects (Land, Buildings, Improvements)	0.0	0.0	0.0
Appropriated 27th Pay Roll	0.0	0.0	0.0
Legislative Fund Transfers	1,349.0	1,150.0	0.0
IT Project Transfers	0.0	0.0	0.0
Appropriated Expenditure Total:	1,385.8	1,217.0	51.2
Apppropriated FTE:	1.0	1.0	1.0
Non-Appropriated Expenditure			
Expenditure Categories	Actual FY 2021	Estimate FY 2022	Estimate FY 2023
Personal Services	0.0	0.0	0.0
Employee Related Expenses	0.0	0.0	0.0
Prof. And Outside Services	0.0	0.0	0.0
Travel - In State	0.0	0.0	0.0
Travel - Out of State	0.0	0.0	0.0
Food	0.0	0.0	0.0
Aid to Organizations and Individuals	0.0	0.0	0.0
Other Operating Expenses	0.0	0.0	0.0
Equipment Capital Outlay	0.0 0.0	0.0 0.0	0.0 0.0
Debt Service	0.0	0.0	0.0
Cost Allocation	0.0	0.0	0.0
Transfers	0.0	0.0	0.0
Expenditure Categories Total:	0.0	0.0	0.0
Cap Transfer due to Fund Balance	0.0	0.0	0.0
Residual Equity Transfer	0.0	0.0	0.0
Prior Commitments or Obligated Expenditures	0.0	0.0	0.0
Non Appropriated 27th Pay Roll	0.0	0.0	0.0
Non-Appropriated Expenditure Total:	0.0	0.0	0.0
Non-Apppropriated FTE:	0.0	0.0	0.0

Agency: Corporation Commission

Fund Description

OSPB:

Revenues come from a portion of the filing fee for each annual report filed with the Arizona Corporation Commission. Funds are used to award grants to organizations and individual artists with the purpose of advancing and fostering the arts in Arizona.

Agency: Corporation Commission

Fund: CC3180 Court Ordered Trust Fund

CC3180 Court Ordered Trust Fund			
Cash Flow Summary	Actual FY 2021	Estimate FY 2022	Estimate FY 2023
Balance Forward from Prior Year	1,544.8	3,310.6	3,828.1
Revenue (From Revenue Schedule)	1,765.8	517.5	517.5
Total Available	3,310.6	3,828.1	4,345.6
Total Appropriated Disbursements	0.0	0.0	0.0
Total Non-Appropriated Disbursements	0.0	0.0	0.0
Balance Forward to Next Year	3,310.6	3,828.1	4,345.6
Appropriated Expenditure	0,010.0	5,020.2	.,0 .5.0
Expanditure Categories	Actual	Estimate	Estimate
Expenditure Categories	FY 2021	FY 2022	FY 2023
Personal Services	0.0 0.0	0.0 0.0	0.0 0.0
Employee Related Expenses			
Prof. And Outside Services Travel - In State	0.0 0.0	0.0 0.0	0.0
Travel - Out of State	0.0	0.0	0.0 0.0
Food	0.0	0.0	0.0
Aid to Organizations and Individuals	0.0	0.0	0.0
Other Operating Expenses	0.0	0.0	0.0
Equipment	0.0	0.0	0.0
Capital Outlay	0.0	0.0	0.0
Debt Service	0.0	0.0	0.0
Cost Allocation	0.0	0.0	0.0
Transfers	0.0	0.0	0.0
Expenditure Categories Total:	0.0	0.0	0.0
	0.0	0.0	
Non-Lapsing Authority from Prior Years Administrative Adjustments	0.0	0.0	0.0 0.0
Capital Projects (Land, Buildings,Improvements)	0.0	0.0	0.0
Appropriated 27th Pay Roll	0.0	0.0	0.0
Legislative Fund Transfers	0.0	0.0	0.0
IT Project Transfers	0.0	0.0	0.0
Appropriated Expenditure Total:	0.0	0.0	0.0
Apppropriated FTE:	0.0	0.0	0.0
Non-Appropriated Expenditure			
Expenditure Categories	Actual FY 2021	Estimate FY 2022	Estimate FY 2023
Personal Services	0.0	0.0	0.0
Employee Related Expenses	0.0	0.0	0.0
Prof. And Outside Services	0.0	0.0	0.0
Travel - In State	0.0	0.0	0.0
Travel - Out of State	0.0	0.0	0.0
Food	0.0	0.0	0.0
Aid to Organizations and Individuals	0.0	0.0	0.0
Other Operating Expenses	0.0	0.0	0.0
Equipment	0.0	0.0	0.0
Capital Outlay	0.0	0.0	0.0
Debt Service	0.0	0.0	0.0
Cost Allocation	0.0	0.0	0.0
Transfers	0.0	0.0	0.0
Expenditure Categories Total:	0.0	0.0	0.0
Cap Transfer due to Fund Balance	0.0	0.0	0.0
Residual Equity Transfer	0.0	0.0	0.0
Prior Commitments or Obligated Expenditures	0.0	0.0	0.0
Non Appropriated 27th Pay Roll	0.0	0.0	0.0
Non-Appropriated Expenditure Total:	0.0	0.0	0.0
Non-Apppropriated FTE:	0.0	0.0	0.0

Agency: Corporation Commission

Fund Description

OSPB:

Restitution funds are received from respondents following an order of restitution pertaining to securities law violations. Funds are invested with the State Treasurer in an interest bearing account and distributed periodically to known investor claimants proportionate to their investment amounts.

Agency: Corporation Commission

Fund: CC3888 Office of Economic Opportunity Operations Fund

CC3888 Office of Economic Opportunity Operations Fund			
Cash Flow Summary	Actual FY 2021	Estimate FY 2022	Estimate FY 2023
Balance Forward from Prior Year	135.0	182.3	0.1
Revenue (From Revenue Schedule)	2,165.8	2,100.0	2,100.0
Total Available	2,300.8	2,282.3	2,100.1
Total Appropriated Disbursements	0.0	0.0	0.0
Total Non-Appropriated Disbursements	2,118.5	2,282.2	2,100.0
Balance Forward to Next Year	182.3	0.1	0.1
Appropriated Expenditure	102.5	0.1	0.1
	Actual	Estimate	Estimate
Expenditure Categories	FY 2021	FY 2022	FY 2023
Personal Services	0.0 0.0	0.0 0.0	0.0 0.0
Employee Related Expenses Prof. And Outside Services	0.0	0.0	0.0
Travel - In State	0.0	0.0	0.0
Travel - Out of State	0.0	0.0	0.0
Food	0.0	0.0	0.0
Aid to Organizations and Individuals	0.0	0.0	0.0
Other Operating Expenses	0.0	0.0	0.0
Equipment	0.0	0.0	0.0
Capital Outlay	0.0	0.0	0.0
Debt Service	0.0	0.0	0.0
Cost Allocation	0.0	0.0	0.0
Transfers	0.0	0.0	0.0
Expenditure Categories Total:	0.0	0.0	0.0
Non-Lapsing Authority from Prior Years	0.0	0.0	0.0
Administrative Adjustments	0.0	0.0	0.0
Capital Projects (Land, Buildings,Improvements)	0.0	0.0	0.0
Appropriated 27th Pay Roll	0.0	0.0	0.0
Legislative Fund Transfers	0.0	0.0	0.0
IT Project Transfers	0.0	0.0	0.0
Appropriated Expenditure Total:	0.0	0.0	0.0
Apppropriated FTE:	0.0	0.0	0.0
Non-Appropriated Expenditure	Actual	Estimate	Estimate
Expenditure Categories	FY 2021	FY 2022	FY 2023
Personal Services	0.0	0.0	0.0
Employee Related Expenses	0.0	0.0	0.0
Prof. And Outside Services	0.0	0.0	0.0
Travel - In State	0.0	0.0	0.0
Travel - Out of State	0.0	0.0	0.0
Food	0.0	0.0	0.0
Aid to Organizations and Individuals	0.0	0.0	0.0
Other Operating Expenses	0.0	0.0	0.0
Equipment Capital Outlay	0.0 0.0	0.0 0.0	0.0 0.0
Debt Service	0.0	0.0	0.0
Cost Allocation	0.0	0.0	0.0
Transfers	0.0	0.0	0.0
Expenditure Categories Total:	0.0	0.0	0.0
Cap Transfer due to Fund Balance	2,118.5	2,282.2	2,100.0
Residual Equity Transfer	0.0	0.0	0.0
Prior Commitments or Obligated Expenditures	0.0	0.0	0.0
Non Appropriated 27th Pay Roll	0.0	0.0	0.0
Non-Appropriated Expenditure Total:	2,118.5	2,282.2	2,100.0
Non-Apppropriated FTE:	0.0	0.0	0.0
Fund Description			

OSPB:

Agency: Corporation Commission

Fund: CC9000 Indirect Cost Recovery Fund

CC9000 Indirect Cost Recovery Fund			
Cash Flow Summary	Actual FY 2021	Estimate FY 2022	Estimate FY 2023
Balance Forward from Prior Year	0.0	0.0	0.0
Revenue (From Revenue Schedule)	0.0	0.0	0.0
Total Available	0.0	0.0	0.0
Total Appropriated Disbursements	0.0	0.0	0.0
Total Non-Appropriated Disbursements	0.0	0.0	0.0
Balance Forward to Next Year	0.0	0.0	0.0
Appropriated Expenditure	0.0	0.0	0.0
Francisco Octobrollo	Actual	Estimate	Estimate
Expenditure Categories	FY 2021	FY 2022	FY 2023
Personal Services	0.0	0.0	0.0
Employee Related Expenses	0.0	0.0	0.0
Prof. And Outside Services Travel - In State	0.0 0.0	0.0 0.0	0.0
Travel - Out of State	0.0	0.0	0.0 0.0
Food	0.0	0.0	0.0
Aid to Organizations and Individuals	0.0	0.0	0.0
Other Operating Expenses	0.0	0.0	0.0
Equipment	0.0	0.0	0.0
Capital Outlay	0.0	0.0	0.0
Debt Service	0.0	0.0	0.0
Cost Allocation	0.0	0.0	0.0
Transfers	0.0	0.0	0.0
Expenditure Categories Total:	0.0	0.0	0.0
Non-Lapsing Authority from Prior Years	0.0	0.0	0.0
Administrative Adjustments	0.0	0.0	0.0
Capital Projects (Land, Buildings,Improvements)	0.0	0.0	0.0
Appropriated 27th Pay Roll	0.0	0.0	0.0
Legislative Fund Transfers	0.0	0.0	0.0
IT Project Transfers	0.0	0.0	0.0
Appropriated Expenditure Total:	0.0	0.0	0.0
Apppropriated FTE:	0.0	0.0	0.0
Non-Appropriated Expenditure			
Expenditure Categories	Actual FY 2021	Estimate FY 2022	Estimate FY 2023
Personal Services	0.0	0.0	0.0
Employee Related Expenses	0.0	0.0	0.0
Prof. And Outside Services	0.0	0.0	0.0
Travel - In State	0.0	0.0	0.0
Travel - Out of State	0.0	0.0	0.0
Food	0.0	0.0	0.0
Aid to Organizations and Individuals Other Operating Expenses	0.0	0.0	0.0
Equipment	0.0 0.0	0.0 0.0	0.0 0.0
Capital Outlay	0.0	0.0	0.0
Debt Service	0.0	0.0	0.0
Cost Allocation	0.0	0.0	0.0
Transfers	0.0	0.0	0.0
Expenditure Categories Total:	0.0	0.0	0.0
Cap Transfer due to Fund Balance	0.0	0.0	0.0
Residual Equity Transfer	0.0	0.0	0.0
Prior Commitments or Obligated Expenditures	0.0	0.0	0.0
Non Appropriated 27th Pay Roll	0.0	0.0	0.0
Non-Appropriated Expenditure Total:	0.0	0.0	0.0
Non-Apppropriated FTE:	0.0	0.0	0.0
•••			

Agency: Corporation Commission

Fund Description

OSPB:

A clearing account used for the payment of administrative expenditures not directly attributable to any one program, but associated with federal grant monies and other non-appropriated funds.

Age	ncy: Corporation Commission				
Арр	ropriated	FY 2021 Actual	FY 2022 Expd. Plan	FY 2023 Fund. Issue	FY 2023 Total Request
Cost	Center/Program:				
I	Administration	5,155.2	4,787.7	3,100.0	7,887.7
<u>.</u>	Hearings	2,116.2	2,198.3	0.0	2,198.3
;	Corporations	3,304.6	3,794.3	0.0	3,794.3
	Securities	4,711.0	4,663.2	0.0	4,663.2
	Railroad Safety	817.1	815.6	196.0	1,011.6
•	Utilities	6,162.3	6,662.6	0.0	6,662.6
}	Legal	1,674.9	2,052.1	0.0	2,052.1
)	Information Technology	2,707.0	2,975.9	0.0	2,975.9
		26,648.3	27,949.7	3,296.0	31,245.7
	Expenditure Categories				
	FTE	234.3	267.8	0.0	267.8
	Personal Services	15,718.7	16,788.1	2,314.0	19,102.1
	Employee Related Expenses	6,040.2	6,570.1	925.6	7,495.7
	Professional and Outside Services	1,099.6	801.1	0.0	801.1
	Travel In-State	141.8	224.0	0.0	224.0
	Travel Out of State	3.0	116.0	0.0	116.0
	Food	0.0	0.0	0.0	0.0
	Aid to Organizations and Individuals	0.0	0.0	0.0	0.0
	Other Operating Expenses	3,387.4	3,164.5	46.4	3,210.9
	Equipment	203.9	285.9	10.0	295.9
	Capital Outlay	0.0	0.0	0.0	0.0
	Debt Service	0.0	0.0	0.0	0.0
	Cost Allocation	0.0	0.0	0.0	0.0
	Transfers	53.7	0.0	0.0	0.0
	Expenditure Categories Total:	26,648.3	27,949.7	3,296.0	31,245.7

Age	ncy: Corporation Commission				
Non	-Appropriated	FY 2021 Actual	FY 2022 Expd. Plan	FY 2023 Fund. Issue	FY 2023 Total Request
Cost	Center/Program:				
1	Administration	81.6	77.4	0.0	77.4
5	Railroad Safety	1.3	32.3	0.0	32.3
6	Pipeline Safety	1,642.7	2,109.8	0.0	2,109.8
7	Utilities	19.2	0.0	0.0	0.0
		1,744.8	2,219.5	0.0	2,219.5
	Expenditure Categories				
	FTE	18.0	19.0	0.0	19.0
	Personal Services	1,217.9	1,263.6	0.0	1,263.6
	Employee Related Expenses	459.5	480.1	0.0	480.1
	Professional and Outside Services	1.8	2.7	0.0	2.7
	Travel In-State	79.9	155.4	0.0	155.4
	Travel Out of State	(17.6)	67.5	0.0	67.5
	Food	0.0	0.0	0.0	0.0
	Aid to Organizations and Individuals	0.0	0.0	0.0	0.0
	Other Operating Expenses	(72.1)	193.4	0.0	193.4
	Equipment	11.2	56.8	0.0	56.8
	Capital Outlay	0.0	0.0	0.0	0.0
	Debt Service	0.0	0.0	0.0	0.0
	Cost Allocation	0.0	0.0	0.0	0.0
	Transfers	64.2	0.0	0.0	0.0
	Expenditure Categories Total:	1,744.8	2,219.5	0.0	2,219.5

Agency: Corporation Commission				
			_	
Agency Total for All Funds:	28,393.1	30,169.2	3,296.0	33,465.2

Agency: Corporation Commission

Fund: AA1000 General Fund (Appropriated)

		FY 2021	FY 2022	FY 2023	FY 2023
		Actual	Expd. Plan	Fund. Issue	Total Request
Cost (Center/Program:				
1	Administration	12.7	15.1	0.0	15.1
5	Railroad Safety	634.3	608.0	196.0	804.0
		647.0	623.1	196.0	819.1
E	Expenditure Categories				
	FTE	6.2	6.2	0.0	6.2
	Personal Services	445.1	425.2	139.0	564.2
	Employee Related Expenses	186.3	182.8	55.6	238.4
	Professional and Outside Services	0.0	0.0	0.0	0.0
	Travel In-State	2.8	0.0	0.0	0.0
	Travel Out of State	0.1	0.0	0.0	0.0
	Food	0.0	0.0	0.0	0.0
	Aid to Organizations and Individuals	0.0	0.0	0.0	0.0
	Other Operating Expenses	12.7	15.1	1.4	16.5
	Equipment	0.0	0.0	0.0	0.0
	Capital Outlay	0.0	0.0	0.0	0.0
	Debt Service	0.0	0.0	0.0	0.0
	Cost Allocation	0.0	0.0	0.0	0.0
	Transfers	0.0	0.0	0.0	0.0
	Expenditure Categories Total:	647.0	623.1	196.0	819.1
Fund	Total:	647.0	623.1	196.0	819.1

Agency: Corporation Commission

Fund: CC2000 Federal Grants Fund (Non-Appropriated)

		FY 2021 Actual	FY 2022 Expd. Plan	FY 2023 Fund. Issue	FY 2023 Total Request
Cost	: Center/Program:				
1	Administration	81.1	77.4	0.0	77.4
5	Railroad Safety	1.3	32.3	0.0	32.3
6	Pipeline Safety	1,642.7	2,109.8	0.0	2,109.8
		1,725.1	2,219.5	0.0	2,219.5
	Expenditure Categories				
	FTE	18.0	19.0	0.0	19.0
	Personal Services	1,205.0	1,263.6	0.0	1,263.6
	Employee Related Expenses	458.3	480.1	0.0	480.1
	Professional and Outside Services	1.8	2.7	0.0	2.7
	Travel In-State	76.0	155.4	0.0	155.4
	Travel Out of State	(17.6)	67.5	0.0	67.5
	Food	0.0	0.0	0.0	0.0
	Aid to Organizations and Individuals	0.0	0.0	0.0	0.0
	Other Operating Expenses	(73.8)	193.4	0.0	193.4
	Equipment	11.2	56.8	0.0	56.8
	Capital Outlay	0.0	0.0	0.0	0.0
	Debt Service	0.0	0.0	0.0	0.0
	Cost Allocation	0.0	0.0	0.0	0.0
	Transfers	64.2	0.0	0.0	0.0
	Expenditure Categories Total:	1,725.1	2,219.5	0.0	2,219.5
Fun	d Total:	1,725.1	2,219.5	0.0	2,219.5

Agency: Corporation Commission

Fund: CC2076 Utility Siting Fund (Non-Appropriated)

		FY 2021 Actual	FY 2022 Expd. Plan	FY 2023 Fund. Issue	FY 2023 Total Request
Cost	Center/Program:				
7	Utilities	19.2	0.0	0.0	0.0
		19.2	0.0	0.0	0.0
	Expenditure Categories				
	Personal Services	12.9	0.0	0.0	0.0
	Employee Related Expenses	1.2	0.0	0.0	0.0
	Professional and Outside Services	0.0	0.0	0.0	0.0
	Travel In-State	3.9	0.0	0.0	0.0
	Travel Out of State	0.0	0.0	0.0	0.0
	Food	0.0	0.0	0.0	0.0
	Aid to Organizations and Individuals	0.0	0.0	0.0	0.0
	Other Operating Expenses	1.2	0.0	0.0	0.0
	Equipment	0.0	0.0	0.0	0.0
	Capital Outlay	0.0	0.0	0.0	0.0
	Debt Service	0.0	0.0	0.0	0.0
	Cost Allocation	0.0	0.0	0.0	0.0
	Transfers	0.0	0.0	0.0	0.0
	Expenditure Categories Total:	19.2	0.0	0.0	0.0
Fun	d Total:	19.2	0.0	0.0	0.0

Agency: Corporation Commission

Fund: CC2172 Utility Regulation Revolving (Appropriated)

		FY 2021 Actual	FY 2022 Expd. Plan	FY 2023 Fund. Issue	FY 2023 Total Request
Cost	Center/Program:				
1	Administration	3,712.6	3,498.5	3,100.0	6,598.5
2	Hearings	2,116.2	2,198.3	0.0	2,198.3
5	Railroad Safety	182.8	207.6	0.0	207.6
7	Utilities	6,162.3	6,662.6	0.0	6,662.6
8	Legal	1,674.9	2,052.1	0.0	2,052.1
		13,848.8	14,619.1	3,100.0	17,719.1
	Expenditure Categories				
	FTE	112.1	130.6	0.0	130.6
	Personal Services	8,347.8	9,064.8	2,175.0	11,239.8
	Employee Related Expenses	3,152.0	3,496.4	870.0	4,366.4
	Professional and Outside Services	811.3	517.2	0.0	517.2
	Travel In-State	124.9	198.0	0.0	198.0
	Travel Out of State	2.9	99.5	0.0	99.5
	Food	0.0	0.0	0.0	0.0
	Aid to Organizations and Individuals	0.0	0.0	0.0	0.0
	Other Operating Expenses	1,303.3	1,228.2	45.0	1,273.2
	Equipment	52.9	15.0	10.0	25.0
	Capital Outlay	0.0	0.0	0.0	0.0
	Debt Service	0.0	0.0	0.0	0.0
	Cost Allocation	0.0	0.0	0.0	0.0
	Transfers	53.7	0.0	0.0	0.0
	Expenditure Categories Total:	13,848.8	14,619.1	3,100.0	17,719.1
Fun	d Total:	13,848.8	14,619.1	3,100.0	17,719.1

Agency: Corporation Commission

Fund: CC2264 Securities Regulatory & Enforcement (Appropriated)

		FY 2021 Actual	FY 2022 Expd. Plan	FY 2023 Fund. Issue	FY 2023 Total Request
Cost	t Center/Program:				
1	Administration	928.1	1,130.1	0.0	1,130.1
4	Securities	4,032.8	4,005.2	0.0	4,005.2
9	Information Technology	101.2	0.0	0.0	0.0
		5,062.1	5,135.3	0.0	5,135.3
	Expenditure Categories				
	FTE	40.0	43.0	0.0	43.0
	Personal Services	3,076.2	3,168.3	0.0	3,168.3
	Employee Related Expenses	1,144.9	1,222.5	0.0	1,222.5
	Professional and Outside Services	191.0	74.4	0.0	74.4
	Travel In-State	14.1	22.0	0.0	22.0
	Travel Out of State	0.0	13.0	0.0	13.0
	Food	0.0	0.0	0.0	0.0
	Aid to Organizations and Individuals	0.0	0.0	0.0	0.0
	Other Operating Expenses	633.3	635.1	0.0	635.1
	Equipment	2.6	0.0	0.0	0.0
	Capital Outlay	0.0	0.0	0.0	0.0
	Debt Service	0.0	0.0	0.0	0.0
	Cost Allocation	0.0	0.0	0.0	0.0
	Transfers	0.0	0.0	0.0	0.0
	Expenditure Categories Total:	5,062.1	5,135.3	0.0	5,135.3
Fur	nd Total:	5,062.1	5,135.3	0.0	5,135.3

Agency: Corporation Commission

Fund: CC2333 Public Access Fund (Appropriated)

		FY 2021 Actual	FY 2022 Expd. Plan	FY 2023 Fund. Issue	FY 2023 Total Request
Cost	Center/Program:				
1	Administration	444.7	79.9	0.0	79.9
3	Corporations	3,267.8	3,743.6	0.0	3,743.6
9	Information Technology	2,605.8	2,975.9	0.0	2,975.9
	<u> </u>	6,318.3	6,799.4	0.0	6,799.4
	Expenditure Categories				
	FTE	65.0	76.0	0.0	76.0
	Personal Services	3,359.7	3,624.4	0.0	3,624.4
	Employee Related Expenses	1,332.5	1,465.1	0.0	1,465.1
	Professional and Outside Services	97.3	209.5	0.0	209.5
	Travel In-State	0.0	4.0	0.0	4.0
	Travel Out of State	0.0	3.5	0.0	3.5
	Food	0.0	0.0	0.0	0.0
	Aid to Organizations and Individuals	0.0	0.0	0.0	0.0
	Other Operating Expenses	1,380.4	1,222.0	0.0	1,222.0
	Equipment	148.4	270.9	0.0	270.9
	Capital Outlay	0.0	0.0	0.0	0.0
	Debt Service	0.0	0.0	0.0	0.0
	Cost Allocation	0.0	0.0	0.0	0.0
	Transfers	0.0	0.0	0.0	0.0
	Expenditure Categories Total:	6,318.3	6,799.4	0.0	6,799.4
Fund	d Total:	6,318.3	6,799.4	0.0	6,799.4

Agency: Corporation Commission

Fund: CC2404 Securities Investment Management Fund (Appropriated)

		FY 2021 Actual	FY 2022 Expd. Plan	FY 2023 Fund. Issue	FY 2023 Total Request
Cost	Center/Program:				
1	Administration	57.1	63.6	0.0	63.6
4	Securities	678.2	658.0	0.0	658.0
		735.3	721.6	0.0	721.6
	Expenditure Categories				
	FTE	10.0	11.0	0.0	11.0
	Personal Services	469.0	476.8	0.0	476.8
	Employee Related Expenses	208.6	181.2	0.0	181.2
	Professional and Outside Services	0.0	0.0	0.0	0.0
	Travel In-State	0.0	0.0	0.0	0.0
	Travel Out of State	0.0	0.0	0.0	0.0
	Food	0.0	0.0	0.0	0.0
	Aid to Organizations and Individuals	0.0	0.0	0.0	0.0
	Other Operating Expenses	57.7	63.6	0.0	63.6
	Equipment	0.0	0.0	0.0	0.0
	Capital Outlay	0.0	0.0	0.0	0.0
	Debt Service	0.0	0.0	0.0	0.0
	Cost Allocation	0.0	0.0	0.0	0.0
	Transfers	0.0	0.0	0.0	0.0
	Expenditure Categories Total:	735.3	721.6	0.0	721.6
Fun	d Total:	735.3	721.6	0.0	721.6

Agency: Corporation Commission

Fund: CC2500 IGA and ISA Fund (Non-Appropriated)

		FY 2021 Actual	FY 2022 Expd. Plan	FY 2023 Fund. Issue	FY 2023 Total Request
Cos	et Center/Program:				
1	Administration	0.5	0.0	0.0	0.0
		0.5	0.0	0.0	0.0
	Expenditure Categories				
	Personal Services	0.0	0.0	0.0	0.0
	Employee Related Expenses	0.0	0.0	0.0	0.0
	Professional and Outside Services	0.0	0.0	0.0	0.0
	Travel In-State	0.0	0.0	0.0	0.0
	Travel Out of State	0.0	0.0	0.0	0.0
	Food	0.0	0.0	0.0	0.0
	Aid to Organizations and Individuals	0.0	0.0	0.0	0.0
	Other Operating Expenses	0.5	0.0	0.0	0.0
	Equipment	0.0	0.0	0.0	0.0
	Capital Outlay	0.0	0.0	0.0	0.0
	Debt Service	0.0	0.0	0.0	0.0
	Cost Allocation	0.0	0.0	0.0	0.0
	Transfers	0.0	0.0	0.0	0.0
	Expenditure Categories Total:	0.5	0.0	0.0	0.0
Fur	nd Total:	0.5	0.0	0.0	0.0

Agency: Corporation Commission

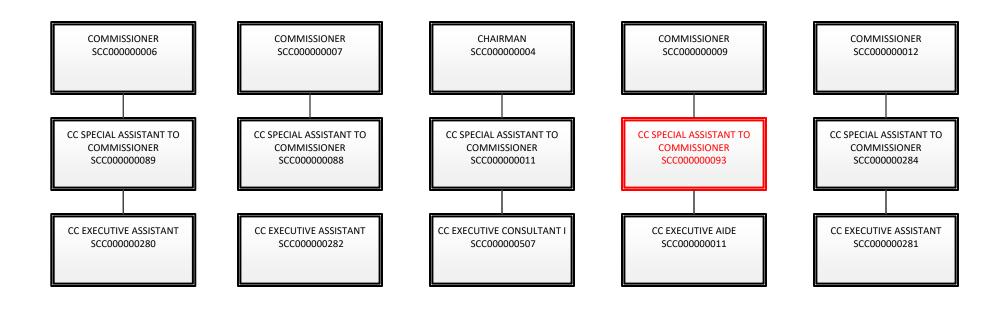
Fund: CC3043 Arizona Arts Trust Fund (Appropriated)

		FY 2021 Actual	FY 2022 Expd. Plan	FY 2023 Fund. Issue	FY 2023 Total Request
Cost	Center/Program:				
1	Administration	0.0	0.5	0.0	0.5
3	Corporations	36.8	50.7	0.0	50.7
		36.8	51.2	0.0	51.2
	Expenditure Categories				
	FTE	1.0	1.0	0.0	1.0
	Personal Services	20.9	28.6	0.0	28.6
	Employee Related Expenses	15.9	22.1	0.0	22.1
	Professional and Outside Services	0.0	0.0	0.0	0.0
	Travel In-State	0.0	0.0	0.0	0.0
	Travel Out of State	0.0	0.0	0.0	0.0
	Food	0.0	0.0	0.0	0.0
	Aid to Organizations and Individuals	0.0	0.0	0.0	0.0
	Other Operating Expenses	0.0	0.5	0.0	0.5
	Equipment	0.0	0.0	0.0	0.0
	Capital Outlay	0.0	0.0	0.0	0.0
	Debt Service	0.0	0.0	0.0	0.0
	Cost Allocation	0.0	0.0	0.0	0.0
	Transfers	0.0	0.0	0.0	0.0
	Expenditure Categories Total:	36.8	51.2	0.0	51.2
Fun	d Total:	36.8	51.2	0.0	51.2

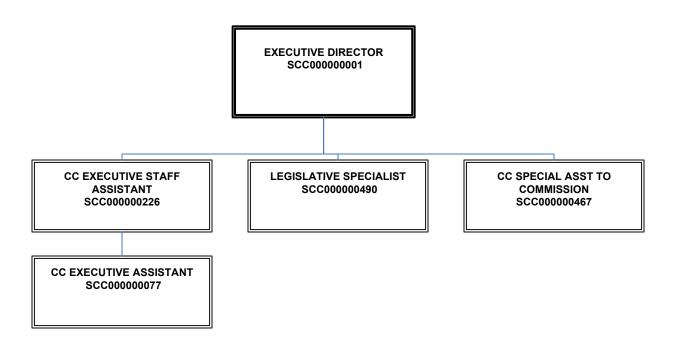
Agency:		Corporation Commission
Fund:	CC3043	Arizona Arts Trust Fund (Appropriated)

	FY 2021	FY 2022	FY 2023	FY 2023
	Actual	Expd. Plan	Fund. Issue	Total Request
Agency Total for Selected Funds	28,393.1	30,169.2	3,296.0	33,465.2

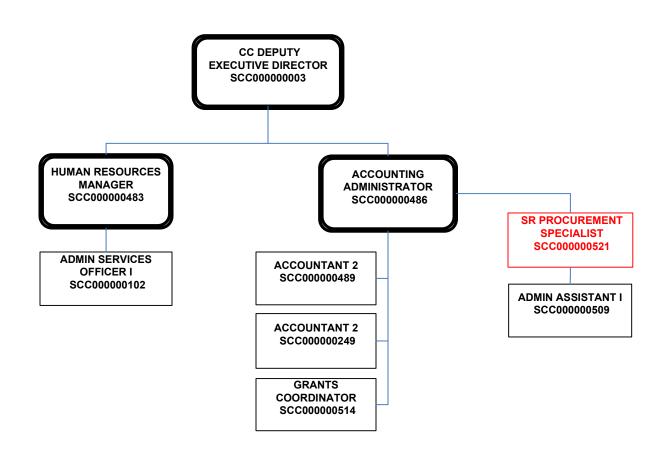
ARIZONA CORPORATION COMMISSION Commissioner Offices



ARIZONA CORPORATION COMMISSION EXECUTIVE DIRECTOR



ARIZONA CORPORATION COMMISISON Administrative Services Division



Program Summary of Expenditures and Budget Request

Agency: Corporation Commission
Program: Administration

Progr	am: Administration				
		FY 2021 Actual	FY 2022 Expd. Plan	FY 2023 Fund. Issue	FY 2023 Total Reques
Progr	am Summary				
l-1	Administration	5,236.8	4,865.1	3,100.0	7,965.1
	Program Summary Total:	5,236.8	4,865.1	3,100.0	7,965.1
Exper	diture Categories				
0000	FTE Positions	28.0	29.0	0.0	29.0
000	Personal Services	2,204.8	2,204.6	2,175.0	4,379.6
5100	Employee Related Expenses	981.9	1,004.6	870.0	1,874.6
200	Professional and Outside Services	0.1	0.0	0.0	0.0
500	Travel In-State	5.2	40.5	0.0	40.5
600	Travel Out of State	2.7	51.0	0.0	51.0
700	Food	0.0	0.0	0.0	0.0
800	Aid to Organizations and Individuals	0.0	0.0	0.0	0.0
000	Other Operating Expenses	1,946.5	1,564.4	45.0	1,609.4
000	Equipment	1.5	0.0	10.0	10.0
3100	Capital Outlay	0.0	0.0	0.0	0.0
8600	Debt Service	0.0	0.0	0.0	0.0
9000	Cost Allocation	0.0	0.0	0.0	0.0
100	Transfers	94.1	0.0	0.0	0.0
	Expenditure Categories Total:	5,236.8	4,865.1	3,100.0	7,965.1
Fund	Source				
	priated Funds				
	00-A General Fund (Appropriated)	12.7	15.1	0.0	15.1
	72-A Utility Regulation Revolving (Appropriated)	3,712.6	3,498.5	3,100.0	6,598.5
	54-A Securities Regulatory & Enforcement (Appropriate	928.1	1,130.1	0.0	1,130.1
	33-A Public Access Fund (Appropriated)	444.7	79.9	0.0	79.9
	04-A Securities Investment Management Fund (Approp	57.1	63.6	0.0	63.6
CC304	43-A Arizona Arts Trust Fund (Appropriated)	0.0	0.5	0.0	0.5
lon-A	ppropriated Funds	5,155.2	4,787.7	3,100.0	7,887.7
	00-N Federal Grants Fund (Non-Appropriated)	81.1	77.4	0.0	77.4
	00-N IGA and ISA Fund (Non-Appropriated)	0.5	77. 4 0.0	0.0	0.0
ددکا	- Ton and ton I and (Non-Appropriated)	81.6	77.4	0.0	77.4
	Fund Source Total:	5,236.8	4,865.1	3,100.0	7,965.1
	runa Source Total:	3,230.0	7,003.1	3,100.0	7,303.1

Agency:	Corporation Commission					
Program:	Administration					
		_	FY 2021 Actual	FY 2022 Expd. Plan	FY 2023 Fund. Issue	FY 2023 Total Request
Fund:	AA1000-A General Fund (Appropriate	ed)				
Program E	xpenditures					
CC	OST CENTER/PROGRAM BUDGET UNIT					
1-1 Adı	ministration		12.7	15.1	0.0	15.1
		Total	12.7	15.1	0.0	15.1
Appropriat	ted Funding					
Expenditure	e Categories					
	Personal Services		0.0	0.0	0.0	0.0
	Employee Related Expenses		0.0	0.0	0.0	0.0
	Professional and Outside Services		0.0	0.0	0.0	0.0
	Travel In-State		0.0	0.0	0.0	0.0
	Travel Out of State		0.0	0.0	0.0	0.0
	Food		0.0	0.0	0.0	0.0
	Aid to Organizations and Individuals		0.0	0.0	0.0	0.0
	Other Operating Expenses		12.7	15.1	0.0	15.1
	Equipment		0.0	0.0	0.0	0.0
	Capital Outlay		0.0	0.0	0.0	0.0
	Debt Service		0.0	0.0	0.0	0.0
	Cost Allocation		0.0	0.0	0.0	0.0
	Transfers		0.0	0.0	0.0	0.0
xpenditure	e Categories Total:		12.7	15.1	0.0	15.1
und AA100	00-A Total:	•	12.7	15.1	0.0	15.1

Agency:	Corporation Commission				
Program:	Administration				
		FY 2021 Actual	FY 2022 Expd. Plan	FY 2023 Fund. Issue	FY 2023 Total Request
Fund: CC2000-	N Federal Grants Fund (Non-Ap	propriated)			
Program Expenditure	es				
COST CENTI	ER/PROGRAM BUDGET UNIT				
1-1 Administration	l	81.1	77.4	0.0	77.4
	To	otal 81.1	77.4	0.0	77.4
Non-Appropriated Fu	ınding				
Expenditure Categorie	es				
FTE Positions		1.0	1.0	0.0	1.0
Personal S	ervices	28.0	56.1	0.0	56.1
Employee	Related Expenses	12.5	21.3	0.0	21.3
Professiona	al and Outside Services	0.0	0.0	0.0	0.0
Travel In-S	State	0.0	0.0	0.0	0.0
Travel Out	of State	0.0	0.0	0.0	0.0
Food		0.0	0.0	0.0	0.0
Aid to Orga	anizations and Individuals	0.0	0.0	0.0	0.0
Other Ope	rating Expenses	0.2	0.0	0.0	0.0
Equipment	:	0.0	0.0	0.0	0.0
Capital Out	tlay	0.0	0.0	0.0	0.0
Debt Servi	ce	0.0	0.0	0.0	0.0
Cost Alloca	ation	0.0	0.0	0.0	0.0
Transfers		40.4	0.0	0.0	0.0
Expenditure Categorie	es Total:	81.1	77.4	0.0	77.4
Fund CC2000-N Total:	:	81.1	77.4	0.0	77.4

Agency:		Corporation Commission					
Program	1:	Administration					
				FY 2021 Actual	FY 2022 Expd. Plan	FY 2023 Fund. Issue	FY 2023 Total Request
Fund:	CC2172-A	Utility Regulation Revolvin	ıg (Appr	opriated)			
Program	n Expenditures						
	COST CENTER	PROGRAM BUDGET UNIT					
1-1	Administration			3,712.6	3,498.5	3,100.0	6,598.5
			Total	3,712.6	3,498.5	3,100.0	6,598.5
Appropr	riated Funding						
Expendit	ure Categories	-					
F	FTE Positions			22.0	23.0	0.0	23.0
	Personal Serv	ices		1,750.0	1,671.7	2,175.0	3,846.7
	Employee Rel	ated Expenses		819.3	815.2	870.0	1,685.2
	Professional a	and Outside Services		(0.1)	0.0	0.0	0.0
	Travel In-Stat	:e		5.2	39.5	0.0	39.5
	Travel Out of	State		2.7	50.0	0.0	50.0
	Food			0.0	0.0	0.0	0.0
	Aid to Organia	zations and Individuals		0.0	0.0	0.0	0.0
	Other Operati	ing Expenses		1,081.1	922.1	45.0	967.1
	Equipment			0.7	0.0	10.0	10.0
	Capital Outlay	1		0.0	0.0	0.0	0.0
	Debt Service			0.0	0.0	0.0	0.0
	Cost Allocatio	n		0.0	0.0	0.0	0.0
	Transfers			53.7	0.0	0.0	0.0
Expendit	ure Categories	Total:		3,712.6	3,498.5	3,100.0	6,598.5
Fund CC	2172-A Total:			3,712.6	3,498.5	3,100.0	6,598.5

Agency:		Corporation Commission					
Program	n:	Administration					
				FY 2021 Actual	FY 2022 Expd. Plan	FY 2023 Fund. Issue	FY 2023 Total Request
Fund:	CC2264-A	Securities Regulatory & E	nforcem	ent (Appropriat	ted)		
Program	n Expenditures						
	COST CENTER	PROGRAM BUDGET UNIT					
1-1	Administration			928.1	1,130.1	0.0	1,130.1
			Total	928.1	1,130.1	0.0	1,130.1
Appropr	riated Funding						
Expendit	ure Categories						
F	TE Positions			5.0	5.0	0.0	5.0
	Personal Serv	rices		426.8	476.8	0.0	476.8
	Employee Rel	ated Expenses		150.1	168.1	0.0	168.1
	Professional a	and Outside Services		0.2	0.0	0.0	0.0
	Travel In-Stat	te		0.0	1.0	0.0	1.0
	Travel Out of	State		0.0	1.0	0.0	1.0
	Food			0.0	0.0	0.0	0.0
	Aid to Organi	zations and Individuals		0.0	0.0	0.0	0.0
	Other Operati	ing Expenses		350.2	483.2	0.0	483.2
	Equipment			0.8	0.0	0.0	0.0
	Capital Outlay	/		0.0	0.0	0.0	0.0
	Debt Service			0.0	0.0	0.0	0.0
	Cost Allocatio	n		0.0	0.0	0.0	0.0
	Transfers			0.0	0.0	0.0	0.0
Expendit	ure Categories	Total:		928.1	1,130.1	0.0	1,130.1
Fund CC	2264-A Total:			928.1	1,130.1	0.0	1,130.1

Agency: Corp	oration Commission				
Program: Admi	nistration				
	_	FY 2021 Actual	FY 2022 Expd. Plan	FY 2023 Fund. Issue	FY 2023 Total Request
Fund: CC2333-A Publi	c Access Fund (Appropriated)				
Program Expenditures					
COST CENTER/PROC	RAM BUDGET UNIT				
-1 Administration	_	444.7	79.9	0.0	79.9
	Total	444.7	79.9	0.0	79.9
Appropriated Funding					
xpenditure Categories					
Personal Services		0.0	0.0	0.0	0.0
Employee Related E	xpenses	0.0	0.0	0.0	0.0
Professional and Ou	tside Services	0.0	0.0	0.0	0.0
Travel In-State		0.0	0.0	0.0	0.0
Travel Out of State		0.0	0.0	0.0	0.0
Food		0.0	0.0	0.0	0.0
Aid to Organizations		0.0	0.0	0.0	0.0
Other Operating Exp	penses	444.7	79.9	0.0	79.9
Equipment		0.0	0.0	0.0	0.0
Capital Outlay		0.0	0.0	0.0	0.0
Debt Service		0.0	0.0	0.0	0.0
Cost Allocation		0.0	0.0	0.0	0.0
Transfers		0.0	0.0	0.0	0.0
xpenditure Categories Total:	_	444.7	79.9	0.0	79.9
und CC2333-A Total:	_	444.7	79.9	0.0	79.9

Agency:	;	Corporation Commission					
Program	n:	Administration					
			_	FY 2021 Actual	FY 2022 Expd. Plan	FY 2023 Fund. Issue	FY 2023 Total Request
Fund:	CC2404-A	Securities Investment Mar	nagemen	t Fund (Approր	oriated)		
Progran	n Expenditures						
	COST CENTER	R/PROGRAM BUDGET UNIT					
1-1	Administration			57.1	63.6	0.0	63.6
			Total	57.1	63.6	0.0	63.6
Appropr	riated Funding						
Expendit	ture Categories						
	Personal Ser	vices		0.0	0.0	0.0	0.0
	Employee Re	elated Expenses		0.0	0.0	0.0	0.0
	Professional	and Outside Services		0.0	0.0	0.0	0.0
	Travel In-Sta	ate		0.0	0.0	0.0	0.0
	Travel Out o	f State		0.0	0.0	0.0	0.0
	Food			0.0	0.0	0.0	0.0
	-	izations and Individuals		0.0	0.0	0.0	0.0
	•	ting Expenses		57.1	63.6	0.0	63.6
	Equipment			0.0	0.0	0.0	0.0
	Capital Outla			0.0	0.0	0.0	0.0
	Debt Service			0.0	0.0	0.0	0.0
	Cost Allocation	on		0.0	0.0	0.0	0.0
	Transfers			0.0	0.0	0.0	0.0
Expendit	ture Categories	Total:	_	57.1	63.6	0.0	63.6
Fund CC	2404-A Total:		_	57.1	63.6	0.0	63.6

Agency:	Corporation Commission					
Program:	Administration					
			FY 2021 Actual	FY 2022 Expd. Plan	FY 2023 Fund. Issue	FY 2023 Total Request
Fund:	CC2500-N IGA and ISA Fund (Non-Ap	opropriat	ed)			
Program E	Expenditures					
CO	OST CENTER/PROGRAM BUDGET UNIT					
1-1 Ad	ministration		0.5	0.0	0.0	0.0
		Total	0.5	0.0	0.0	0.0
Non-Appro	opriated Funding					
Expenditure	e Categories					
	Personal Services		0.0	0.0	0.0	0.0
	Employee Related Expenses		0.0	0.0	0.0	0.0
	Professional and Outside Services		0.0	0.0	0.0	0.0
	Travel In-State		0.0	0.0	0.0	0.0
	Travel Out of State		0.0	0.0	0.0	0.0
	Food		0.0	0.0	0.0	0.0
	Aid to Organizations and Individuals		0.0	0.0	0.0	0.0
	Other Operating Expenses		0.5	0.0	0.0	0.0
	Equipment		0.0	0.0	0.0	0.0
	Capital Outlay		0.0	0.0	0.0	0.0
	Debt Service		0.0 0.0	0.0	0.0	0.0 0.0
	Cost Allocation		0.0	0.0 0.0	0.0 0.0	0.0
	Transfers		0.0	0.0	0.0	0.0
Expenditure	e Categories Total:	_	0.5	0.0	0.0	0.0
und CC25	00-N Total:		0.5	0.0	0.0	0.0

Agency:	Corporation Commission				
Program:	Administration				
		FY 2021	FY 2022	FY 2023	FY 2023
		Actual	Expd. Plan	Fund. Issue	Total Reques
Fund: CC304	43-A Arizona Arts Trust Fund (Appropr	riated)			
Program Expendit	ures				
COST CEN	NTER/PROGRAM BUDGET UNIT				
I-1 Administrat	ion	0.0	0.5	0.0	0.
	Total	0.0	0.5	0.0	0.
Appropriated Fund	ling				
Expenditure Catego	pries				
Persona	I Services	0.0	0.0	0.0	0.0
Employe	ee Related Expenses	0.0	0.0	0.0	0.0
	onal and Outside Services	0.0	0.0	0.0	0.0
Travel I		0.0	0.0	0.0	0.0
	Out of State	0.0	0.0	0.0	0.0
Food		0.0	0.0	0.0	0.0
	rganizations and Individuals	0.0	0.0	0.0	0.0
	perating Expenses	0.0	0.5	0.0	0.5
Equipme		0.0	0.0	0.0	0.0
Capital (•	0.0 0.0	0.0 0.0	0.0 0.0	0.0
Debt Se		0.0	0.0	0.0	0.0
Cost Allo Transfer		0.0	0.0	0.0	0.0
i ranstei	5	0.0	0.0	0.0	0.0
xpenditure Catego	ories Total:	0.0	0.5	0.0	0.5
Fund CC3043-A Tot	al:	0.0	0.5	0.0	0.5
Program 1 Total:		5,236.8	4,865.1	3,100.0	7,965.1

Agency: Corporation Commission
Program: Administration

riog	Administration					
		FY 2021	FY 2022	FY 2023	FY 2023	
Exper	nditure Categories	Actual	Expd. Plan	Fund. Issue	Total Reques	
0000	FTE	28.0	29.0	0.0	29.0	
6000	Personal Services	2,204.8	2,204.6	2,175.0	4,379.6	
6100	Employee Related Expenses	981.9	1,004.6	870.0	1,874.6	
6200	Professional and Outside Services	0.1	0.0	0.0	0.0	
6500	Travel In-State	5.2	40.5	0.0	40.5	
6600	Travel Out of State	2.7	51.0	0.0	51.0	
6700	Food	0.0	0.0	0.0	0.0	
6800	Aid to Organizations and Individuals	0.0	0.0	0.0	0.0	
7000	Other Operating Expenses	1,946.5	1,564.4	45.0	1,609.4	
8000	Equipment	1.5	0.0	10.0	10.0	
8100	Capital Outlay	0.0	0.0	0.0	0.0	
8600	Debt Service	0.0	0.0	0.0	0.0	
9000	Cost Allocation	0.0	0.0	0.0	0.0	
9100	Transfers	94.1	0.0	0.0	0.0	
	Expenditure Categories Total:	5,236.8	4,865.1	3,100.0	7,965.1	
Fund	Source					
Appro	priated Funds					
AA10	00-A General Fund (Appropriated)	12.7	15.1	0.0	15.1	
CC21	72-A Utility Regulation Revolving (Appropriated)	3,712.6	3,498.5	3,100.0	6,598.5	
CC22	64-A Securities Regulatory & Enforcement (Appropriate	928.1	1,130.1	0.0	1,130.1	
CC23	33-A Public Access Fund (Appropriated)	444.7	79.9	0.0	79.9	
CC24	04-A Securities Investment Management Fund (Approp	57.1	63.6	0.0	63.6	
CC30	43-A Arizona Arts Trust Fund (Appropriated)	0.0	0.5	0.0	0.5	
		5,155.2	4,787.7	3,100.0	7,887.7	
Non-A	propriated Funds	•	·	•	•	
	00-N Federal Grants Fund (Non-Appropriated)	81.1	77.4	0.0	77.4	
	00-N IGA and ISA Fund (Non-Appropriated)	0.5	0.0	0.0	0.0	
	<u> </u>	81.6	77.4	0.0	77.4	
	Fund Source Total:	5,236.8	4,865.1	3,100.0	7,965.1	

		FY 2021	FY 2022	FY 2023	FY 2023
		Actual	Expd. Plan	Fund. Issue	Total Reque
ogram:	Administration				
Fund:	AA1000-A General Fund				
Appropr	iated				
6000	Personal Services	0.0	0.0	0.0	0
6100	Employee Related Expenses	0.0	0.0	0.0	C
6200	Professional and Outside Services	0.0	0.0	0.0	C
6500	Travel In-State	0.0	0.0	0.0	C
6600	Travel Out of State	0.0	0.0	0.0	C
6700	Food	0.0	0.0	0.0	(
6800	Aid to Organizations and Individuals	0.0	0.0	0.0	(
7000	Other Operating Expenses	12.7	15.1	0.0	15
8000	Equipment	0.0	0.0	0.0	(
8100	Capital Outlay	0.0	0.0	0.0	(
8600	Debt Service	0.0	0.0	0.0	(
9000	Cost Allocation	0.0	0.0	0.0	(
9100	Transfers	0.0	0.0	0.0	(
Appro	priated Total:	12.7	15.1	0.0	1
Fund Total	:	12.7	15.1	0.0	1.
Fund:	CC2000-N Federal Grants Fund				
Non-App	propriated				
0000	FTE	1.0	1.0	0.0	1
6000	Personal Services	28.0	56.1	0.0	56
6100	Employee Related Expenses	12.5	21.3	0.0	21
6200	Professional and Outside Services	0.0	0.0	0.0	(
6500	Travel In-State	0.0	0.0	0.0	(
6600	Travel Out of State	0.0	0.0	0.0	(
6700	Food	0.0	0.0	0.0	(
6800	Aid to Organizations and Individuals	0.0	0.0	0.0	(
7000	Other Operating Expenses	0.2	0.0	0.0	(
8000	Equipment	0.0	0.0	0.0	C
8100	Capital Outlay	0.0	0.0	0.0	(

		FY 2021	FY 2022	FY 2023	FY 2023
		Actual	Expd. Plan	Fund. Issue	Total Reque
ogram:	Administration				
Fund:	CC2000-N Federal Grants Fund				
Non-App	propriated				
8600	Debt Service	0.0	0.0	0.0	(
9000	Cost Allocation	0.0	0.0	0.0	(
9100	Transfers	40.4	0.0	0.0	(
Non-A	ppropriated Total:	81.1	77.4	0.0	7
Fund Total	:	81.1	77.4	0.0	7
Fund:	CC2172-A Utility Regulation Revolving				
Appropr	iated				
0000	FTE	22.0	23.0	0.0	2:
6000	Personal Services	1,750.0	1,671.7	2,175.0	3,846
6100	Employee Related Expenses	819.3	815.2	870.0	1,68
6200	Professional and Outside Services	(0.1)	0.0	0.0	(
6500	Travel In-State	5.2	39.5	0.0	39
6600	Travel Out of State	2.7	50.0	0.0	50
6700	Food	0.0	0.0	0.0	(
6800	Aid to Organizations and Individuals	0.0	0.0	0.0	(
7000	Other Operating Expenses	1,081.1	922.1	45.0	967
8000	Equipment	0.7	0.0	10.0	10
8100	Capital Outlay	0.0	0.0	0.0	(
8600	Debt Service	0.0	0.0	0.0	(
9000	Cost Allocation	0.0	0.0	0.0	(
9100	Transfers	53.7	0.0	0.0	(
Appro	priated Total:	3,712.6	3,498.5	3,100.0	6,59
Fund Total	:	3,712.6	3,498.5	3,100.0	6,59
Fund:	CC2264-A Securities Regulatory & Enfo	orcement			
Appropr	iated				
0000	FTE	5.0	5.0	0.0	Ţ
6000	Personal Services	426.8	476.8	0.0	476
6100	Employee Related Expenses	150.1	168.1	0.0	168

		FY 2021	FY 2022	FY 2023 Fund. Issue	FY 2023
		Actual	Expd. Plan	runa. Issue	Total Reque
ogram:	Administration				
Fund:	CC2264-A Securities Regulatory & Enf	orcement			
Appropr	iated				
6200	Professional and Outside Services	0.2	0.0	0.0	0
6500	Travel In-State	0.0	1.0	0.0	1
6600	Travel Out of State	0.0	1.0	0.0	1
6700	Food	0.0	0.0	0.0	C
6800	Aid to Organizations and Individuals	0.0	0.0	0.0	C
7000	Other Operating Expenses	350.2	483.2	0.0	483
8000	Equipment	0.8	0.0	0.0	(
8100	Capital Outlay	0.0	0.0	0.0	(
8600	Debt Service	0.0	0.0	0.0	(
9000	Cost Allocation	0.0	0.0	0.0	(
9100	Transfers	0.0	0.0	0.0	(
Appropriated Total:		928.1	1,130.1	0.0	1,130
Fund Total	:	928.1	1,130.1	0.0	1,130
Fund:	CC2333-A Public Access Fund				
Appropr	iated				
6000	Personal Services	0.0	0.0	0.0	(
6100	Employee Related Expenses	0.0	0.0	0.0	(
6200	Professional and Outside Services	0.0	0.0	0.0	(
6500	Travel In-State	0.0	0.0	0.0	(
6600	Travel Out of State	0.0	0.0	0.0	(
6700	Food	0.0	0.0	0.0	(
6800	Aid to Organizations and Individuals	0.0	0.0	0.0	(
7000	Other Operating Expenses	444.7	79.9	0.0	79
8000	Equipment	0.0	0.0	0.0	(
8100	Capital Outlay	0.0	0.0	0.0	(
8600	Debt Service	0.0	0.0	0.0	(
9000	Cost Allocation	0.0	0.0	0.0	(
					(

jency:	Corporation Commission				
		FY 2021 Actual	FY 2022 Expd. Plan	FY 2023 Fund. Issue	FY 2023 Total Reque
		Actual	Expu. i iuii	Tunu. 133uc	Total Reque
ogram:	Administration				
Fund:	CC2333-A Public Access Fund				
Appropr	iated				
Appro	priated Total:	444.7	79.9	0.0	79
Fund Total	:	444.7	79.9	0.0	79
Fund:	CC2404-A Securities Investment Mana	gement Fund			ĺ
Appropr	iated				,
6000	Personal Services	0.0	0.0	0.0	0
6100	Employee Related Expenses	0.0	0.0	0.0	C
6200	Professional and Outside Services	0.0	0.0	0.0	C
6500	Travel In-State	0.0	0.0	0.0	C
6600	Travel Out of State	0.0	0.0	0.0	C
6700	Food	0.0	0.0	0.0	C
6800	Aid to Organizations and Individuals	0.0	0.0	0.0	C
7000	Other Operating Expenses	57.1	63.6	0.0	63
8000	Equipment	0.0	0.0	0.0	C
8100	Capital Outlay	0.0	0.0	0.0	(
8600	Debt Service	0.0	0.0	0.0	C
9000	Cost Allocation	0.0	0.0	0.0	(
9100	Transfers	0.0	0.0	0.0	C
Appro	priated Total:	57.1	63.6	0.0	63
Fund Total		57.1	63.6	0.0	63
Fund:	CC2500-N IGA and ISA Fund				
Non-App	propriated				
6000	Personal Services	0.0	0.0	0.0	0
6100	Employee Related Expenses	0.0	0.0	0.0	0
6200	Professional and Outside Services	0.0	0.0	0.0	0
6500	Travel In-State	0.0	0.0	0.0	0
6600	Travel Out of State	0.0	0.0	0.0	0

Date Printed: 8/24/2021 8:39:07 AM

All dollars are presented in thousands (not FTE).

		FY 2021	FY 2022	FY 2023	FY 2023
		Actual	Expd. Plan	Fund. Issue	Total Reque
rogram:	Administration				
Fund:	CC2500-N IGA and ISA Fund				
Non-App	propriated				
6700	Food	0.0	0.0	0.0	0
6800	Aid to Organizations and Individuals	0.0	0.0	0.0	0
7000	Other Operating Expenses	0.5	0.0	0.0	0
8000	Equipment	0.0	0.0	0.0	0
8100	Capital Outlay	0.0	0.0	0.0	0
8600	Debt Service	0.0	0.0	0.0	C
9000	Cost Allocation	0.0	0.0	0.0	(
9100	Transfers	0.0	0.0	0.0	C
Non-Appropriated Total:		0.5	0.0	0.0	(
Fund Total	:	0.5	0.0	0.0	(
Fund:	CC3043-A Arizona Arts Trust Fund				
Appropr	iated				
6000	Personal Services	0.0	0.0	0.0	0
6100	Employee Related Expenses	0.0	0.0	0.0	(
6200	Professional and Outside Services	0.0	0.0	0.0	0
6500	Travel In-State	0.0	0.0	0.0	0
6600	Travel Out of State	0.0	0.0	0.0	(
0000	Travel out of State		0.0	0.0	(
6700	Food	0.0		0.0	
6700 6800	Food Aid to Organizations and Individuals	0.0 0.0		0.0	(
6800	Aid to Organizations and Individuals	0.0 0.0 0.0	0.0 0.5	0.0 0.0	(
6800 7000	Aid to Organizations and Individuals Other Operating Expenses	0.0 0.0	0.0 0.5	0.0	C
6800	Aid to Organizations and Individuals Other Operating Expenses Equipment	0.0	0.0		
6800 7000 8000	Aid to Organizations and Individuals Other Operating Expenses	0.0 0.0 0.0	0.0 0.5 0.0	0.0 0.0	0
6800 7000 8000 8100	Aid to Organizations and Individuals Other Operating Expenses Equipment Capital Outlay Debt Service	0.0 0.0 0.0 0.0	0.0 0.5 0.0 0.0	0.0 0.0 0.0	() () ()
6800 7000 8000 8100 8600	Aid to Organizations and Individuals Other Operating Expenses Equipment Capital Outlay	0.0 0.0 0.0 0.0 0.0	0.0 0.5 0.0 0.0	0.0 0.0 0.0 0.0	(
6800 7000 8000 8100 8600 9000 9100	Aid to Organizations and Individuals Other Operating Expenses Equipment Capital Outlay Debt Service Cost Allocation	0.0 0.0 0.0 0.0 0.0 0.0	0.0 0.5 0.0 0.0 0.0	0.0 0.0 0.0 0.0 0.0	()

Date Printed: 8/24/2021 8:39:07 AM

Agency:	Corporation Commission				
		FY 2021 Actual	FY 2022 Expd. Plan	FY 2023 Fund. Issue	FY 2023 Total Request
Program:	Administration				
Program Total Fo	r Selected Funds:	5,236.8	4,865.1	3,100.0	7,965.1

Agency:	Corporation Commission		
Program:	Administration		
		FY 2021 Actual	FY 2022 Expd. Plan
FTE		28.0	29.0
	Expenditure Category Total	28.0	29.0
Appropriated			
	lity Regulation Revolving (Appropriated)	22.0	23.0
CC2264-A Sec	curities Regulatory & Enforcement (Appropriated)	5.0	5.0
Nan Annanist	- 4	27.0	28.0
Non-Appropriat	ed deral Grants Fund (Non-Appropriated)	1.0	1.0
CC2000-N Tec	ierai Grants i unu (Non-Appropriateu)	1.0	1.0
	Fund Source Total	28.0	29.0
	Fulld Source Total	20.0	29.0
Personal Servi	ces	2,204.8	2,204.6
Boards and Co	ommissions	0.0	0.0
	Expenditure Category Total	2,204.8	2,204.6
Appropriated			
	lity Regulation Revolving (Appropriated)	1,750.0	1,671.7
CC2264-A Sec	curities Regulatory & Enforcement (Appropriated)	426.8	476.8
		2,176.8	2,148.5
Non-Appropriat		20.0	FC 1
CC2000-N Fed	deral Grants Fund (Non-Appropriated)	28.0	56.1
	Front Correct Total	28.0	56.1
	Fund Source Total	2,204.8	2,204.6
Employee Rela	ated Expenses	981.9	1,004.6
	Expenditure Category Total	981.9	1,004.6
Appropriated			
CC2172-A Util	lity Regulation Revolving (Appropriated)	819.3	815.2
CC2264-A Sec	curities Regulatory & Enforcement (Appropriated)	150.1	168.1
		969.4	983.3
Non-Appropriat		12.5	24.2
CC2000-N Fed	deral Grants Fund (Non-Appropriated)	12.5	21.3
		12.5	21.3
	Fund Source Total	981.9	1,004.6
Professional a	nd Outside Services		0.0
External Prof/0	Outside Serv Budg And Appn	0.0	
External Inves	stment Services	0.0	
Other Externa	l Financial Services	0.0	
Attorney Gene	eral Legal Services	0.0	
External Legal	Services	0.1	
External Engin	neer/Architect Cost - Exp	0.0	
External Engin	neer/Architect Cost- Cap	0.0	
Other Design		0.0	
Temporary Ag	ency Services	0.0	
Hospital Servi	ces	0.0	
Other Medical	Services	0.0	
Institutional C	are	0.0	
Education And		0.0	
Vendor Travel		0.0	
Professional &	Outside Services Excluded from Cost Alloca	0.0	

Agency:	Corporation Commission	
Program:	Administration	

Program: Administration		
	FY 2021 Actual	FY 2022 Expd. Plan
Vendor Travel - Non Reportable	0.0	
External Telecom Consulting Services	0.0	
Costs related to those in custody of the State	0.0	
Non - Confidential Specialist Fees	0.0	
Confidential Specialist Fees	0.0	
Outside Actuarial Costs	0.0	
Other Professional And Outside Services	0.0	
Expenditure Category Total	0.1	0.0
Appropriated		
CC2172-A Utility Regulation Revolving (Appropriated)	(0.1)	0.0
CC2264-A Securities Regulatory & Enforcement (Appropriated)	0.2	0.0
	0.1	0.0
Fund Source Total	0.1	0.0
Travel In-State	5.2	40.5
Expenditure Category Total	5.2	40.5
Appropriated		
CC2172-A Utility Regulation Revolving (Appropriated)	5.2	39.5
CC2264-A Securities Regulatory & Enforcement (Appropriated)	0.0	1.0
	5.2	40.5
Fund Source Total	5.2	40.5
Travel Out of State	2.7	51.0
Expenditure Category Total	2.7	51.0
Appropriated		00
CC2172-A Utility Regulation Revolving (Appropriated)	2.7	50.0
CC2264-A Securities Regulatory & Enforcement (Appropriated)	0.0	1.0
CC2204-A Securities Regulatory & Enforcement (Appropriated)		
	2.7	51.0
Fund Source Total	2.7	51.0
Food	0.0	0.0
Expenditure Category Total	0.0	0.0
Aid to Organizations and Individuals	0.0	0.0
Expenditure Category Total	0.0	0.0
Other Operating Expenses		1,564.4
Other Operating Expenditures Budg Approp	0.0	.,,,,,,,,,,,,,,,,,,,,,,,,,,,,,,,,,,,,,,
Other Operating Expenditures Excluded from Cost Allocati	0.0	
Risk Management Charges To State Agency	71.4	
Risk Management Deductible - Indemnity	0.0	
Risk Management Deductible - Legal	0.0	
Risk Management Deductible - Legal Risk Management Deductible - Medical	0.0	
Risk Management Deductible - Medical Risk Management Deductible - Other	0.0	
Gen Liab- Non Physical-Taxable- Self Ins	0.0	
Gross Proceeds Payments To Attorneys	0.0	
General Liability- Non-Taxable- Self Ins	0.0	
Medical Malpractice - Self-Insured	0.0	
Automobile Liability - Self Insured	0.0	
Automobile Liability - Sell Insuled	0.0	

Agency:	Corporation Commission	
Program:	Administration	

Trogram: Administration		
	FY 2021 Actual	FY 2022 Expd. Plan
General Property Damage - Self- Insured	0.0	
Automobile Physical Damage-Self Insured	0.0	
Liability Insurance Premiums	0.0	
Property Insurance Premiums	0.0	
Workers Compensation Benefit Payments	0.0	
Self Insurance - Administrative Fees	0.0	
Self Insurance - Premiums	0.0	
Self Insurance - Claim Payments	0.0	
Self Insurance - Pharmacy Claims	0.0	
Premium Tax On Altcs	0.0	
Other Insurance-Related Charges	0.0	
Internal Service Data Processing	0.0	
Internal Service Data Proc- Pc/Lan	0.0	
External Programming-Mainframe/Legacy	0.0	
External Programming- Pc/Lan/Serv/Web	0.0	
External Data Entry	0.0	
Othr External Data Proc-Mainframe/Legacy	0.0	
Othr External Data Proc-Pc/Lan/Serv/Web	0.0	
Pmt for AFIS Development & Usage	16.7	
Internal Service Telecommunications	0.0	
External Telecom Long Distance-In-State	29.3	
External Telecom Long Distance-Out-State	0.0	
Other External Telecommunication Service	0.0	
Electricity	0.0	
Sanitation Waste Disposal	0.0	
Water	0.0	
Gas And Fuel Oil For Buildings	0.0	
Other Utilities	0.0	
Building Rent Charges To State Agencies	1,579.5	
Priv Lease To Own Bld Rent Chrgs To Agy	0.0	
Cert Of Part Bld Rent Chrgs To Agy	0.0	
Rental Of Land And Buildings	0.0	
Rental Of Computer Equipment	0.0	
Rental Of Other Machinery And Equipment	9.0	
Miscellaneous Rent	3.5	
Interest On Overdue Payments	0.0	
All Other Interest Payments	0.0	
Internal Acct/Budg/Financial Svcs	0.0	
Other Internal Services	0.3	
Repair And Maintenance - Buildings	5.6	
Repair And Maintenance - Vehicles	0.0	
Repair And Maint - Mainframe And Legacy	0.0	
Repair And Maint-Pc/Lan/Serv/Web	0.0	
Repair And Maintenance - Other Equipment	8.9	
Other Repair And Maintenance	1.8	
Software Support And Maintenance	11.8	
Uniforms	0.0	
Inmate Clothing	0.0	
Security Supplies	0.0	
Office Supplies	8.1	
Computer Supplies	0.7	
green market	3.7	

Agency:	Corporation Commission	
Program:	Administration	

Trogram. Administration		
	FY 2021 Actual	FY 2022 Expd. Plan
Housekeeping Supplies	0.1	
Bedding And Bath Supplies	0.0	
Drugs And Medicine Supplies	0.0	
Medical Supplies	0.0	
Dental Supplies	0.0	
Automotive And Transportation Fuels	0.0	
Automotive Lubricants And Supplies	0.0	
Rpr And Maint Supplies-Not Auto Or Build	0.0	
Repair And Maintenance Supplies-Building	0.0	
Other Operating Supplies	10.3	
Publications	0.0	
Aggregate Withheld Or Paid Commissions	0.0	
Lottery Prizes	0.0	
Lottery Distribution Costs	0.0	
Material for Further Processing	0.0	
Other Resale Supplies	0.0	
Loss On Sales Of Capital Assets	0.0	
Loss on Sales of Investments	0.0	
Employee Tuition Reimbursement-Graduate	0.0	
Employee Tuition Reimb Under-Grad/Other	0.0	
Conference Registration-Attendance Fees	5.4	
Other Education And Training Costs	6.0	
Advertising	0.0	
Sponsorships	0.0	
Internal Printing	0.9	
External Printing	0.0	
Photography	0.6	
Postage And Delivery	12.3	
Document shredding and Destruction Services	0.2	
Translation and Sign Language Services	1.1	
Distribution To State Universities	0.0	
Other Intrastate Distributions	0.0	
Awards	1.3	
Entertainment And Promotional Items	0.0	
Dues	30.3	
Books- Subscriptions And Publications	22.7	
Costs For Digital Image Or Microfilm	0.0	
Revolving Fund Advances	0.0	
Credit Card Fees Over Approved Limit	0.0	
Relief Bill Expenditures	0.0	
Surplus Property Distr To State Agencies	0.0	
Security Services	107.4	
Judgments - Damages	0.0	
ICA Payments to Claimants Confidential	0.0	
Jdgmnt-Confidential Restitution To Indiv	0.0	
Judgments - Non-Confidential Restitution	0.0	
Judgments - Punitive And Compensatory	0.0	
Pmts Made to Resolve/Disputes/Avoid Costs of Litigation	0.0	
Pmts For Contracted State Inmate Labor	0.0	
Payments To State Inmates	0.0	
Bad Debt Expense	0.0	

Agency:	Corporation Commission	
Program:	Administration	

Program:	Administration		
		FY 2021 Actual	FY 2022 Expd. Plan
Interview	Expense	0.0	
Employee Relocations-Nontaxable		0.0	
Employee Relocations-Taxable		0.0	
	Non-Confidential Invest/Legal/Law Enf		
	sitive Invest/Legal/Undercover	0.0 0.0	
	nting, Background Checks, Etc.	0.0	
	scellaneous Operating	1.3	
Outer The	Expenditure Category Total	1,946.5	1,564.4
Appropriate		,	,
	General Fund (Appropriated)	12.7	15.1
	Utility Regulation Revolving (Appropriated)	1,081.1	922.1
	Securities Regulatory & Enforcement (Appropriated)	350.2	483.2
	Public Access Fund (Appropriated)	444.7	79.9
	Securities Investment Management Fund (Appropriated)	57.1	63.6
	Arizona Arts Trust Fund (Appropriated)	0.0	0.5
CCJUTJ-A	Alizona Arts Trust Fund (Appropriated)	1,945.8	
Non-Appro	priated	1,945.0	1,564.4
	Federal Grants Fund (Non-Appropriated)	0.2	0.0
	IGA and ISA Fund (Non-Appropriated)	0.5	0.0
002000	15. Cana 15. Cana (Con) ppropriation)	0.7	0.0
	Fund Source Total	1,946.5	1,564.4
		,	,
Current Y	ear Expenditures		0.0
Capital Ed	quipment Budget And Approp	0.0	
Vehicles (Capital Purchase	0.0	
Vehicles (Vehicles Capital Leases		
Furniture	Capital Purchase	0.0	
Deprecial	ble Works Of Art & Hist Treas/Coll Capital Purcha	0.0	
Non Depr	r Works Of Art & Hist Treas/Coll Cap Purchase	0.0	
Furniture	Capital Leases	0.0	
Computer	r Equipment Capital Purchase	0.0	
Computer	r Equipment Capital Lease	0.0	
Telecomn	munication Equip-Capital Purchase	0.0	
Telecomn	munication Equip-Capital Lease	0.0	
	uipment Capital Purchase	0.0	
	uipment Capital Leases	0.0	
Purchase	d Or Licensed Software-Website	0.0	
Internally	Generated Software-Website	0.0	
•	nent in Progress	0.0	
-	Way/Easement/Extraction Rights	0.0	
	ssets purchased, licensed or internally generate	0.0	
	angible assets acquired by capital lease	0.0	
	pital Asset Purchases	0.0	
	d Improvement-Capital Purchase	0.0	
	pital Asset Leases	0.0	
-	tal Equip Budget And Approp	0.0	
	Non-Capital Purchase	0.0	
	Non-Capital Furchase Non-Capital Leases	0.0	
	Non-Capital Leases Non-Capital Purchase	0.8	
	Fart And Hist Treas-Non Capital	0.0	
	Non-Capital Leases	0.0	
- uniture	Non-Capital Leases	0.0	

Agency:	Corporation Commission	
Program:	Administration	

		FY 2021 Actual	FY 2022 Expd. Plan
Computer Equipment Non	-Capital Purchase	0.7	
Computer Equipment Non-	-Capital Lease	0.0	
Telecomm Equip Non-Cap	ital Purchase	0.0	
Telecomm Equip Non-Cap	ital Leases	0.0	
Other Equipment Non-Cap	oital Purchase	0.0	
Weapons Non-Capital Pure	chase	0.0	
Other Equipment Non-Cap	ital Lease	0.0	
Purchased Or Licensed So	ftware/Website	0.0	
Internally Generated Softv	vare/Website	0.0	
LICENSES AND PERMITS		0.0	
Right-Of-Way/Easement/E		0.0	
Other Intangible Assets - I	Purchased, Licensed or Internall	0.0	
Noncapital Software/Web	By Capital Lease	0.0	
Other Intangible Assets Ad	cquired by Capital Lease	0.0	
Other Long Lived Tangible	e Assets to be Expenses	0.0	
Non-Capital Equipment Ex	cluded from Cost Allocation	0.0	
	Expenditure Category Total	1.5	0.0
Appropriated			
CC2172-A Utility Regulation	on Revolving (Appropriated)	0.7	0.0
CC2264-A Securities Regu	llatory & Enforcement (Appropriated)	0.8	0.0
		1.5	0.0
	Fund Source Total	1.5	0.0
Capital Outlay		0.0	0.0
	Expenditure Category Total	0.0	0.0
Debt Service		0.0	0.0
2000 00	Expenditure Category Total	0.0	0.0
Cook Allooptice		0.0	
Cost Allocation	Expanditure Category Total	0.0 0.0	0.0
	Expenditure Category Total	U.U	0.0
Transfers		94.1	0.0
	Expenditure Category Total	94.1	0.0
Appropriated			
CC2172-A Utility Regulation	on Revolving (Appropriated)	53.7	0.0
		53.7	0.0
Non-Appropriated		40.4	0.0
	Fund (Non-Appropriated)		
CC2000-N Federal Grants	Fund (Non-Appropriated)	40.4	0.0

Employee Retirement Coverage		Personal	
Retirement System	FTE	Services	Fund#
Arizona State Retirement System	18.0	1,274.2	CC2172-A
EORP, defined contribution	5.0	397.5	CC2172-A
Arizona State Retirement System	4.0	377.3	CC2264-A

Agency:	Corporation Commission
Program:	Administration

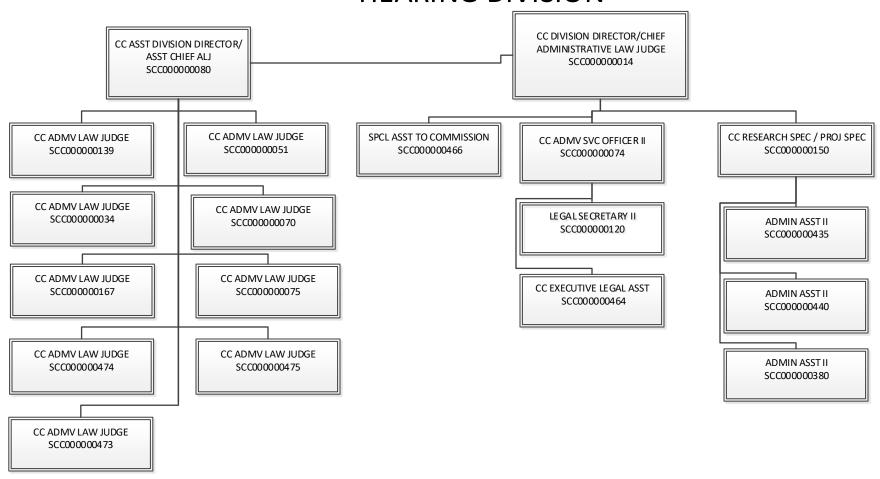
FY 2021 FY 2022 Expd. Plan **Actual** CC2264-A

ASRS - return to work 1.0 CC2000-N 56.1 Arizona State Retirement System 1.0

Combined Regular & Elected Positions At/Above FICA Maximum of \$142,800

Total	Personal	FTE's not eligible for
FTE	Services	Health, Dental & Life
1.0	154.3	0.0

ARIZONA CORPORATION COMMISSION HEARING DIVISION



Program Summary of Expenditures and Budget Request

Agency: Corporation Commission
Program: Hearings

		FY 2021 Actual	FY 2022 Expd. Plan	FY 2023 Fund. Issue	FY 2023 Total Request
Progr	ram Summary				
2-1	Hearings	2,116.2	2,198.3	0.0	2,198.3
	Program Summary Total:	2,116.2	2,198.3	0.0	2,198.3
Expe	nditure Categories				
0000	FTE Positions	19.0	20.0	0.0	20.0
6000	Personal Services	1,497.8	1,526.1	0.0	1,526.1
6100	Employee Related Expenses	552.2	564.7	0.0	564.7
6200	Professional and Outside Services	4.5	7.0	0.0	7.0
6500	Travel In-State	5.4	9.0	0.0	9.0
6600	Travel Out of State	0.0	8.0	0.0	8.0
6700	Food	0.0	0.0	0.0	0.0
6800	Aid to Organizations and Individuals	0.0	0.0	0.0	0.0
7000	Other Operating Expenses	56.3	83.5	0.0	83.5
8000	Equipment	0.0	0.0	0.0	0.0
8100	Capital Outlay	0.0	0.0	0.0	0.0
8600	Debt Service	0.0	0.0	0.0	0.0
9000	Cost Allocation	0.0	0.0	0.0	0.0
9100	Transfers	0.0	0.0	0.0	0.0
	Expenditure Categories Total:	2,116.2	2,198.3	0.0	2,198.3
Fund	Source				
	priated Funds				
CC21	72-A Utility Regulation Revolving (Appropriated)	2,116.2	2,198.3	0.0	2,198.3
		2,116.2	2,198.3	0.0	2,198.3
	Fund Source Total:	2,116.2	2,198.3	0.0	2,198.3

Agend	cy: Corporation Co	mmission				
Progra	am: Hearings					
		_	FY 2021 Actual	FY 2022 Expd. Plan	FY 2023 Fund. Issue	FY 2023 Total Request
Fund:	CC2172-A Utility Regulation	on Revolving (Appro	opriated)			
Progra	am Expenditures	1				
1	COST CENTER/PROGRAM BUD	GET UNIT				
2-1	Hearings		2,116.2	2,198.3	0.0	2,198.3
	-	Total	2,116.2	2,198.3	0.0	2,198.3
Appro	priated Funding					
Expend	diture Categories					
	FTE Positions		19.0	20.0	0.0	20.0
	Personal Services		1,497.8	1,526.1	0.0	1,526.1
	Employee Related Expenses		552.2	564.7	0.0	564.7
	Professional and Outside Service	ces	4.5	7.0	0.0	7.0
	Travel In-State		5.4	9.0	0.0	9.0
	Travel Out of State		0.0	8.0	0.0	8.0
	Food		0.0	0.0	0.0	0.0
	Aid to Organizations and Indivi	duals	0.0	0.0	0.0	0.0
	Other Operating Expenses		56.3	83.5	0.0	83.5
	Equipment		0.0	0.0	0.0	0.0
	Capital Outlay		0.0	0.0	0.0	0.0
	Debt Service		0.0	0.0	0.0	0.0
	Cost Allocation		0.0	0.0	0.0	0.0
	Transfers		0.0	0.0	0.0	0.0
Expend	diture Categories Total:		2,116.2	2,198.3	0.0	2,198.3
⁼ und C	CC2172-A Total:	·	2,116.2	2,198.3	0.0	2,198.3
² rogra	m 2 Total:	-	2,116.2	2,198.3	0.0	2,198.3

Agency: Corporation Commission
Program: Hearings

F	The Oak was in	FY 2021	FY 2022	FY 2023	FY 2023
Expe	nditure Categories	Actual	Expd. Plan	Fund. Issue	Total Request
0000	FTE	19.0	20.0	0.0	20.0
6000	Personal Services	1,497.8	1,526.1	0.0	1,526.1
6100	Employee Related Expenses	552.2	564.7	0.0	564.7
6200	Professional and Outside Services	4.5	7.0	0.0	7.0
6500	Travel In-State	5.4	9.0	0.0	9.0
6600	Travel Out of State	0.0	8.0	0.0	8.0
6700	Food	0.0	0.0	0.0	0.0
6800	Aid to Organizations and Individuals	0.0	0.0	0.0	0.0
7000	Other Operating Expenses	56.3	83.5	0.0	83.5
8000	Equipment	0.0	0.0	0.0	0.0
8100	Capital Outlay	0.0	0.0	0.0	0.0
8600	Debt Service	0.0	0.0	0.0	0.0
9000	Cost Allocation	0.0	0.0	0.0	0.0
9100	Transfers	0.0	0.0	0.0	0.0
	Expenditure Categories Total:	2,116.2	2,198.3	0.0	2,198.3
Fund	Source				
Appro	priated Funds				
CC21	72-A Utility Regulation Revolving (Appropriated)	2,116.2	2,198.3	0.0	2,198.3
		2,116.2	2,198.3	0.0	2,198.3
	Fund Source Total:	2,116.2	2,198.3	0.0	2,198.3

FY 2021 FY 2022 Expd. Plan Fund. Issue	FY 2023 Total Reque
Fund: CC2172-A Utility Regulation Revolving Appropriated 0000 FTE 19.0 20.0 0.0 6000 Personal Services 1,497.8 1,526.1 0.0 6100 Employee Related Expenses 552.2 564.7 0.0 6200 Professional and Outside Services 4.5 7.0 0.0 6500 Travel In-State 5.4 9.0 0.0 6600 Travel Out of State 0.0 8.0 0.0 6700 Food 0.0 0.0 0.0 6800 Aid to Organizations and Individuals 0.0 0.0 0.0 7000 Other Operating Expenses 56.3 83.5 0.0	
Appropriated 19.0 20.0 0.0 6000 Personal Services 1,497.8 1,526.1 0.0 6100 Employee Related Expenses 552.2 564.7 0.0 6200 Professional and Outside Services 4.5 7.0 0.0 6500 Travel In-State 5.4 9.0 0.0 6600 Travel Out of State 0.0 8.0 0.0 6700 Food 0.0 0.0 0.0 6800 Aid to Organizations and Individuals 0.0 0.0 0.0 0.0 7000 Other Operating Expenses 56.3 83.5 0.0	
0000 FTE 19.0 20.0 0.0 6000 Personal Services 1,497.8 1,526.1 0.0 6100 Employee Related Expenses 552.2 564.7 0.0 6200 Professional and Outside Services 4.5 7.0 0.0 6500 Travel In-State 5.4 9.0 0.0 6600 Travel Out of State 0.0 8.0 0.0 6700 Food 0.0 0.0 0.0 6800 Aid to Organizations and Individuals 0.0 0.0 0.0 7000 Other Operating Expenses 56.3 83.5 0.0	
6000 Personal Services 1,497.8 1,526.1 0.0 6100 Employee Related Expenses 552.2 564.7 0.0 6200 Professional and Outside Services 4.5 7.0 0.0 6500 Travel In-State 5.4 9.0 0.0 6600 Travel Out of State 0.0 8.0 0.0 6700 Food 0.0 0.0 0.0 6800 Aid to Organizations and Individuals 0.0 0.0 0.0 7000 Other Operating Expenses 56.3 83.5 0.0	
6100 Employee Related Expenses 552.2 564.7 0.0 6200 Professional and Outside Services 4.5 7.0 0.0 6500 Travel In-State 5.4 9.0 0.0 6600 Travel Out of State 0.0 8.0 0.0 6700 Food 0.0 0.0 0.0 6800 Aid to Organizations and Individuals 0.0 0.0 0.0 7000 Other Operating Expenses 56.3 83.5 0.0	1,526.
6200 Professional and Outside Services 4.5 7.0 0.0 6500 Travel In-State 5.4 9.0 0.0 6600 Travel Out of State 0.0 8.0 0.0 6700 Food 0.0 0.0 0.0 6800 Aid to Organizations and Individuals 0.0 0.0 0.0 7000 Other Operating Expenses 56.3 83.5 0.0	
6500 Travel In-State 5.4 9.0 0.0 6600 Travel Out of State 0.0 8.0 0.0 6700 Food 0.0 0.0 0.0 6800 Aid to Organizations and Individuals 0.0 0.0 0.0 7000 Other Operating Expenses 56.3 83.5 0.0	564.
6600 Travel Out of State 0.0 8.0 0.0 6700 Food 0.0 0.0 0.0 6800 Aid to Organizations and Individuals 0.0 0.0 0.0 7000 Other Operating Expenses 56.3 83.5 0.0	7.
6700 Food 0.0 0.0 0.0 6800 Aid to Organizations and Individuals 0.0 0.0 0.0 7000 Other Operating Expenses 56.3 83.5 0.0	9.
6800 Aid to Organizations and Individuals 0.0 0.0 0.0 0.0 7000 Other Operating Expenses 56.3 83.5 0.0	8.
7000 Other Operating Expenses 56.3 83.5 0.0	0.
other operating Expenses	0.
8000 Equipment 0.0 0.0 0.0	83.
Equipment 0.0 0.0	0.
8100 Capital Outlay 0.0 0.0 0.0	0.
8600 Debt Service 0.0 0.0 0.0	0.
9000 Cost Allocation 0.0 0.0 0.0	0.
9100 Transfers	0.
Appropriated Total: 2,116.2 2,198.3 0.0	2,198
Fund Total: 2,116.2 2,198.3 0.0	2,198
ogram Total For Selected Funds: 2,116.2 2,198.3 0.0	2,198

Agency: Corporat	tion Commission		
Program: Hearings	S		
		FY 2021 Actual	FY 2022 Expd. Plan
FTE		19.0	20.0
	Expenditure Category Total	19.0	20.0
Appropriated			
CC2172-A Utility Regulation F	Revolving (Appropriated)	19.0	20.0
		19.0	20.0
	Fund Source Total	19.0	20.0
Personal Services		1,497.8	1,526.1
Boards and Commissions		0.0	0.0
	Expenditure Category Total	1,497.8	1,526.1
Appropriated	2	1 407 0	1 526 1
CC2172-A Utility Regulation F	Revolving (Appropriated)	1,497.8	1,526.1
		1,497.8	1,526.1
	Fund Source Total	1,497.8	1,526.1
Employee Related Expenses		552.2	564.7
•	Expenditure Category Total	552.2	564.7
Appropriated			
CC2172-A Utility Regulation F	Revolving (Appropriated)	552.2	564.7
		552.2	564.7
	Fund Source Total	552.2	564.7
Professional and Outside Serv	<i>r</i> ices		7.0
External Prof/Outside Serv Bu	ıdg And Appn	0.0	
External Investment Services		0.0	
Other External Financial Servi	ces	0.0	
Attorney General Legal Service	res	0.0	
External Legal Services		4.5	
External Engineer/Architect C	ost - Exp	0.0	
External Engineer/Architect C	ost- Cap	0.0	
Other Design		0.0	
Temporary Agency Services		0.0	
Hospital Services		0.0	
Other Medical Services		0.0	
Institutional Care		0.0	
Education And Training		0.0	
Vendor Travel		0.0	
Professional & Outside Service		0.0	
Vendor Travel - Non Reportat		0.0	
External Telecom Consulting S		0.0	
Costs related to those in custo		0.0	
Non - Confidential Specialist F	ees	0.0	
Confidential Specialist Fees		0.0	
Outside Actuarial Costs		0.0	
Other Professional And Outsid	de Services	0.0	

Agency:	Corporation Commission	
Program:	Hearings	

Trogram.		FY 2021	FY 2022
		Actual	Expd. Plan
	Expenditure Category Total	4.5	7.0
Appropriated	1	4.5	7.0
CC2172-A Utility Regulation Rev	volving (Appropriated)	4.5	7.0
		4.5	7.0
	Fund Source Total	4.5	7.0
Travel In-State		5.4	9.0
	Expenditure Category Total	5.4	9.0
Appropriated			
CC2172-A Utility Regulation Rev	volving (Appropriated)	5.4	9.0
		5.4	9.0
	Fund Source Total	5.4	9.0
Travel Out of State		0.0	8.0
	Expenditure Category Total	0.0	8.0
Appropriated			
CC2172-A Utility Regulation Rev	volving (Appropriated)	0.0	8.0
· -		0.0	8.0
	Fund Source Total	0.0	8.0
		0.0	
Food	Expenditure Category Total	0.0	0.0
Appropriated	Experientale Category Total	0.0	0.0
Appropriated CC2172-A Utility Regulation Rev	volving (Appropriated)	0.0	0.0
CC2172-A Othicy Regulation Re-	volving (Appropriated)		
	Food Comm. T. C.	0.0	0.0
	Fund Source Total	0.0	0.0
Aid to Organizations and Individ		0.0	0.0
	Expenditure Category Total	0.0	0.0
Appropriated			
CC2172-A Utility Regulation Rev	volving (Appropriated)	0.0	0.0
		0.0	0.0
	Fund Source Total	0.0	0.0
Other Operating Expenses			83.5
Other Operating Expenditures B		0.0	
Other Operating Expenditures E		0.0	
Risk Management Charges To S		0.0	
Risk Management Deductible - 1		0.0	
Risk Management Deductible - I		0.0	
Risk Management Deductible - I		0.0	
Risk Management Deductible - 0		0.0	
Gen Liab- Non Physical-Taxable		0.0	
Gross Proceeds Payments To At	-	0.0	
General Liability- Non-Taxable-		0.0	
Medical Malpractice - Self-Insure		0.0	
Automobile Liability - Self Insure		0.0	
General Property Damage - Self		0.0	
Automobile Physical Damage-Se	elf Insured	0.0	
Liability Insurance Premiums		0.0	

Agency:	Corporation Commission	
Program:	Hearings	

1 Togram. Treatings		
	FY 2021 Actual	FY 2022 Expd. Plan
Property Insurance Premiums	0.0	
Workers Compensation Benefit Payments	0.0	
Self Insurance - Administrative Fees	0.0	
Self Insurance - Premiums	0.0	
Self Insurance - Claim Payments	0.0	
Self Insurance - Pharmacy Claims	0.0	
Premium Tax On Altcs	0.0	
Other Insurance-Related Charges	0.0	
Internal Service Data Processing	0.0	
Internal Service Data Proc- Pc/Lan	0.0	
External Programming-Mainframe/Legacy	0.0	
External Programming- Pc/Lan/Serv/Web	0.0	
External Data Entry	0.0	
Othr External Data Proc-Mainframe/Legacy	0.0	
Othr External Data Proc-Pc/Lan/Serv/Web	0.0	
Pmt for AFIS Development & Usage	0.0	
Internal Service Telecommunications	0.0	
External Telecom Long Distance-In-State	14.4	
External Telecom Long Distance-Out-State	0.0	
Other External Telecommunication Service	0.0	
Electricity	0.0	
Sanitation Waste Disposal	0.0	
Water	0.0	
Gas And Fuel Oil For Buildings	0.0	
Other Utilities	0.0	
Building Rent Charges To State Agencies	0.0	
Priv Lease To Own Bld Rent Chrgs To Agy	0.0	
Cert Of Part Bld Rent Chrgs To Agy	0.0	
Rental Of Land And Buildings	0.0	
Rental Of Computer Equipment	0.0	
Rental Of Other Machinery And Equipment	0.0	
Miscellaneous Rent	0.0	
Interest On Overdue Payments	0.0	
All Other Interest Payments	0.0	
Internal Acct/Budg/Financial Svcs	0.0	
Other Internal Services	0.2	
Repair And Maintenance - Buildings	0.0	
Repair And Maintenance - Vehicles	0.0	
Repair And Maint - Mainframe And Legacy	0.0	
Repair And Maint-Pc/Lan/Serv/Web	0.0	
Repair And Maintenance - Other Equipment	3.9	
Other Repair And Maintenance	0.0	
Software Support And Maintenance	0.0	
Uniforms	0.0	
Inmate Clothing	0.0	
Security Supplies	0.0	
Office Supplies	3.6	
Computer Supplies	0.1	
Housekeeping Supplies	0.0	
Bedding And Bath Supplies	0.0	
Drugs And Medicine Supplies	0.0	

Agency:	Corporation Commission	
Program:	Hearings	

riogram. ricarings		
	FY 2021 Actual	FY 2022 Expd. Plar
Medical Supplies	0.0	
Dental Supplies	0.0	
Automotive And Transportation Fuels	0.0	
Automotive Lubricants And Supplies	0.0	
Rpr And Maint Supplies-Not Auto Or Build	0.0	
Repair And Maintenance Supplies-Building	0.0	
Other Operating Supplies	2.7	
Publications	0.0	
Aggregate Withheld Or Paid Commissions	0.0	
Lottery Prizes	0.0	
Lottery Distribution Costs	0.0	
Material for Further Processing	0.0	
Other Resale Supplies	0.0	
Loss On Sales Of Capital Assets	0.0	
Loss on Sales of Investments	0.0	
Employee Tuition Reimbursement-Graduate	0.0	
Employee Tuition Reimb Under-Grad/Other	0.0	
Conference Registration-Attendance Fees	0.2	
Other Education And Training Costs	9.0	
Advertising	0.0	
Sponsorships	0.0	
Internal Printing	0.0	
External Printing	0.0	
Photography	0.0	
Postage And Delivery	0.7	
Document shredding and Destruction Services	0.0	
Translation and Sign Language Services	0.0	
Distribution To State Universities	0.0	
Other Intrastate Distributions	0.0	
Awards	0.0	
Entertainment And Promotional Items	0.0	
Dues	5.1	
Books- Subscriptions And Publications	16.2	
Costs For Digital Image Or Microfilm	0.0	
Revolving Fund Advances	0.0	
Credit Card Fees Over Approved Limit	0.0	
Relief Bill Expenditures	0.0	
Surplus Property Distr To State Agencies	0.0	
Security Services	0.0	
Judgments - Damages	0.0	
ICA Payments to Claimants Confidential	0.0	
Jdgmnt-Confidential Restitution To Indiv	0.0	
Judgments - Non-Confidential Restitution	0.0	
Judgments - Punitive And Compensatory	0.0	
Pmts Made to Resolve/Disputes/Avoid Costs of Litigation	0.0	
Pmts For Contracted State Inmate Labor	0.0	
Payments To State Inmates	0.0	
Bad Debt Expense	0.0	
Interview Expense	0.0	
Employee Relocations-Nontaxable	0.0	
Employee Relocations-Taxable	0.0	

Agency:	Corporation Commission	
Program:	Hearings	

Program:	Hearings		
		FY 2021 Actual	FY 2022 Expd. Plar
Non-Confident	ial Invest/Legal/Law Enf	0.0	
	Invest/Legal/Undercover	0.0	
	, Background Checks, Etc.	0.0	
	neous Operating	0.2	
	Expenditure Category Total	56.3	83.5
Appropriated			
	lity Regulation Revolving (Appropriated)	56.3	83.5
		56.3	83.5
	Fund Source Total	56.3	83.5
Current Year E	Expenditures		0.0
Capital Equipn	nent Budget And Approp	0.0	
Vehicles Capita	al Purchase	0.0	
Vehicles Capita	al Leases	0.0	
Furniture Capi	tal Purchase	0.0	
Depreciable W	orks Of Art & Hist Treas/Coll Capital Purcha	0.0	
Non Depr Wor	ks Of Art & Hist Treas/Coll Cap Purchase	0.0	
Furniture Capi		0.0	
Computer Equ	ipment Capital Purchase	0.0	
Computer Equ	ipment Capital Lease	0.0	
	ration Equip-Capital Purchase	0.0	
	ation Equip-Capital Lease	0.0	
Other Equipme	ent Capital Purchase	0.0	
Other Equipme	ent Capital Leases	0.0	
Purchased Or	Licensed Software-Website	0.0	
Internally Gen	erated Software-Website	0.0	
Development i	in Progress	0.0	
Right-Of-Way/	Easement/Extraction Rights	0.0	
Oth Int Assets	purchased, licensed or internally generate	0.0	
Other intangib	le assets acquired by capital lease	0.0	
Other Capital A	Asset Purchases	0.0	
Leasehold Imp	provement-Capital Purchase	0.0	
Other Capital A	Asset Leases	0.0	
Non-Capital Ed	quip Budget And Approp	0.0	
Vehicles Non-0	Capital Purchase	0.0	
Vehicles Non-0	Capital Leases	0.0	
Furniture Non-	-Capital Purchase	0.0	
Works Of Art A	And Hist Treas-Non Capital	0.0	
Furniture Non-	-Capital Leases	0.0	
Computer Equ	ipment Non-Capital Purchase	0.0	
Computer Equ	ipment Non-Capital Lease	0.0	
Telecomm Equ	uip Non-Capital Purchase	0.0	
Telecomm Equ	uip Non-Capital Leases	0.0	
Other Equipme	ent Non-Capital Purchase	0.0	
Weapons Non-	-Capital Purchase	0.0	
Other Equipme	ent Non-Capital Lease	0.0	
Purchased Or	Licensed Software/Website	0.0	
Internally Gen	erated Software/Website	0.0	
LICENSES AND) PERMITS	0.0	
Right-Of-Way/	Easement/Extraction Exp	0.0	
Other Intangib	ole Assets - Purchased, Licensed or Internall	0.0	

Agency:	Corporation Commission
Program:	Hearings

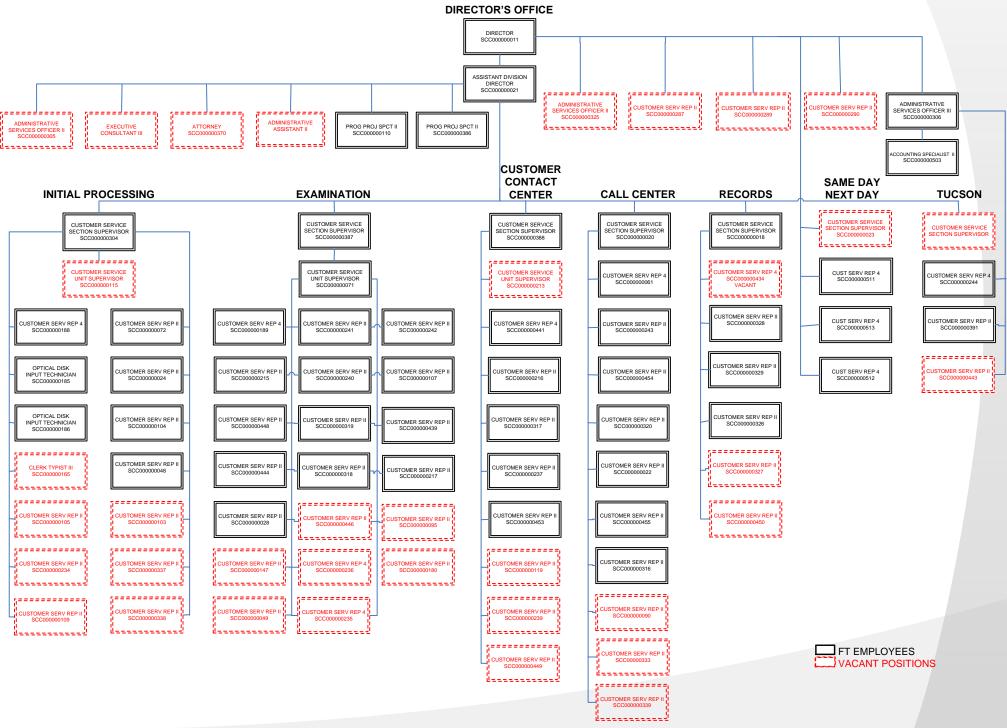
		FY 2021	FY 2022
		Actual	Expd. Plan
Noncapital Software/Web	By Capital Lease	0.0	
Other Intangible Assets A		0.0	
Other Long Lived Tangible	e Assets to be Expenses	0.0	
Non-Capital Equipment Ex	xcluded from Cost Allocation	0.0	
	Expenditure Category Total	0.0	0.0
Appropriated			
CC2172-A Utility Regulati	ion Revolving (Appropriated)	0.0	0.0
		0.0	0.0
	Fund Source Total	0.0	0.0
Capital Outlay		0.0	0.0
	Expenditure Category Total	0.0	0.0
Appropriated			
CC2172-A Utility Regulati	ion Revolving (Appropriated)	0.0	0.0
		0.0	0.0
	Fund Source Total	0.0	0.0
Debt Service		0.0	0.0
	Expenditure Category Total	0.0	0.0
Appropriated			
CC2172-A Utility Regulati	ion Revolving (Appropriated)	0.0	0.0
		0.0	0.0
	Fund Source Total	0.0	0.0
Cost Allocation		0.0	0.0
	Expenditure Category Total	0.0	0.0
Appropriated			
CC2172-A Utility Regulati	ion Revolving (Appropriated)	0.0	0.0
		0.0	0.0
	Fund Source Total	0.0	0.0
Transfers		0.0	0.0
	Expenditure Category Total	0.0	0.0
Appropriated			
CC2172-A Utility Regulati	ion Revolving (Appropriated)	0.0	0.0
		0.0	0.0
	Fund Source Total	0.0	0.0

Employee Retirement Coverage		Personal	
Retirement System	FTE	Services	Fund#
Arizona State Retirement System	20.0	1,526.1	CC2172-A

Combined Regular & Elected Positions At/Above FICA Maximum of \$142,800

Total	Personal	FTE's not eligible for
FTE	Services	Health, Dental & Life
0.0	0.0	0.0

ARIZONA CORPORATION COMMISSION - CORPORATIONS DIVISION ORGANIZATIONAL CHART



Program Summary of Expenditures and Budget Request

Agency: Corporation Commission
Program: Corporations

		FY 2021 Actual	FY 2022 Expd. Plan	FY 2023 Fund. Issue	FY 2023 Total Reques
Drogr	am Summary	Actual	Expu. Flair	i unu. Issue	Total Neques
Flogi	ani Suninary				
3-1	Corporations	2,943.8	3,376.6	0.0	3,376.6
3-2	SLI Corporation Filings, Same-Day Service	360.8	417.7	0.0	417.7
	Program Summary Total:	3,304.6	3,794.3	0.0	3,794.3
Expe	nditure Categories				
0000	FTE Positions	48.0	58.0	0.0	58.0
6000	Personal Services	1,946.9	2,190.0	0.0	2,190.0
6100	Employee Related Expenses	873.6	989.8	0.0	989.8
6200	Professional and Outside Services	96.5	109.5	0.0	109.5
6500	Travel In-State	0.0	2.0	0.0	2.0
6600	Travel Out of State	0.0	2.0	0.0	2.0
6700	Food	0.0	0.0	0.0	0.0
6800	Aid to Organizations and Individuals	0.0	0.0	0.0	0.0
7000	Other Operating Expenses	370.9	496.0	0.0	496.0
8000	Equipment	16.7	5.0	0.0	5.0
8100	Capital Outlay	0.0	0.0	0.0	0.0
8600	Debt Service	0.0	0.0	0.0	0.0
9000	Cost Allocation	0.0	0.0	0.0	0.0
9100	Transfers	0.0	0.0	0.0	0.0
	Expenditure Categories Total:	3,304.6	3,794.3	0.0	3,794.3
Fund	Source				
Appro	priated Funds				
CC23	33-A Public Access Fund (Appropriated)	3,267.8	3,743.6	0.0	3,743.6
CC30	43-A Arizona Arts Trust Fund (Appropriated)	36.8	50.7	0.0	50.7
		3,304.6	3,794.3	0.0	3,794.3
	Fund Source Total:	3,304.6	3,794.3	0.0	3,794.3

Agen	cy: Corporation Comm	ission				
Progr	ram: Corporations					
		_	FY 2021 Actual	FY 2022 Expd. Plan	FY 2023 Fund. Issue	FY 2023 Total Request
Fund	CC2333-A Public Access Fund	d (Appropriated))			
Prog	ram Expenditures					
	COST CENTER/PROGRAM BUDGET	UNIT				
3-1	Corporations		2,907.0	3,325.9	0.0	3,325.9
3-2	SLI Corporation Filings, Same-Day Sei	vice	360.8	417.7	0.0	417.7
		Total	3,267.8	3,743.6	0.0	3,743.6
Appro	opriated Funding					
Expen	diture Categories					
	FTE Positions		47.0	57.0	0.0	57.0
	Personal Services		1,926.0	2,161.4	0.0	2,161.4
	Employee Related Expenses		857.7	967.7	0.0	967.7
	Professional and Outside Services		96.5	109.5	0.0	109.5
	Travel In-State		0.0	2.0	0.0	2.0
	Travel Out of State		0.0	2.0	0.0	2.0
	Food		0.0	0.0	0.0	0.0
	Aid to Organizations and Individuals	S	0.0	0.0	0.0	0.0
	Other Operating Expenses		370.9	496.0	0.0	496.0
	Equipment		16.7	5.0	0.0	5.0
	Capital Outlay		0.0	0.0	0.0	0.0
	Debt Service		0.0	0.0	0.0	0.0
	Cost Allocation		0.0	0.0	0.0	0.0
	Transfers		0.0	0.0	0.0	0.0
Expen	diture Categories Total:		3,267.8	3,743.6	0.0	3,743.6
Fund (CC2333-A Total:	_	3,267.8	3,743.6	0.0	3,743.6

Agency:	Corporation Commission					
Program:	Corporations					
		_	FY 2021 Actual	FY 2022 Expd. Plan	FY 2023 Fund. Issue	FY 2023 Total Reques
Fund: CC30	43-A Arizona Arts Trust Fund (A	Appropria	ated)			
Program Expendit	ures					
COST CE	NTER/PROGRAM BUDGET UNIT					
3-1 Corporation	ns .		36.8	50.7	0.0	50.7
		Total	36.8	50.7	0.0	50.7
Appropriated Fund	ding					
xpenditure Catego	ories					
FTE Position	ons		1.0	1.0	0.0	1.0
Persona	l Services		20.9	28.6	0.0	28.6
Employe	ee Related Expenses		15.9	22.1	0.0	22.1
Professi	onal and Outside Services		0.0	0.0	0.0	0.0
Travel I	n-State		0.0	0.0	0.0	0.0
Travel (Out of State		0.0	0.0	0.0	0.0
Food			0.0	0.0	0.0	0.0
Aid to C	rganizations and Individuals		0.0	0.0	0.0	0.0
Other C	perating Expenses		0.0	0.0	0.0	0.0
Equipm	ent		0.0	0.0	0.0	0.0
Capital	Outlay		0.0	0.0	0.0	0.0
Debt Se	rvice		0.0	0.0	0.0	0.0
Cost All	ocation		0.0	0.0	0.0	0.0
Transfe	rs		0.0	0.0	0.0	0.0
xpenditure Catego	ories Total:		36.8	50.7	0.0	50.7
und CC3043-A To	tal:	_	36.8	50.7	0.0	50.7
Program 3 Total:			3,304.6	3,794.3	0.0	3,794.3

Agency: Corporation Commission
Program: Corporations

FY 2023 Sue Total Request 0 55.0 0 2,067.1
0 55.0 0 2,067.1
2,067.1
, , , ,
0 939.4
0 109.5
0 2.0
0 2.0
0.0
0.0
0 251.6
5.0
0.0
0.0
0.0
0.0
3,376.6
3,325.9
50.7
3,376.6
3,376.6

Agency: Corporation Commission
Program: SLI Corporation Filings, Same-Day Service

		FY 2021	FY 2022	FY 2023	FY 2023
Expenditure Categories		Actual	Expd. Plan	Fund. Issue	Total Request
0000	FTE	3.0	3.0	0.0	3.0
6000	Personal Services	149.6	122.9	0.0	122.9
6100	Employee Related Expenses	62.2	50.4	0.0	50.4
6200	Professional and Outside Services	0.0	0.0	0.0	0.0
6500	Travel In-State	0.0	0.0	0.0	0.0
6600	Travel Out of State	0.0	0.0	0.0	0.0
6700	Food	0.0	0.0	0.0	0.0
6800	Aid to Organizations and Individuals	0.0	0.0	0.0	0.0
7000	Other Operating Expenses	149.0	244.4	0.0	244.4
8000	Equipment	0.0	0.0	0.0	0.0
8100	Capital Outlay	0.0	0.0	0.0	0.0
8600	Debt Service	0.0	0.0	0.0	0.0
9000	Cost Allocation	0.0	0.0	0.0	0.0
9100	Transfers	0.0	0.0	0.0	0.0
	Expenditure Categories Total:	360.8	417.7	0.0	417.7
Fund	Source				
Approp	priated Funds				
CC23	33-A Public Access Fund (Appropriated)	360.8	417.7	0.0	417.7
		360.8	417.7	0.0	417.7
	Fund Source Total:	360.8	417.7	0.0	417.7

Date Printed: 8/24/2021 9:04:22 AM

		FY 2021	FY 2022	FY 2023	FY 2023
		Actual	Expd. Plan	Fund. Issue	Total Reque
ogram:	Corporations				
Fund:	CC2333-A Public Access Fund				
Appropr	iated				
0000	FTE	44.0	54.0	0.0	54
6000	Personal Services	1,776.4	2,038.5	0.0	2,038
6100	Employee Related Expenses	795.5	917.3	0.0	91
6200	Professional and Outside Services	96.5	109.5	0.0	109
6500	Travel In-State	0.0	2.0	0.0	
6600	Travel Out of State	0.0	2.0	0.0	
6700	Food	0.0	0.0	0.0	
6800	Aid to Organizations and Individuals	0.0	0.0	0.0	
7000	Other Operating Expenses	221.9	251.6	0.0	25
8000	Equipment	16.7	5.0	0.0	
8100	Capital Outlay	0.0	0.0	0.0	
8600	Debt Service	0.0	0.0	0.0	
9000	Cost Allocation	0.0	0.0	0.0	
9100	Transfers	0.0	0.0	0.0	
Appro	priated Total:	2,907.0	3,325.9	0.0	3,32
Fund Total	:	2,907.0	3,325.9	0.0	3,32
Fund:	CC3043-A Arizona Arts Trust Fund				
Appropr	iated				
0000	FTE	1.0	1.0	0.0	
6000	Personal Services	20.9	28.6	0.0	2
6100	Employee Related Expenses	15.9	22.1	0.0	2
6200	Professional and Outside Services	0.0	0.0	0.0	
6500	Travel In-State	0.0	0.0	0.0	
6600	Travel Out of State	0.0	0.0	0.0	
6700	Food	0.0	0.0	0.0	
6800	Aid to Organizations and Individuals	0.0	0.0	0.0	
7000	Other Operating Expenses	0.0	0.0	0.0	
8000	Equipment	0.0	0.0	0.0	
8100	Capital Outlay	0.0	0.0	0.0	

Date Printed: 8/24/2021 9:04:04 AM

Agency:	Corporation Commission				
		FY 2021 Actual	FY 2022 Expd. Plan	FY 2023 Fund. Issue	FY 2023 Total Request
Program:	Corporations				
Fund:	CC3043-A Arizona Arts Trust Fund				
Appropr	iated				
8600	Debt Service	0.0	0.0	0.0	0.0
9000	Cost Allocation	0.0	0.0	0.0	0.0
9100	Transfers	0.0	0.0	0.0	0.0
Appro	priated Total:	36.8	50.7	0.0	50.7
Fund Total	:	36.8	50.7	0.0	50.7
rogram Total	For Selected Funds:	2,943.8	3,376.6	0.0	3,376.6

Agency:	Corporation Commission				
		FY 2021 Actual	FY 2022 Expd. Plan	FY 2023 Fund. Issue	FY 2023 Total Reques
Program:	SLI Corporation Filings, Same-	Day Service			
Fund:	CC2333-A Public Access Fund				
Appropri	ated				
0000	FTE	3.0	3.0	0.0	3.0
6000	Personal Services	149.6	122.9	0.0	122.9
6100	Employee Related Expenses	62.2	50.4	0.0	50.4
6200	Professional and Outside Services	0.0	0.0	0.0	0.0
6500	Travel In-State	0.0	0.0	0.0	0.0
6600	Travel Out of State	0.0	0.0	0.0	0.0
6700	Food	0.0	0.0	0.0	0.0
6800	Aid to Organizations and Individuals	0.0	0.0	0.0	0.0
7000	Other Operating Expenses	149.0	244.4	0.0	244.4
8000	Equipment	0.0	0.0	0.0	0.0
8100	Capital Outlay	0.0	0.0	0.0	0.0
8600	Debt Service	0.0	0.0	0.0	0.0
9000	Cost Allocation	0.0	0.0	0.0	0.0
9100	Transfers	0.0	0.0	0.0	0.0
Appro	priated Total:	360.8	417.7	0.0	417.
Fund Total:		360.8	417.7	0.0	417.
rogram Total	For Selected Funds:	360.8	417.7	0.0	417.

Agency: Corporati	ion Commission		
Program: Corporat	ions		
		FY 2021 Actual	FY 2022 Expd. Plan
FTE		45.0	55.0
	Expenditure Category Total	45.0	55.0
Appropriated			
CC2333-A Public Access Fund	(Appropriated)	44.0	54.0
CC3043-A Arizona Arts Trust I	Fund (Appropriated)	1.0	1.0
		45.0	55.0
	Fund Source Total	45.0	55.0
Personal Services		1,797.3	2,067.1
Boards and Commissions		0.0	0.0
	Expenditure Category Total	1,797.3	2,067.1
Appropriated			
CC2333-A Public Access Fund	(Appropriated)	1,776.4	2,038.5
CC3043-A Arizona Arts Trust I		20.9	28.6
	,	1,797.3	2,067.1
	Fund Source Total	1,797.3	2,067.1
Employee Related Expenses		811.4	939.4
p.r., 22 Maidda Enperioco	Expenditure Category Total	811.4	939.4
Appropriated			
CC2333-A Public Access Fund	(Appropriated)	795.5	917.3
CC3043-A Arizona Arts Trust I		15.9	22.1
	, ,	811.4	939.4
	Fund Source Total	811.4	939.4
Professional and Outside Servi	ices		109.5
External Prof/Outside Serv Bud		0.0	
External Investment Services	- J	0.0	
Other External Financial Service	ces	0.0	
Attorney General Legal Service	2S	0.0	
External Legal Services		0.2	
External Engineer/Architect Co	ost - Exp	0.0	
External Engineer/Architect Co		0.0	
Other Design	·	0.0	
Temporary Agency Services		96.3	
Hospital Services		0.0	
Other Medical Services		0.0	
Institutional Care		0.0	
Education And Training		0.0	
Vendor Travel		0.0	
Professional & Outside Service	es Excluded from Cost Alloca	0.0	
Vendor Travel - Non Reportab		0.0	
External Telecom Consulting S		0.0	
		0.0	
Costs related to those in custo		0.0	
Costs related to those in custo Non - Confidential Specialist Fo	ees	0.0	
Non - Confidential Specialist Fo	ees	0.0	
	ees		

Agency:	Corporation Commission	
Program:	Corporations	

Trogram.	orations		
		FY 2021 Actual	FY 2022 Expd. Plan
	Expenditure Category Total	96.5	109.5
Appropriated CC2333-A Public Access Fu	und (Appropriated)	96.5	109.5
CC2333-A Public Access Ft	ли (Арргорпасеи)		
	Fund Source Total	96.5 96.5	109.5 109.5
	Fund Source Total	96.5	109.5
Travel In-State		0.0	2.0
	Expenditure Category Total	0.0	2.0
Appropriated			
CC2333-A Public Access Fu	und (Appropriated)	0.0	2.0
		0.0	2.0
	Fund Source Total	0.0	2.0
Travel Out of State		0.0	2.0
	Expenditure Category Total	0.0	2.0
Appropriated			
CC2333-A Public Access Fu	und (Appropriated)	0.0	2.0
		0.0	2.0
	Fund Source Total	0.0	2.0
Food		0.0	0.0
	Expenditure Category Total	0.0	0.0
Appropriated			
CC2333-A Public Access Fu	und (Appropriated)	0.0	0.0
		0.0	0.0
	Fund Source Total	0.0	0.0
Aid to Organizations and Ir	ndividuals	0.0	0.0
_	Expenditure Category Total	0.0	0.0
Appropriated			
CC2333-A Public Access Fu	und (Appropriated)	0.0	0.0
		0.0	0.0
	Fund Source Total	0.0	0.0
Other Operating Expenses			251.6
Other Operating Expenditu		0.0	
	res Excluded from Cost Allocati	0.0	
Risk Management Charges		0.0	
Risk Management Deductib		0.0	
Risk Management Deductib	_	0.0	
Risk Management Deductib		0.0	
Risk Management Deductib		0.0	
Gen Liab- Non Physical-Tax		0.0	
Gross Proceeds Payments		0.0	
General Liability- Non-Taxa		0.0	
Medical Malpractice - Self-I		0.0	
Automobile Liability - Self I		0.0 0.0	
General Property Damage - Automobile Physical Damage		0.0	
Liability Insurance Premiun		0.0	
Liability Trisulative Freiilluli	ii S	0.0	

Agency:	Corporation Commission	
Program:	Corporations	

Program: Corporations		
	FY 2021 Actual	FY 2022 Expd. Plan
Property Insurance Premiums	0.0	
Workers Compensation Benefit Payments	0.0	
Self Insurance - Administrative Fees	0.0	
Self Insurance - Premiums	0.0	
Self Insurance - Claim Payments	0.0	
Self Insurance - Pharmacy Claims	0.0	
Premium Tax On Altcs	0.0	
Other Insurance-Related Charges	0.0	
Internal Service Data Processing	0.0	
Internal Service Data Proc- Pc/Lan	0.0	
External Programming-Mainframe/Legacy	62.1	
External Programming- Pc/Lan/Serv/Web	0.0	
External Data Entry	0.0	
Othr External Data Proc-Mainframe/Legacy	0.0	
Othr External Data Proc-Pc/Lan/Serv/Web	0.0	
Pmt for AFIS Development & Usage	0.0	
Internal Service Telecommunications	0.0	
External Telecom Long Distance-In-State	65.3	
External Telecom Long Distance-Out-State	0.0	
Other External Telecommunication Service	0.0	
Electricity	0.0	
Sanitation Waste Disposal	0.0	
Water	0.0	
Gas And Fuel Oil For Buildings	0.0	
Other Utilities	0.0	
Building Rent Charges To State Agencies	0.0	
Priv Lease To Own Bld Rent Chrgs To Agy	0.0	
Cert Of Part Bld Rent Chrgs To Agy	0.0	
Rental Of Land And Buildings	0.0	
Rental Of Computer Equipment	0.0	
Rental Of Other Machinery And Equipment	3.7	
Miscellaneous Rent	0.4	
Interest On Overdue Payments	0.0	
All Other Interest Payments	0.0	
Internal Acct/Budg/Financial Svcs	0.0	
Other Internal Services	10.2	
Repair And Maintenance - Buildings	0.0	
Repair And Maintenance - Vehicles	0.0	
Repair And Maint - Mainframe And Legacy	9.0	
Repair And Maint-Pc/Lan/Serv/Web	0.0	
Repair And Maintenance - Other Equipment	7.2	
Other Repair And Maintenance	0.0	
Software Support And Maintenance	1.3	
Uniforms	0.9	
Inmate Clothing	0.0	
Security Supplies	0.0	
Office Supplies	20.8	
Computer Supplies	9.5	
Housekeeping Supplies	0.0	
Bedding And Bath Supplies	0.0	
Drugs And Medicine Supplies	0.0	

Agency:	Corporation Commission	
Program:	Corporations	

Trogram. Corporations		
	FY 2021 Actual	FY 2022 Expd. Plan
Medical Supplies	0.0	
Dental Supplies	0.0	
Automotive And Transportation Fuels	0.0	
Automotive Lubricants And Supplies	0.0	
Rpr And Maint Supplies-Not Auto Or Build	0.0	
Repair And Maintenance Supplies-Building	0.0	
Other Operating Supplies	0.3	
Publications	0.0	
Aggregate Withheld Or Paid Commissions	0.0	
Lottery Prizes	0.0	
Lottery Distribution Costs	0.0	
Material for Further Processing	0.0	
Other Resale Supplies	0.0	
Loss On Sales Of Capital Assets	0.0	
Loss on Sales of Investments	0.0	
Employee Tuition Reimbursement-Graduate	0.0	
Employee Tuition Reimb Under-Grad/Other	0.0	
Conference Registration-Attendance Fees	0.2	
Other Education And Training Costs	0.0	
Advertising	0.0	
Sponsorships	0.0	
Internal Printing	0.3	
External Printing	1.6	
Photography	0.0	
Postage And Delivery	16.1	
Document shredding and Destruction Services	0.5	
Translation and Sign Language Services	0.0	
Distribution To State Universities	0.0	
Other Intrastate Distributions	0.0	
Awards	0.0	
Entertainment And Promotional Items	0.0	
Dues	0.0	
Books- Subscriptions And Publications	0.2	
Costs For Digital Image Or Microfilm	0.0	
Revolving Fund Advances	0.0	
Credit Card Fees Over Approved Limit	0.0	
Relief Bill Expenditures	0.0	
Surplus Property Distr To State Agencies	0.0	
Security Services	0.0	
Judgments - Damages	0.0	
ICA Payments to Claimants Confidential	0.0	
Jdgmnt-Confidential Restitution To Indiv	0.0	
Judgments - Non-Confidential Restitution	0.0	
Judgments - Punitive And Compensatory	0.0	
Pmts Made to Resolve/Disputes/Avoid Costs of Litigation	0.0	
Pmts For Contracted State Inmate Labor	0.0	
Payments To State Inmates	0.0	
Bad Debt Expense	0.0	
Interview Expense Employee Relocations Nontavable	0.0	
Employee Relocations-Nontaxable Employee Relocations-Taxable	0.0 0.0	
Employee Relocations-Taxable	0.0	

Agency:	Corporation Commission	
Program:	Corporations	

Program:	Corporations		
		FY 2021 Actual	FY 2022 Expd. Plan
Non-Confidenti	al Invest/Legal/Law Enf	0.0	
	Invest/Legal/Undercover	0.0	
	Background Checks, Etc.	0.0	
	neous Operating	12.3	
Other Miscellar	Expenditure Category Total	221.9	251.6
Appropriated	=xponditure ediogery retain		200
	lie Access Fund (Annyanyiated)	221.9	251.6
	lic Access Fund (Appropriated) ona Arts Trust Fund (Appropriated)		0.0
CC3043-A AIIZ	ona Arts Trust Fund (Appropriated)	0.0	
		221.9	251.6
	Fund Source Total	221.9	251.6
Current Year E	xpenditures		5.0
Capital Equipm	ent Budget And Approp	0.0	
Vehicles Capita	ll Purchase	0.0	
Vehicles Capita	l Leases	0.0	
Furniture Capit	al Purchase	0.0	
	orks Of Art & Hist Treas/Coll Capital Purcha	0.0	
	ks Of Art & Hist Treas/Coll Cap Purchase	0.0	
Furniture Capit	• •	0.0	
	pment Capital Purchase	0.0	
	pment Capital Lease	0.0	
•	ation Equip-Capital Purchase	0.0	
	ation Equip-Capital Lease	0.0	
	ent Capital Purchase	0.0	
	ent Capital Leases	0.0	
	icensed Software-Website	0.0	
	erated Software-Website	0.0	
Development in		0.0	
•	Easement/Extraction Rights	0.0	
	purchased, licensed or internally generate	0.0	
	e assets acquired by capital lease	0.0	
	Asset Purchases	0.0	
=	rovement-Capital Purchase	0.0	
Other Capital A	•	0.0	
•	uip Budget And Approp	0.0	
	Capital Purchase	0.0	
Vehicles Non-C	•	0.0	
	•	5.3	
	Capital Purchase		
	and Hist Treas-Non Capital	0.0	
Furniture Non-	•	0.0	
	pment Non-Capital Purchase	11.4	
	pment Non-Capital Lease	0.0	
	ip Non-Capital Purchase	0.0	
	ip Non-Capital Leases	0.0	
	ent Non-Capital Purchase	0.0	
· · · · · · · · · · · · · · · · · · ·	Capital Purchase	0.0	
	ent Non-Capital Lease	0.0	
	icensed Software/Website	0.0	
	erated Software/Website	0.0	
LICENSES AND		0.0	
Right-Of-Way/I	Easement/Extraction Exp	0.0	

Agency:	Corporation Commission	
Program:	Corporations	

		FY 2021 Actual	FY 2022 Expd. Plan
Other Intangible Assets - F	Purchased, Licensed or Internall	0.0	
Noncapital Software/Web By Capital Lease		0.0	
Other Intangible Assets Ac		0.0	
Other Long Lived Tangible		0.0	
	cluded from Cost Allocation	0.0	
	Expenditure Category Total	16.7	5.0
Appropriated			
CC2333-A Public Access F	und (Appropriated)	16.7	5.0
		16.7	5.0
	Fund Source Total	16.7	5.0
Capital Outlay		0.0	0.0
	Expenditure Category Total	0.0	0.0
Appropriated			
CC2333-A Public Access F	und (Appropriated)	0.0	0.0
		0.0	0.0
	Fund Source Total	0.0	0.0
Debt Service		0.0	0.0
	Expenditure Category Total	0.0	0.0
Appropriated			
CC2333-A Public Access F	und (Appropriated)	0.0	0.0
		0.0	0.0
	Fund Source Total	0.0	0.0
Cost Allocation		0.0	0.0
	Expenditure Category Total	0.0	0.0
Appropriated			
CC2333-A Public Access F	und (Appropriated)	0.0	0.0
		0.0	0.0
	Fund Source Total	0.0	0.0
Transfers		0.0	0.0
	Expenditure Category Total	0.0	0.0
Appropriated			
CC2333-A Public Access F	und (Appropriated)	0.0	0.0
		0.0	0.0

Employee Retirement Coverage		Personal		
Retirement System	FTE	Services	Fund#	
Arizona State Retirement System	54.0	2,038.5	CC2333-A	
Arizona State Retirement System	1.0	28.6	CC3043-A	

Combined Regular & Elected Positions At/Above FICA Maximum of \$142,800

Total	Personal	FTE's not eligible for		
FTE	Services	Health, Dental & Life		
0.0	0.0	0.0		

Agency:	Corporation Commission	
Program:	SLI Corporation Filings, Same-Day Service	٦

	poration Filings, Same-Day Service		
		FY 2021 Actual	FY 2022 Expd. Plan
FTE		3.0	3.0
	Expenditure Category Total	3.0	3.0
Appropriated			
CC2333-A Public Access Fund	d (Appropriated)	3.0	3.0
		3.0	3.0
	Fund Source Total	3.0	3.0
Personal Services		149.6	122.9
Boards and Commissions		0.0	0.0
	Expenditure Category Total	149.6	122.9
Appropriated			
CC2333-A Public Access Fund	d (Appropriated)	149.6	122.9
		149.6	122.9
	Fund Source Total	149.6	122.9
Employee Polated Evpenses		62.2	50.4
Employee Related Expenses	Expenditure Category Total	62.2	50.4
Appropriated	Exponential outegoly lotal	V2.2	
CC2333-A Public Access Fund	d (Appropriated)	62.2	50.4
CC2333-A Fublic Access Full	и (Арргорпасеи)		
		62.2	50.4
	Fund Source Total	62.2	50.4
Professional and Outside Serv	vices		0.0
External Prof/Outside Serv Bu	udg And Appn	0.0	
External Investment Services		0.0	
Other External Financial Serv	ices	0.0	
Attorney General Legal Service	ces	0.0	
External Legal Services		0.0	
External Engineer/Architect C	Cost - Exp	0.0	
External Engineer/Architect C	Cost- Cap	0.0	
Other Design		0.0	
Temporary Agency Services		0.0	
Hospital Services		0.0	
Other Medical Services		0.0	
Institutional Care		0.0	
Education And Training		0.0	
Vendor Travel		0.0	
Professional & Outside Service	es Excluded from Cost Alloca	0.0	
Vendor Travel - Non Reporta	ble	0.0	
External Telecom Consulting		0.0	
		0.0	
Costs related to those in cust			
Costs related to those in cust Non - Confidential Specialist I		0.0	
Non - Confidential Specialist I		0.0 0.0	

Agency:	Corporation Commission
Program:	SLI Corporation Filings, Same-Day Service

		FY 2021 Actual	FY 2022 Expd. Plan
	Expenditure Category Total	0.0	0.0
Appropriated			
CC2333-A Public Access Fur	nd (Appropriated)	0.0	0.0
		0.0	0.0
	Fund Source Total	0.0	0.0
Travel In-State		0.0	0.0
	Expenditure Category Total	0.0	0.0
Appropriated			
CC2333-A Public Access Fur	nd (Appropriated)	0.0	0.0
		0.0	0.0
	Fund Source Total	0.0	0.0
		0.0	U.U
Travel Out of State		0.0	0.0
	Expenditure Category Total	0.0	0.0
Appropriated			
CC2333-A Public Access Fur	nd (Appropriated)	0.0	0.0
CC2555 / Tublic / CCC55 / Ul	и (приорпасси)		
	Found Common Total	0.0	0.0
	Fund Source Total	0.0	0.0
Food		0.0	0.0
ı uuu	Expenditure Category Total	0.0	0.0
Annronriated	_Aponantalo Satogoly Total	0.0	0.0
Appropriated CC2333-A Public Access Fur	ad (Appropriated)	0.0	0.0
CC2333-A Public Access Fur	ій (Арргорпасей)	0.0	0.0
		0.0	0.0
	Fund Source Total	0.0	0.0
Aid to Organizations and Inc	dividuals	0.0	0.0
	Expenditure Category Total	0.0	0.0
Appropriated			
CC2333-A Public Access Fur	nd (Appropriated)	0.0	0.0
	(, , , , , , , , , , , , , , , , , , ,	0.0	0.0
	Fried Corner Total		
	Fund Source Total	0.0	0.0
Other Operating Expenses			244.4
Other Operating Expenditure	es Budg Approp	0.0	
	es Excluded from Cost Allocati	0.0	
Risk Management Charges 1		0.0	
Risk Management Deductible		0.0	
Risk Management Deductible		0.0	
Risk Management Deductible		0.0	
Risk Management Deductible		0.0	
		0.0	
		0.0	
Gen Liab- Non Physical-Taxa		0.0	
Gen Liab- Non Physical-Taxa Gross Proceeds Payments To		0.0	
Gen Liab- Non Physical-Taxa Gross Proceeds Payments To General Liability- Non-Taxab	ole- Self Ins	0.0	
Gen Liab- Non Physical-Taxa Gross Proceeds Payments To General Liability- Non-Taxab Medical Malpractice - Self-Ir	ole- Self Ins usured	0.0	
Gen Liab- Non Physical-Taxa Gross Proceeds Payments To General Liability- Non-Taxab Medical Malpractice - Self-In Automobile Liability - Self In	ole- Self Ins nsured nsured	0.0 0.0	
Gen Liab- Non Physical-Taxa Gross Proceeds Payments To General Liability- Non-Taxab Medical Malpractice - Self-In Automobile Liability - Self In General Property Damage -	ole- Self Ins nsured nsured Self- Insured	0.0 0.0 0.0	
Gen Liab- Non Physical-Taxa Gross Proceeds Payments To General Liability- Non-Taxab Medical Malpractice - Self-In Automobile Liability - Self In	ole- Self Ins Insured Insured Self- Insured e-Self Insured	0.0 0.0	

Agency:	Corporation Commission
Program:	SLI Corporation Filings, Same-Day Service

Trogram. CEI Corporation Fillings, Came-Day		
	FY 2021 Actual	FY 2022 Expd. Plan
Property Insurance Premiums	0.0	
Workers Compensation Benefit Payments	0.0	
Self Insurance - Administrative Fees	0.0	
Self Insurance - Premiums	0.0	
Self Insurance - Claim Payments	0.0	
Self Insurance - Pharmacy Claims	0.0	
Premium Tax On Altcs	0.0	
Other Insurance-Related Charges	0.0	
Internal Service Data Processing	0.0	
Internal Service Data Proc- Pc/Lan	0.0	
External Programming-Mainframe/Legacy	62.1	
External Programming- Pc/Lan/Serv/Web	0.0	
External Data Entry	0.0	
Othr External Data Proc-Mainframe/Legacy	0.0	
Othr External Data Proc-Pc/Lan/Serv/Web	0.0	
Pmt for AFIS Development & Usage	0.0	
Internal Service Telecommunications	0.0	
External Telecom Long Distance-In-State	1.9	
External Telecom Long Distance-Out-State	0.0	
Other External Telecommunication Service	0.0	
Electricity	0.0	
Sanitation Waste Disposal	0.0	
Water	0.0	
Gas And Fuel Oil For Buildings	0.0	
Other Utilities	0.0	
Building Rent Charges To State Agencies	84.6	
Priv Lease To Own Bld Rent Chrqs To Agy	0.0	
Cert Of Part Bld Rent Chrgs To Agy	0.0	
Rental Of Land And Buildings	0.0	
Rental Of Computer Equipment	0.0	
Rental Of Other Machinery And Equipment	0.0	
Miscellaneous Rent	0.0	
Interest On Overdue Payments	0.0	
All Other Interest Payments	0.0	
Internal Acct/Budg/Financial Svcs	0.0	
Other Internal Services	0.0	
Repair And Maintenance - Buildings	0.0	
Repair And Maintenance - Buildings Repair And Maintenance - Vehicles	0.0	
Repair And Maintenance - Venicles Repair And Maint - Mainframe And Legacy	0.0	
	0.0	
Repair And Maint-Pc/Lan/Serv/Web		
Repair And Maintenance - Other Equipment	0.0	
Other Repair And Maintenance	0.0	
Software Support And Maintenance	0.0	
Uniforms	0.0	
Inmate Clothing	0.0	
Security Supplies	0.0	
Office Supplies	0.0	
Computer Supplies	0.4	
Housekeeping Supplies	0.0	
Bedding And Bath Supplies	0.0	
Drugs And Medicine Supplies	0.0	

Agency:	Corporation Commission	
Program:	SLI Corporation Filings, Same-Day Service	

1 Togram. OLi Corporation i mings, Came-Day	Oct vice	
	FY 2021 Actual	FY 2022 Expd. Plar
Medical Supplies	0.0	
Dental Supplies	0.0	
Automotive And Transportation Fuels	0.0	
Automotive Lubricants And Supplies	0.0	
Rpr And Maint Supplies-Not Auto Or Build	0.0	
Repair And Maintenance Supplies-Building	0.0	
Other Operating Supplies	0.0	
Publications	0.0	
Aggregate Withheld Or Paid Commissions	0.0	
Lottery Prizes	0.0	
Lottery Distribution Costs	0.0	
Material for Further Processing	0.0	
Other Resale Supplies	0.0	
Loss On Sales Of Capital Assets	0.0	
Loss on Sales of Investments	0.0	
Employee Tuition Reimbursement-Graduate	0.0	
Employee Tuition Reimb Under-Grad/Other	0.0	
Conference Registration-Attendance Fees	0.0	
Other Education And Training Costs	0.0	
Advertising	0.0	
Sponsorships	0.0	
Internal Printing	0.0	
External Printing	0.0	
Photography	0.0	
Postage And Delivery	0.0	
Document shredding and Destruction Services	0.0	
Translation and Sign Language Services	0.0	
Distribution To State Universities	0.0	
Other Intrastate Distributions	0.0	
Awards	0.0	
Entertainment And Promotional Items	0.0	
Dues	0.0	
Books- Subscriptions And Publications	0.0	
Costs For Digital Image Or Microfilm	0.0	
Revolving Fund Advances	0.0	
Credit Card Fees Over Approved Limit	0.0	
Relief Bill Expenditures	0.0	
Surplus Property Distr To State Agencies	0.0	
Security Services	0.0	
Judgments - Damages	0.0	
ICA Payments to Claimants Confidential	0.0	
Jdgmnt-Confidential Restitution To Indiv	0.0	
Judgments - Non-Confidential Restitution	0.0	
Judgments - Punitive And Compensatory	0.0	
Pmts Made to Resolve/Disputes/Avoid Costs of Litigation	0.0	
Pmts For Contracted State Inmate Labor	0.0	
Payments To State Inmates	0.0	
Bad Debt Expense	0.0	
Interview Expense	0.0	
Employee Relocations-Nontaxable	0.0	
Employee Relocations-Taxable	0.0	

Agency:	Corporation Commission
Program:	SLI Corporation Filings, Same-Day Service

Program:	SLI Corporation Filings, Same-Day Service		
		FY 2021 Actual	FY 2022 Expd. Plar
Non-Confident	ial Invest/Legal/Law Enf	0.0	
	Invest/Legal/Undercover	0.0	
	Background Checks, Etc.	0.0	
	neous Operating	0.0	
	Expenditure Category Total	149.0	244.4
Appropriated			
	olic Access Fund (Appropriated)	149.0	244.4
		149.0	244.4
	Fund Source Total	149.0	244.4
Current Year E	expenditures		0.0
Capital Equipm	nent Budget And Approp	0.0	
Vehicles Capita	2	0.0	
Vehicles Capita		0.0	
Furniture Capit		0.0	
•	orks Of Art & Hist Treas/Coll Capital Purcha	0.0	
•	ks Of Art & Hist Treas/Coll Cap Purchase	0.0	
Furniture Capit		0.0	
· ·	ipment Capital Purchase	0.0	
	ipment Capital Lease	0.0	
	ation Equip-Capital Purchase	0.0	
	ation Equip-Capital Lease	0.0	
	ent Capital Purchase	0.0	
	ent Capital Leases	0.0	
	Licensed Software-Website	0.0	
Internally Gen	erated Software-Website	0.0	
Development i		0.0	
	Easement/Extraction Rights	0.0	
	purchased, licensed or internally generate	0.0	
	le assets acquired by capital lease	0.0	
	Asset Purchases	0.0	
	provement-Capital Purchase	0.0	
Other Capital A		0.0	
-	quip Budget And Approp	0.0	
	Capital Purchase	0.0	
Vehicles Non-C		0.0	
Furniture Non-	· Capital Purchase	0.0	
Works Of Art A	And Hist Treas-Non Capital	0.0	
	Capital Leases	0.0	
	ipment Non-Capital Purchase	0.0	
	ipment Non-Capital Lease	0.0	
	ip Non-Capital Purchase	0.0	
	ip Non-Capital Leases	0.0	
	ent Non-Capital Purchase	0.0	
	Capital Purchase	0.0	
•	ent Non-Capital Lease	0.0	
	Licensed Software/Website	0.0	
	erated Software/Website	0.0	
LICENSES AND		0.0	
		0.0	
	Easement/Extraction Exp ole Assets - Purchased, Licensed or Internall	0.0 0.0	

Agency:	Corporation Commission	
Program:	SLI Corporation Filings, Same-Day Service	

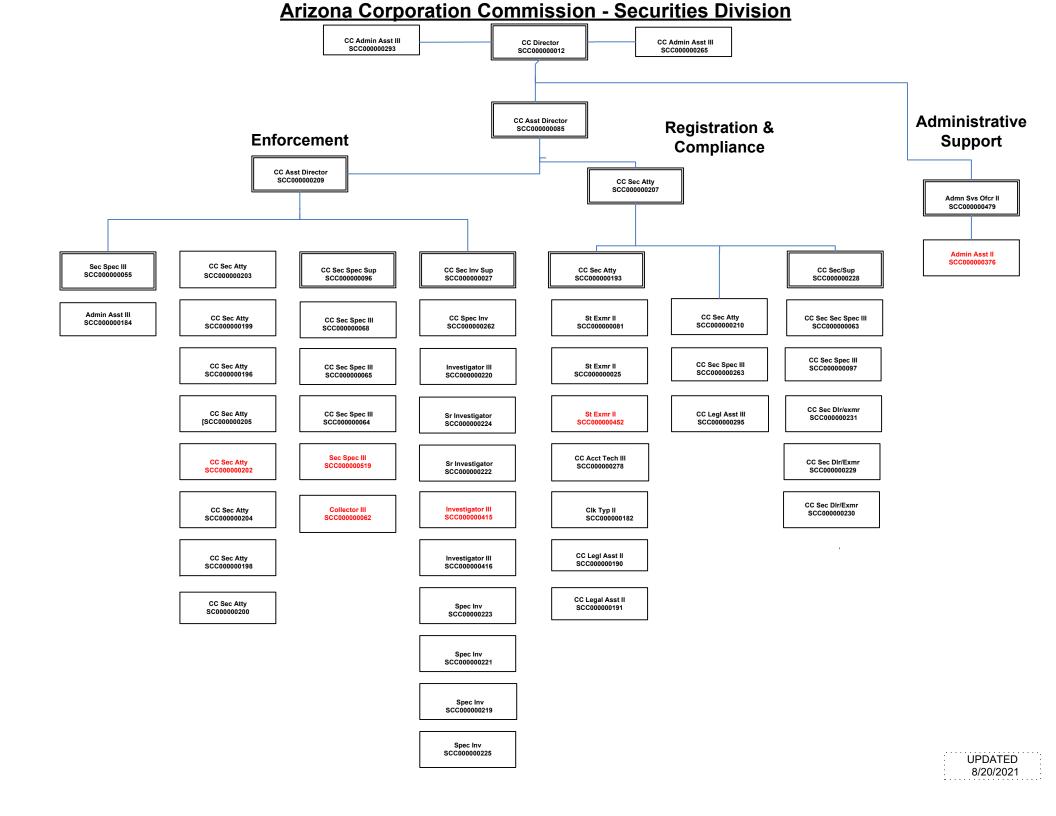
		FY 2021 Actual	FY 2022 Expd. Plan
Noncapital Software/Web	By Capital Lease	0.0	
Other Intangible Assets A	cquired by Capital Lease	0.0	
Other Long Lived Tangible	e Assets to be Expenses	0.0	
Non-Capital Equipment Ex	xcluded from Cost Allocation	0.0	
	Expenditure Category Total	0.0	0.0
Appropriated			
CC2333-A Public Access I	Fund (Appropriated)	0.0	0.0
		0.0	0.0
	Fund Source Total	0.0	0.0
Capital Outlay		0.0	0.0
·	Expenditure Category Total	0.0	0.0
Appropriated			
CC2333-A Public Access I	Fund (Appropriated)	0.0	0.0
		0.0	0.0
	Fund Source Total	0.0	0.0
Debt Service		0.0	0.0
	Expenditure Category Total	0.0	0.0
Appropriated			
CC2333-A Public Access I	Fund (Appropriated)	0.0	0.0
		0.0	0.0
	Fund Source Total	0.0	0.0
Cost Allocation		0.0	0.0
	Expenditure Category Total	0.0	0.0
Appropriated			
CC2333-A Public Access I	Fund (Appropriated)	0.0	0.0
		0.0	0.0
	Fund Source Total	0.0	0.0
Transfers		0.0	0.0
	Expenditure Category Total	0.0	0.0
Appropriated			
CC2333-A Public Access I	Fund (Appropriated)	0.0	0.0
		0.0	0.0
	Fund Source Total	0.0	0.0

Employee Retirement Coverage	j	Personal	
Retirement System	FTE	Services	Fund#
Arizona State Retirement System	3.0	122.9	CC2333-A

Combined Regular & Elected Positions At/Above FICA Maximum of \$142,800

Total Personal FTE's not eligible for Health, Dental & Life

0.0 0.0 0.0 0.0



Program Summary of Expenditures and Budget Request

Agency: Corporation Commission
Program: Securities

Program Summary	4,711.0			
	4.711.0			
4-1 Securities	.,, ==.0	4,663.2	0.0	4,663.2
Program Summary Total:	4,711.0	4,663.2	0.0	4,663.2
Expenditure Categories				
0000 FTE Positions	45.0	49.0	0.0	49.0
6000 Personal Services	3,118.4	3,168.3	0.0	3,168.3
6100 Employee Related Expenses	1,203.4	1,235.6	0.0	1,235.6
6200 Professional and Outside Services	89.6	74.4	0.0	74.4
6500 Travel In-State	14.1	21.0	0.0	21.0
6600 Travel Out of State	0.0	12.0	0.0	12.0
6700 Food	0.0	0.0	0.0	0.0
6800 Aid to Organizations and Individuals	0.0	0.0	0.0	0.0
7000 Other Operating Expenses	283.7	151.9	0.0	151.9
8000 Equipment	1.8	0.0	0.0	0.0
8100 Capital Outlay	0.0	0.0	0.0	0.0
8600 Debt Service	0.0	0.0	0.0	0.0
9000 Cost Allocation	0.0	0.0	0.0	0.0
9100 Transfers	0.0	0.0	0.0	0.0
Expenditure Categories To	otal: 4,711.0	4,663.2	0.0	4,663.2
Fund Source				
Appropriated Funds				
CC2264-A Securities Regulatory & Enforcement (A	ppropriate 4,032.8	4,005.2	0.0	4,005.2
CC2404-A Securities Investment Management Fun	d (Approp 678.2	658.0	0.0	658.0
	4,711.0	4,663.2	0.0	4,663.2
Fund Source Total:	4,711.0	4,663.2	0.0	4,663.2

Date Printed: 8/24/2021 9:10:41 AM

Agency:		Corporation Commission					
Program	1:	Securities					
				FY 2021 Actual	FY 2022 Expd. Plan	FY 2023 Fund. Issue	FY 2023 Total Request
Fund:	CC2264-A	Securities Regulatory & E	nforcem	ent (Appropriat	ted)		
Progran	n Expenditures						
	COST CENTER	PROGRAM BUDGET UNIT					
4-1	Securities			4,032.8	4,005.2	0.0	4,005.2
			Total	4,032.8	4,005.2	0.0	4,005.2
Appropr	riated Funding						
Expendit	ure Categories	_					
ı	FTE Positions			35.0	38.0	0.0	38.0
	Personal Serv	rices		2,649.4	2,691.5	0.0	2,691.5
	Employee Rel	ated Expenses		994.8	1,054.4	0.0	1,054.4
	Professional a	and Outside Services		89.6	74.4	0.0	74.4
	Travel In-Stat	te		14.1	21.0	0.0	21.0
	Travel Out of	State		0.0	12.0	0.0	12.0
	Food			0.0	0.0	0.0	0.0
	Aid to Organi	zations and Individuals		0.0	0.0	0.0	0.0
	Other Operat	ing Expenses		283.1	151.9	0.0	151.9
	Equipment			1.8	0.0	0.0	0.0
	Capital Outlay	/		0.0	0.0	0.0	0.0
	Debt Service			0.0	0.0	0.0	0.0
	Cost Allocatio	n		0.0	0.0	0.0	0.0
	Transfers			0.0	0.0	0.0	0.0
Expendit	ure Categories	Total:		4,032.8	4,005.2	0.0	4,005.2
Fund CC	2264-A Total:		•	4,032.8	4,005.2	0.0	4,005.2

Agen	cy: Corporation Cor	mmission				
Prog	ram: Securities					
		_	FY 2021 Actual	FY 2022 Expd. Plan	FY 2023 Fund. Issue	FY 2023 Total Reques
Fund	: CC2404-A Securities Inves	tment Managemen	t Fund (Approլ	oriated)		
Prog	ram Expenditures					
	COST CENTER/PROGRAM BUDG	GET UNIT				
4-1	Securities		678.2	658.0	0.0	658.0
		Total	678.2	658.0	0.0	658.0
Appr	opriated Funding					
xpen	diture Categories					
	FTE Positions		10.0	11.0	0.0	11.0
	Personal Services		469.0	476.8	0.0	476.8
	Employee Related Expenses		208.6	181.2	0.0	181.2
	Professional and Outside Service	es	0.0	0.0	0.0	0.0
	Travel In-State		0.0	0.0	0.0	0.0
	Travel Out of State		0.0	0.0	0.0	0.0
	Food		0.0	0.0	0.0	0.0
	Aid to Organizations and Individ	duals	0.0	0.0	0.0	0.0
	Other Operating Expenses		0.6	0.0	0.0	0.0
	Equipment		0.0	0.0	0.0	0.0
	Capital Outlay		0.0	0.0	0.0	0.0
	Debt Service		0.0	0.0	0.0	0.0
	Cost Allocation		0.0	0.0	0.0	0.0
	Transfers		0.0	0.0	0.0	0.0
Expen	diture Categories Total:		678.2	658.0	0.0	658.0
und	CC2404-A Total:	-	678.2	658.0	0.0	658.0
rogra	am 4 Total:	_	4,711.0	4,663.2	0.0	4,663.2

Program Budget Unit Summary of Expenditures and Budget Request for All Funds

Agency: Corporation Commission
Program: Securities

		FY 2021	FY 2022	FY 2023	FY 2023
Expen	diture Categories	Actual	Expd. Plan	Fund. Issue	Total Request
0000	FTE	45.0	49.0	0.0	49.0
6000	Personal Services	3,118.4	3,168.3	0.0	3,168.3
6100	Employee Related Expenses	1,203.4	1,235.6	0.0	1,235.6
6200	Professional and Outside Services	89.6	74.4	0.0	74.4
6500	Travel In-State	14.1	21.0	0.0	21.0
6600	Travel Out of State	0.0	12.0	0.0	12.0
6700	Food	0.0	0.0	0.0	0.0
6800	Aid to Organizations and Individuals	0.0	0.0	0.0	0.0
7000	Other Operating Expenses	283.7	151.9	0.0	151.9
8000	Equipment	1.8	0.0	0.0	0.0
8100	Capital Outlay	0.0	0.0	0.0	0.0
8600	Debt Service	0.0	0.0	0.0	0.0
9000	Cost Allocation	0.0	0.0	0.0	0.0
9100	Transfers	0.0	0.0	0.0	0.0
	Expenditure Categories Total:	4,711.0	4,663.2	0.0	4,663.2
Fund	Source				
Approp	riated Funds				
CC226	54-A Securities Regulatory & Enforcement (Appropriate	4,032.8	4,005.2	0.0	4,005.2
CC240	04-A Securities Investment Management Fund (Approp	678.2	658.0	0.0	658.0
		4,711.0	4,663.2	0.0	4,663.2
	Fund Source Total:	4,711.0	4,663.2	0.0	4,663.2

gency:	Corporation Commission				
		FY 2021	FY 2022	FY 2023	FY 2023
		Actual	Expd. Plan	Fund. Issue	Total Reque
rogram:	Securities				
Fund:	CC2264-A Securities Regulatory & Enf	orcement			
Appropr	iated				
0000	FTE	35.0	38.0	0.0	38
6000	Personal Services	2,649.4	2,691.5	0.0	2,691
6100	Employee Related Expenses	994.8	1,054.4	0.0	1,054
6200	Professional and Outside Services	89.6	74.4	0.0	74
6500	Travel In-State	14.1	21.0	0.0	21
6600	Travel Out of State	0.0	12.0	0.0	12
6700	Food	0.0	0.0	0.0	(
6800	Aid to Organizations and Individuals	0.0	0.0	0.0	(
7000	Other Operating Expenses	283.1	151.9	0.0	15:
8000	Equipment	1.8	0.0	0.0	(
8100	Capital Outlay	0.0	0.0	0.0	(
8600	Debt Service	0.0	0.0	0.0	(
9000	Cost Allocation	0.0	0.0	0.0	(
9100	Transfers	0.0	0.0	0.0	(
Appro	priated Total:	4,032.8	4,005.2	0.0	4,00
Fund Total	:	4,032.8	4,005.2	0.0	4,00
Fund:	CC2404-A Securities Investment Mana	gement Fund			
Appropr	iated				
0000	FTE	10.0	11.0	0.0	11
6000	Personal Services	469.0	476.8	0.0	476
6100	Employee Related Expenses	208.6	181.2	0.0	18:
6200	Professional and Outside Services	0.0	0.0	0.0	(
6500	Travel In-State	0.0	0.0	0.0	(
6600	Travel Out of State	0.0	0.0	0.0	(
6700	Food	0.0	0.0	0.0	(
6800	Aid to Organizations and Individuals	0.0	0.0	0.0	(
7000	Other Operating Expenses	0.6	0.0	0.0	(
8000	Equipment	0.0	0.0	0.0	(
8100	Capital Outlay	0.0	0.0	0.0	(

Agency:	Corporation Commission	on			
		FY 2021	FY 2022	FY 2023	FY 2023
		Actual	Expd. Plan	Fund. Issue	Total Request
Program:	Securities				
Fund:	CC2404-A Securities Investmen	nt Management Fund			
Appropr	iated				
8600	Debt Service	0.0	0.0	0.0	0.0
9000	Cost Allocation	0.0	0.0	0.0	0.0
9100	Transfers	0.0	0.0	0.0	0.0
Appro	priated Total:	678.2	658.0	0.0	658.0
Fund Total	:	678.2	658.0	0.0	658.0
rogram Total	For Selected Funds:	4,711.0	4,663.2	0.0	4,663.2

Agency: Corporati	on Commission		
Program: Securities	s		
		FY 2021 Actual	FY 2022 Expd. Plan
FTE		45.0	49.0
	Expenditure Category Total	45.0	49.0
Appropriated			
CC2264-A Securities Regulator	ry & Enforcement (Appropriated)	35.0	38.0
CC2404-A Securities Investme	nt Management Fund (Appropriated)	10.0	11.0
		45.0	49.0
	Fund Source Total	45.0	49.0
Personal Services		3,118.4	3,168.3
Boards and Commissions		0.0	0.0
	Expenditure Category Total	3,118.4	3,168.3
Appropriated CC2264-A Socurities Populates	ry & Enforcement (Appropriated)	2 640 4	2 601 5
		2,649.4 469.0	2,691.5
CCZTUT-A SECUNICES INVESTINE	nt Management Fund (Appropriated)	-	476.8
	Fund Source Total	3,118.4	3,168.3
	Fund Source Total	3,118.4	3,168.3
Employee Related Expenses		1,203.4	1,235.6
	Expenditure Category Total	1,203.4	1,235.6
Appropriated			
	ry & Enforcement (Appropriated)	994.8	1,054.4
CC2404-A Securities Investme	ent Management Fund (Appropriated)	208.6	181.2
		1,203.4	1,235.6
	Fund Source Total	1,203.4	1,235.6
Professional and Outside Servi	ces		74.4
External Prof/Outside Serv Bud	lg And Appn	0.0	
External Investment Services		0.0	
Other External Financial Service	es	0.0	
Attorney General Legal Service	es	0.0	
External Legal Services		79.9	
External Engineer/Architect Co	st - Exp	0.0	
External Engineer/Architect Co	st- Cap	0.0	
Other Design		0.0	
Temporary Agency Services		9.7	
Hospital Services		0.0	
Other Medical Services		0.0	
Institutional Care		0.0	
Education And Training		0.0	
Vendor Travel		0.0	
Professional & Outside Service		0.0	
Vendor Travel - Non Reportable		0.0	
External Telecom Consulting S		0.0	
Costs related to those in custo		0.0	
Non - Confidential Specialist Fe	ees	0.0	
Confidential Specialist Fees		0.0	
Outside Actuarial Costs	Consises	0.0	
Other Professional And Outside	e del vices	0.0	

Agency:	Corporation Commission
Program:	Securities

Trogram: Gecurities		
	FY 2021 Actual	FY 2022 Expd. Plan
Expenditure Category Total	89.6	74.4
Appropriated CC2264-A Securities Regulatory & Enforcement (Appropriated)	89.6	74.4
COLLO IVI COCCINGO POGULACIO, C. LINGUOLICIO (PPPOPULACIO)	89.6	74.4
Fund Source Total	89.6	74.4
Travel In-State	14.1	21.0
Expenditure Category Total	14.1	21.0
Appropriated CC2364 A Sequities Regulatory & Enforcement (Appropriated)	141	21.0
CC2264-A Securities Regulatory & Enforcement (Appropriated)	14.1	21.0
- 10	14.1	21.0
Fund Source Total	14.1	21.0
Travel Out of State	0.0	12.0
Expenditure Category Total	0.0	12.0
Appropriated		
CC2264-A Securities Regulatory & Enforcement (Appropriated)	0.0	12.0
	0.0	12.0
Fund Source Total	0.0	12.0
Food	0.0	0.0
Expenditure Category Total	0.0	0.0
Appropriated		
CC2264-A Securities Regulatory & Enforcement (Appropriated)	0.0	0.0
	0.0	0.0
Fund Source Total	0.0	0.0
Aid to Organizations and Individuals	0.0	0.0
Expenditure Category Total	0.0	0.0
Appropriated		
CC2264-A Securities Regulatory & Enforcement (Appropriated)	0.0	0.0
2 , (1)	0.0	0.0
Fund Source Total	0.0	0.0
Other Operating Expenses		151.9
Other Operating Expenditures Budg Approp	0.0	
Other Operating Expenditures Excluded from Cost Allocati	0.0	
Risk Management Charges To State Agency	0.0	
Risk Management Deductible - Indemnity	0.0	
Risk Management Deductible - Legal	0.0	
Risk Management Deductible - Medical	0.0	
Risk Management Deductible - Other	0.0	
Gen Liab- Non Physical-Taxable- Self Ins	0.0	
Gross Proceeds Payments To Attorneys	0.0	
General Liability- Non-Taxable- Self Ins	0.0	
Medical Malpractice - Self-Insured	0.0	
Automobile Liability - Self Insured	0.0	
General Property Damage - Self- Insured	0.0	
Automobile Physical Damage-Self Insured	0.0	
Liability Insurance Premiums	0.0	

Agency:	Corporation Commission	
Program:	Securities	

Trogram. Occurres		
	FY 2021 Actual	FY 2022 Expd. Plan
Property Insurance Premiums	0.0	
Workers Compensation Benefit Payments	0.0	
Self Insurance - Administrative Fees	0.0	
Self Insurance - Premiums	0.0	
Self Insurance - Claim Payments	0.0	
Self Insurance - Pharmacy Claims	0.0	
Premium Tax On Altcs	0.0	
Other Insurance-Related Charges	0.2	
Internal Service Data Processing	0.0	
Internal Service Data Proc- Pc/Lan	0.0	
External Programming-Mainframe/Legacy	34.5	
External Programming- Pc/Lan/Serv/Web	0.0	
External Data Entry	0.0	
Othr External Data Proc-Mainframe/Legacy	0.0	
Othr External Data Proc-Pc/Lan/Serv/Web	0.0	
Pmt for AFIS Development & Usage	0.0	
Internal Service Telecommunications	0.0	
External Telecom Long Distance-In-State	41.1	
External Telecom Long Distance-Out-State	0.0	
Other External Telecommunication Service	0.0	
Electricity	0.0	
Sanitation Waste Disposal	0.0	
Water	0.0	
Gas And Fuel Oil For Buildings	0.0	
Other Utilities	0.0	
Building Rent Charges To State Agencies	0.0	
Priv Lease To Own Bld Rent Chrgs To Agy	0.0	
Cert Of Part Bld Rent Chrgs To Agy	0.0	
Rental Of Land And Buildings	0.0	
Rental Of Computer Equipment	0.0	
Rental Of Other Machinery And Equipment	0.0	
Miscellaneous Rent	0.0	
Interest On Overdue Payments	0.0	
All Other Interest Payments	0.0	
Internal Acct/Budg/Financial Svcs	0.0	
Other Internal Services	5.4	
Repair And Maintenance - Buildings	0.0	
Repair And Maintenance - Vehicles	0.0	
Repair And Maint - Mainframe And Legacy	0.0	
Repair And Maint-Pc/Lan/Serv/Web	0.0	
Repair And Maintenance - Other Equipment	4.1	
Other Repair And Maintenance	0.3	
Software Support And Maintenance	132.1	
Uniforms	0.0	
Inmate Clothing	0.0	
Security Supplies	0.0	
Office Supplies	7.9	
Computer Supplies	8.5	
Housekeeping Supplies	0.0	
Bedding And Bath Supplies	0.0	
Drugs And Medicine Supplies	0.0	

Agency:	Corporation Commission	
Program:	Securities	

r rogram. Occurres		
	FY 2021 Actual	FY 2022 Expd. Plar
Medical Supplies	0.0	
Dental Supplies	0.0	
Automotive And Transportation Fuels	0.0	
Automotive Lubricants And Supplies	0.0	
Rpr And Maint Supplies-Not Auto Or Build	0.0	
Repair And Maintenance Supplies-Building	0.0	
Other Operating Supplies	2.0	
Publications	0.0	
Aggregate Withheld Or Paid Commissions	0.0	
Lottery Prizes	0.0	
Lottery Distribution Costs	0.0	
Material for Further Processing	0.0	
Other Resale Supplies	0.0	
Loss On Sales Of Capital Assets	0.0	
Loss on Sales of Investments	0.0	
Employee Tuition Reimbursement-Graduate	0.0	
Employee Tuition Reimb Under-Grad/Other	0.0	
Conference Registration-Attendance Fees	0.6	
Other Education And Training Costs	7.4	
Advertising	0.8	
Sponsorships	0.0	
Internal Printing	1.4	
External Printing	0.0	
Photography	0.0	
Postage And Delivery	1.7	
Document shredding and Destruction Services	0.0	
Translation and Sign Language Services	0.8	
Distribution To State Universities	0.0	
Other Intrastate Distributions	0.0	
Awards	0.1	
Entertainment And Promotional Items	0.0	
Dues	11.3	
Books- Subscriptions And Publications	13.8	
Costs For Digital Image Or Microfilm	0.0	
Revolving Fund Advances	0.0	
Credit Card Fees Over Approved Limit	0.0	
Relief Bill Expenditures	0.0	
Surplus Property Distr To State Agencies	0.0	
Security Services	0.0	
Judgments - Damages	0.0	
ICA Payments to Claimants Confidential	0.0	
Jdgmnt-Confidential Restitution To Indiv	0.0	
Judgments - Non-Confidential Restitution	0.0	
Judgments - Punitive And Compensatory	0.0	
Pmts Made to Resolve/Disputes/Avoid Costs of Litigation	0.0	
Pmts For Contracted State Inmate Labor	0.0	
Payments To State Inmates	0.0	
Bad Debt Expense	0.0	
Interview Expense	0.0	
Employee Relocations-Nontaxable	0.0	
Employee Relocations-Taxable	0.0	

Agency:	Corporation Commission
Program:	Securities

Program: Securitie	es		
		FY 2021 Actual	FY 2022 Expd. Plan
Non-Confidential Invest/Legal	I/I aw Enf	0.0	
Conf/Sensitive Invest/Legal/U	•	0.0	
Fingerprinting, Background Cl		2.1	
Other Miscellaneous Operation		7.6	
outer i iloccitaticous operatii.	Expenditure Category Total	283.7	151.9
Appropriated	,		
	ory & Enforcement (Appropriated)	283.1	151.9
	ent Management Fund (Appropriated)	0.6	0.0
CC2 10 1 A Securites investin	icht Hanagement Fana (Appropriatea)	283.7	
	Front Correct Total		151.9
	Fund Source Total	283.7	151.9
Current Year Expenditures			0.0
Capital Equipment Budget An	d Approp	0.0	
Vehicles Capital Purchase		0.0	
Vehicles Capital Leases		0.0	
Furniture Capital Purchase		0.0	
Depreciable Works Of Art & H	list Treas/Coll Capital Purcha	0.0	
Non Depr Works Of Art & His	•	0.0	
Furniture Capital Leases		0.0	
Computer Equipment Capital	Purchase	0.0	
Computer Equipment Capital		0.0	
Telecommunication Equip-Cap		0.0	
Telecommunication Equip-Cap		0.0	
Other Equipment Capital Purc		0.0	
Other Equipment Capital Leas		0.0	
Purchased Or Licensed Softwa		0.0	
Internally Generated Software	e-Website	0.0	
Development in Progress		0.0	
Right-Of-Way/Easement/Extra	action Rights	0.0	
Oth Int Assets purchased, lie		0.0	
Other intangible assets acquir		0.0	
Other Capital Asset Purchases		0.0	
Leasehold Improvement-Capi		0.0	
Other Capital Asset Leases	tai i ai chase	0.0	
Non-Capital Equip Budget And	d Annron	0.0	
Vehicles Non-Capital Purchase		0.0	
Vehicles Non-Capital Leases		0.0	
Furniture Non-Capital Purchas	50	1.8	
Works Of Art And Hist Treas-		0.0	
	моп Сарісаі	0.0	
Furniture Non-Capital Leases	nital Durchase	0.0	
Computer Equipment Non-Ca	•		
Computer Equipment Non-Ca		0.0	
Telecomm Equip Non-Capital		0.0	
Telecomm Equip Non-Capital		0.0	
Other Equipment Non-Capital		0.0	
Weapons Non-Capital Purchas		0.0	
Other Equipment Non-Capital		0.0	
Purchased Or Licensed Softwa		0.0	
Internally Generated Software	e/vvedsite	0.0	
LICENSES AND PERMITS		0.0	
Right-Of-Way/Easement/Extra	action Exp	0.0	

Agency:	Corporation Commission	
Program:	Securities	

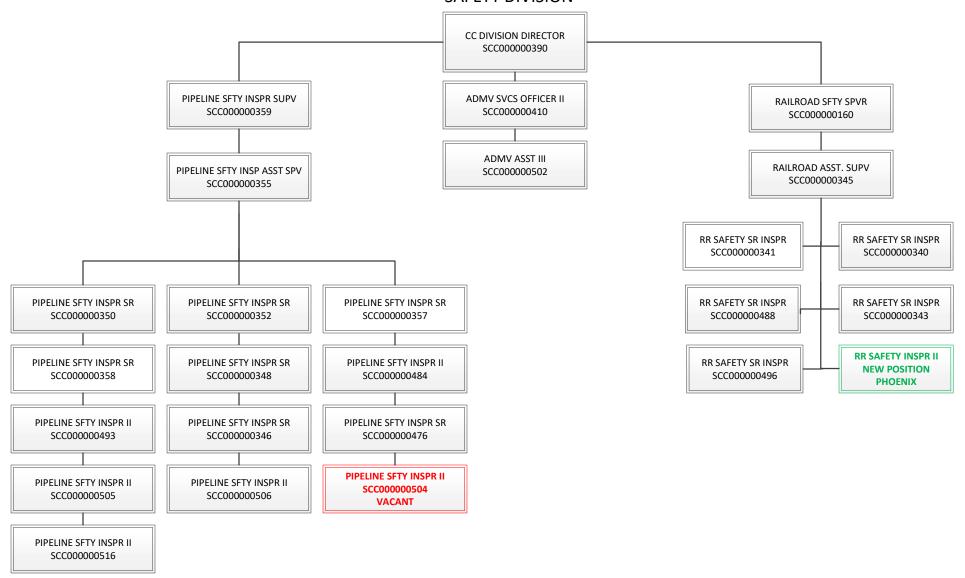
		FY 2021	FY 2022
		Actual	Expd. Plan
Other Intangible Assets - Pr	urchased, Licensed or Internall	0.0	
Noncapital Software/Web B	By Capital Lease	0.0	
Other Intangible Assets Acc	quired by Capital Lease	0.0	
Other Long Lived Tangible	Assets to be Expenses	0.0	
Non-Capital Equipment Exc		0.0	
	Expenditure Category Total	1.8	0.0
Appropriated			
CC2264-A Securities Regula	atory & Enforcement (Appropriated)	1.8	0.0
		1.8	0.0
	Fund Source Total	1.8	0.0
Capital Outlay		0.0	0.0
	Expenditure Category Total	0.0	0.0
Appropriated			
CC2264-A Securities Regula	atory & Enforcement (Appropriated)	0.0	0.0
		0.0	0.0
	Fund Source Total	0.0	0.0
Debt Service		0.0	0.0
	Expenditure Category Total	0.0	0.0
Appropriated			
CC2264-A Securities Regula	atory & Enforcement (Appropriated)	0.0	0.0
		0.0	0.0
	Fund Source Total	0.0	0.0
Cost Allocation		0.0	0.0
	Expenditure Category Total	0.0	0.0
Appropriated			
CC2264-A Securities Regula	atory & Enforcement (Appropriated)	0.0	0.0
		0.0	0.0
	Fund Source Total	0.0	0.0
Transfers		0.0	0.0
	Expenditure Category Total	0.0	0.0
Appropriated			
CC2264-A Securities Regula	atory & Enforcement (Appropriated)	0.0	0.0
		0.0	0.0

Employee Retirement Coverage		Personal	
Retirement System	FTE	Services	Fund#
Arizona State Retirement System	11.0	476.8	CC2404-A
Arizona State Retirement System	38 0	2 691 5	CC2264-A

Combined Regular & Elected Positions At/Above FICA Maximum of \$142,800

Total	Personal	FTE's not eligible for	
FTE	Services	Health, Dental & Life	
0.0	0.0	0.0	

ARIZONA CORPORATION COMMISSION SAFETY DIVISION



Program Summary of Expenditures and Budget Request

Agency: Corporation Commission
Program: Railroad Safety

		FY 2021 Actual	FY 2022 Expd. Plan	FY 2023 Fund. Issue	FY 2023 Total Reques
Progr	am Summary				
5-1	Railroad Safety	818.4	847.9	196.0	1,043.9
	Program Summary Total:	818.4	847.9	196.0	1,043.9
Expe	nditure Categories				
0000	FTE Positions	7.0	7.0	0.0	7.0
6000	Personal Services	493.5	473.8	139.0	612.8
6100	Employee Related Expenses	209.7	203.7	55.6	259.3
6200	Professional and Outside Services	2.9	3.7	0.0	3.7
6500	Travel In-State	100.6	120.0	0.0	120.0
6600	Travel Out of State	0.1	12.5	0.0	12.5
6700	Food	0.0	0.0	0.0	0.0
6800	Aid to Organizations and Individuals	0.0	0.0	0.0	0.0
7000	Other Operating Expenses	10.3	14.4	1.4	15.8
8000	Equipment	1.3	19.8	0.0	19.8
8100	Capital Outlay	0.0	0.0	0.0	0.0
8600	Debt Service	0.0	0.0	0.0	0.0
9000	Cost Allocation	0.0	0.0	0.0	0.0
9100	Transfers	0.0	0.0	0.0	0.0
	Expenditure Categories Total:	818.4	847.9	196.0	1,043.9
Fund	Source				
Appro	priated Funds				
AA10	00-A General Fund (Appropriated)	634.3	608.0	196.0	804.0
CC21	72-A Utility Regulation Revolving (Appropriated)	182.8	207.6	0.0	207.6
		817.1	815.6	196.0	1,011.6
	opropriated Funds				
CC20	00-N Federal Grants Fund (Non-Appropriated)	1.3	32.3	0.0	32.3
		1.3	32.3	0.0	32.3
	Fund Source Total:	818.4	847.9	196.0	1,043.9

Agency:	Corporation Commission					
Program:	Railroad Safety					
			FY 2021 Actual	FY 2022 Expd. Plan	FY 2023 Fund. Issue	FY 2023 Total Reques
Fund: AA1000-A	General Fund (Appropriated)				
Program Expenditures	5					
COST CENTE	R/PROGRAM BUDGET UNIT					
-1 Railroad Safety			634.3	608.0	196.0	804.0
	٦	Total	634.3	608.0	196.0	804.0
Appropriated Funding						
xpenditure Categories	5					
FTE Positions			6.2	6.2	0.0	6.2
Personal Se	rvices		445.1	425.2	139.0	564.2
Employee R	elated Expenses		186.3	182.8	55.6	238.4
Professional	and Outside Services		0.0	0.0	0.0	0.0
Travel In-St	ate		2.8	0.0	0.0	0.0
Travel Out of	of State		0.1	0.0	0.0	0.0
Food			0.0	0.0	0.0	0.0
Aid to Orgai	nizations and Individuals		0.0	0.0	0.0	0.0
Other Opera	ating Expenses		0.0	0.0	1.4	1.4
Equipment			0.0	0.0	0.0	0.0
Capital Outl	ay		0.0	0.0	0.0	0.0
Debt Service	9		0.0	0.0	0.0	0.0
Cost Allocat	ion		0.0	0.0	0.0	0.0
Transfers			0.0	0.0	0.0	0.0
xpenditure Categories	s Total:		634.3	608.0	196.0	804.0
und AA1000-A Total:		_	634.3	608.0	196.0	804.0

Agency:		Corporation Commission					
Program	n:	Railroad Safety					
			_	FY 2021 Actual	FY 2022 Expd. Plan	FY 2023 Fund. Issue	FY 2023 Total Request
Fund:	CC2000-N	Federal Grants Fund (Non	-Approp	riated)			
Program	n Expenditures						
	COST CENTER	PROGRAM BUDGET UNIT					
5-1 F	Railroad Safety			1.3	32.3	0.0	32.3
			Total	1.3	32.3	0.0	32.3
Non-App	propriated Fund	ding					
Expendit	ure Categories						
	Personal Serv	vices		0.0	0.0	0.0	0.0
	Employee Re	lated Expenses		0.0	0.0	0.0	0.0
	Professional a	and Outside Services		0.0	0.0	0.0	0.0
	Travel In-Sta	te		0.0	0.0	0.0	0.0
	Travel Out of	f State		0.0	12.5	0.0	12.5
	Food			0.0	0.0	0.0	0.0
	_	izations and Individuals		0.0	0.0	0.0	0.0
	•	ting Expenses		0.0	0.0	0.0	0.0
	Equipment			1.3	19.8	0.0	19.8
	Capital Outla	у		0.0	0.0	0.0	0.0
	Debt Service			0.0	0.0	0.0	0.0
	Cost Allocatio	on		0.0	0.0	0.0	0.0
	Transfers			0.0	0.0	0.0	0.0
Expendit	ure Categories	Total:		1.3	32.3	0.0	32.3
Fund CC	2000-N Total:		•	1.3	32.3	0.0	32.3

Agen	cy: Corporation Co	ommission				
Prog	ram: Railroad Safety	<i>(</i>				
			FY 2021 Actual	FY 2022 Expd. Plan	FY 2023 Fund. Issue	FY 2023 Total Request
Fund	: CC2172-A Utility Regulati	on Revolving (Appr	opriated)			
Prog	ram Expenditures					
	COST CENTER/PROGRAM BUD	OGET UNIT				
5-1	Railroad Safety		182.8	207.6	0.0	207.6
		Total	182.8	207.6	0.0	207.6
Appr	opriated Funding					
Expen	diture Categories					
	FTE Positions		0.8	0.8	0.0	0.8
	Personal Services		48.4	48.6	0.0	48.6
	Employee Related Expenses		23.4	20.9	0.0	20.9
	Professional and Outside Servi	ces	2.9	3.7	0.0	3.7
	Travel In-State		97.8	120.0	0.0	120.0
	Travel Out of State		0.0	0.0	0.0	0.0
	Food		0.0	0.0	0.0	0.0
	Aid to Organizations and Indiv	iduals	0.0	0.0	0.0	0.0
	Other Operating Expenses		10.3	14.4	0.0	14.4
	Equipment		0.0	0.0	0.0	0.0
	Capital Outlay		0.0	0.0	0.0	0.0
	Debt Service		0.0	0.0	0.0	0.0
	Cost Allocation		0.0	0.0	0.0	0.0
	Transfers		0.0	0.0	0.0	0.0
Expen	diture Categories Total:		182.8	207.6	0.0	207.6
=und	CC2172-A Total:	•	182.8	207.6	0.0	207.6
Progra	am 5 Total:	•	818.4	847.9	196.0	1,043.9

Date Printed: 8/24/2021 9:26:37 AM

Program Budget Unit Summary of Expenditures and Budget Request for All Funds

Agency: Corporation Commission
Program: Railroad Safety

Expe	nditure Categories	FY 2021 Actual	FY 2022 Expd. Plan	FY 2023 Fund. Issue	FY 2023 Total Request
0000	FTE	7.0	7.0	0.0	7.0
6000	Personal Services	493.5	473.8	139.0	612.8
6100	Employee Related Expenses	209.7	203.7	55.6	259.3
6200	Professional and Outside Services	2.9	3.7	0.0	3.7
6500	Travel In-State	100.6	120.0	0.0	120.0
6600	Travel Out of State	0.1	12.5	0.0	12.5
6700	Food	0.0	0.0	0.0	0.0
6800	Aid to Organizations and Individuals	0.0	0.0	0.0	0.0
7000	Other Operating Expenses	10.3	14.4	1.4	15.8
8000	Equipment	1.3	19.8	0.0	19.8
8100	Capital Outlay	0.0	0.0	0.0	0.0
8600	Debt Service	0.0	0.0	0.0	0.0
9000	Cost Allocation	0.0	0.0	0.0	0.0
9100	Transfers	0.0	0.0	0.0	0.0
	Expenditure Categories Total:	818.4	847.9	196.0	1,043.9
Fund	Source				
	priated Funds				
	00-A General Fund (Appropriated)	634.3	608.0	196.0	804.0
CC21	72-A Utility Regulation Revolving (Appropriated)	182.8	207.6	0.0	207.6
		817.1	815.6	196.0	1,011.6
Non-A	ppropriated Funds				
CC20	00-N Federal Grants Fund (Non-Appropriated)	1.3	32.3	0.0	32.3
		1.3	32.3	0.0	32.3
	Fund Source Total:	818.4	847.9	196.0	1,043.9

		FY 2021	FY 2022	FY 2023	FY 2023
		Actual	Expd. Plan	Fund. Issue	Total Reque
rogram:	Railroad Safety				
Fund:	AA1000-A General Fund				
Appropr	iated				
0000	FTE	6.2	6.2	0.0	6
6000	Personal Services	445.1	425.2	139.0	564
6100	Employee Related Expenses	186.3	182.8	55.6	238
6200	Professional and Outside Services	0.0	0.0	0.0	(
6500	Travel In-State	2.8	0.0	0.0	(
6600	Travel Out of State	0.1	0.0	0.0	(
6700	Food	0.0	0.0	0.0	(
6800	Aid to Organizations and Individuals	0.0	0.0	0.0	(
7000	Other Operating Expenses	0.0	0.0	1.4	
8000	Equipment	0.0	0.0	0.0	(
8100	Capital Outlay	0.0	0.0	0.0	(
8600	Debt Service	0.0	0.0	0.0	(
9000	Cost Allocation	0.0	0.0	0.0	(
9100	Transfers	0.0	0.0	0.0	(
Appro	priated Total:	634.3	608.0	196.0	80
Fund Total	:	634.3	608.0	196.0	80
Fund:	CC2000-N Federal Grants Fund				
Non-App	propriated				
6000	Personal Services	0.0	0.0	0.0	(
6100	Employee Related Expenses	0.0	0.0	0.0	(
6200	Professional and Outside Services	0.0	0.0	0.0	(
6500	Travel In-State	0.0	0.0	0.0	(
6600	Travel Out of State	0.0	12.5	0.0	12
6700	Food	0.0	0.0	0.0	(
6800	Aid to Organizations and Individuals	0.0	0.0	0.0	(
7000	Other Operating Expenses	0.0	0.0	0.0	(
8000	Equipment	1.3	19.8	0.0	19
8100	Capital Outlay	0.0	0.0	0.0	(

Date Printed: 8/24/2021 9:25:34 AM

Agency:	Corporation Commission				
		FY 2021	FY 2022	FY 2023	FY 2023
		Actual	Expd. Plan	Fund. Issue	Total Reques
Program:	Railroad Safety				
Fund:	CC2000-N Federal Grants Fund				
Non-Ap	propriated				
8600	Debt Service	0.0	0.0	0.0	0.0
9000	Cost Allocation	0.0	0.0	0.0	0.0
9100	Transfers	0.0	0.0	0.0	0.0
Non-A	Appropriated Total:	1.3	32.3	0.0	32.3
Fund Total	:	1.3	32.3	0.0	32.3
Fund:	CC2172-A Utility Regulation Revolving				
Appropr	riated				
0000	FTE	0.8	0.8	0.0	0.8
6000	Personal Services	48.4	48.6	0.0	48.6
6100	Employee Related Expenses	23.4	20.9	0.0	20.9
6200	Professional and Outside Services	2.9	3.7	0.0	3.7
6500	Travel In-State	97.8	120.0	0.0	120.0
6600	Travel Out of State	0.0	0.0	0.0	0.0
6700	Food	0.0	0.0	0.0	0.0
6800	Aid to Organizations and Individuals	0.0	0.0	0.0	0.0
7000	Other Operating Expenses	10.3	14.4	0.0	14.4
8000	Equipment	0.0	0.0	0.0	0.0
8100	Capital Outlay	0.0	0.0	0.0	0.0
8600	Debt Service	0.0	0.0	0.0	0.0
9000	Cost Allocation	0.0	0.0	0.0	0.0
9100	Transfers	0.0	0.0	0.0	0.0
Appro	priated Total:	182.8	207.6	0.0	207.6
Fund Total	:	182.8	207.6	0.0	207.6
Program Total	For Selected Funds:	818.4	847.9	196.0	1,043.9

Agency:	Corporation Commission
Program:	Railroad Safety

Program: R	Railroad Safety		
		FY 2021	FY 2022
		Actual	Expd. Plan
FTE		7.0	7.0
	Expenditure Category Total	7.0	7.0
Appropriated			
AA1000-A General Fu	ind (Appropriated)	6.2	6.2
CC2172-A Utility Regu	ulation Revolving (Appropriated)	0.8	0.8
		7.0	7.0
	Fund Source Total	7.0	7.0
Personal Services		493.5	473.8
Boards and Commission	ons	0.0	0.0
	Expenditure Category Total	493.5	473.8
Appropriated			
AA1000-A General Fu	nd (Appropriated)	445.1	425.2
	ulation Revolving (Appropriated)	48.4	48.6
. 3		493.5	473.8
	Fund Source Total	493.5	473.8
Employee Related Exp	penses	209.7	203.7
Lingio, de Relatea Exp	Expenditure Category Total	209.7	203.7
Appropriated	,		
AA1000-A General Fu	and (Appropriated)	186.3	182.8
	ulation Revolving (Appropriated)	23.4	20.9
CC2172 / Culley Regu	and on Revolving (Appropriated)	209.7	203.7
	Fried Corres Total		
	Fund Source Total	209.7	203.7
Professional and Outsi			3.7
External Prof/Outside	Serv Budg And Appn	0.0	
External Investment S	Services	0.0	
Other External Financi	ial Services	0.0	
Attorney General Lega	al Services	0.0	
External Legal Services	es	1.1	
External Engineer/Arch	hitect Cost - Exp	0.0	
External Engineer/Arch	hitect Cost- Cap	0.0	
Other Design		0.0	
Temporary Agency Se	ervices	0.0	
Hospital Services		0.0	
Other Medical Services	S	0.0	
Institutional Care		0.0	
Education And Training	p	0.0	
Vendor Travel	_	0.0	
venuoi mavei	e Services Excluded from Cost Alloca	0.0	
Professional & Outside	Reportable	0.0	
Professional & Outside Vendor Travel - Non R	•	0.0 1.8	
Professional & Outside Vendor Travel - Non R External Telecom Cons	sulting Services	1.8	
Professional & Outside Vendor Travel - Non R External Telecom Cons Costs related to those	sulting Services in custody of the State	1.8 0.0	
Professional & Outside Vendor Travel - Non R External Telecom Cons Costs related to those Non - Confidential Spe	ulting Services in custody of the State ecialist Fees	1.8 0.0 0.0	
Professional & Outside Vendor Travel - Non R External Telecom Cons Costs related to those	sulting Services in custody of the State ecialist Fees Fees	1.8 0.0	

Agency:	Corporation Commission
Program:	Railroad Safety

Trogram: Ital			
		FY 2021 Actual	FY 2022 Expd. Plan
	Expenditure Category Total	2.9	3.7
Appropriated		2.0	2.7
CC2172-A Utility Regula	tion Revolving (Appropriated)	2.9	3.7
		2.9	3.7
	Fund Source Total	2.9	3.7
Travel In-State		100.6	120.0
	Expenditure Category Total	100.6	120.0
Appropriated			
AA1000-A General Fund		2.8	0.0
CC2172-A Utility Regula	tion Revolving (Appropriated)	97.8	120.0
		100.6	120.0
	Fund Source Total	100.6	120.0
Travel Out of State		0.1	12.5
	Expenditure Category Total	0.1	12.5
Appropriated			
AA1000-A General Fund	(Appropriated)	0.1	0.0
	tion Revolving (Appropriated)	0.0	0.0
· -		0.1	0.0
Non-Appropriated	to Fund (Non Annyonvisted)	0.0	12.5
cczood-in rederal Grant	ts Fund (Non-Appropriated)	0.0	12.5
	Fund Source Total	0.0	12.5
	Fund Source Total	0.1	12.5
Food		0.0	0.0
	Expenditure Category Total	0.0	0.0
AA1000-A General Fund	(Appropriated)	0.0	0.0
AA1000-A General Fund	і (Арргорнасец)	0.0	0.0
	Fund Course Total	0.0	0.0
	Fund Source Total	0.0	0.0
Aid to Organizations and	l Individuals	0.0	0.0
	Expenditure Category Total	0.0	0.0
Appropriated			
AA1000-A General Fund	(Appropriated)	0.0	0.0
		0.0	0.0
	Fund Source Total	0.0	0.0
Other Operating Expense	es		14.4
Other Operating Expend		0.0	
	itures Excluded from Cost Allocati	0.0	
Risk Management Charg		0.0	
Risk Management Deduc		0.0	
Risk Management Deduc		0.0	
Risk Management Deduc		0.0	
Risk Management Deduc		0.0	
Gen Liab- Non Physical-	Taxable- Self Ins	0.0	
Cuasa Duagaada Daymaani	ts To Attorneys	0.0	
Gross Proceeds Payment	is to Attorneys		

Agency:	Corporation Commission	
Program:	Railroad Safety	

Trogram. Namoud Galety		
	FY 2021 Actual	FY 2022 Expd. Plan
Medical Malpractice - Self-Insured	0.0	
Automobile Liability - Self Insured	0.0	
General Property Damage - Self- Insured	0.0	
Automobile Physical Damage-Self Insured	0.0	
Liability Insurance Premiums	0.0	
Property Insurance Premiums	0.0	
Workers Compensation Benefit Payments	0.0	
Self Insurance - Administrative Fees	0.0	
Self Insurance - Premiums	0.0	
Self Insurance - Claim Payments	0.0	
Self Insurance - Pharmacy Claims	0.0	
Premium Tax On Altcs	0.0	
Other Insurance-Related Charges	0.0	
Internal Service Data Processing	0.0	
Internal Service Data Proc- Pc/Lan	0.0	
External Programming-Mainframe/Legacy	0.0	
External Programming- Pc/Lan/Serv/Web	0.0	
External Data Entry	0.0	
Othr External Data Proc-Mainframe/Legacy	0.0	
Othr External Data Proc-Pc/Lan/Serv/Web	0.0	
Pmt for AFIS Development & Usage	0.0	
Internal Service Telecommunications	0.0	
External Telecom Long Distance-In-State	9.0	
External Telecom Long Distance-Out-State	0.0	
Other External Telecommunication Service	0.0	
Electricity	0.0	
Sanitation Waste Disposal	0.0	
Water	0.0	
Gas And Fuel Oil For Buildings	0.0	
Other Utilities	0.0	
Building Rent Charges To State Agencies	0.0	
Priv Lease To Own Bld Rent Chrgs To Agy	0.0	
Cert Of Part Bld Rent Chrgs To Agy	0.0	
Rental Of Land And Buildings	0.0	
Rental Of Computer Equipment	0.0	
Rental Of Other Machinery And Equipment	0.0	
Miscellaneous Rent	0.0	
Interest On Overdue Payments	0.0	
All Other Interest Payments	0.0	
Internal Acct/Budg/Financial Svcs	0.0	
Other Internal Services	0.0	
Repair And Maintenance - Buildings	0.0	
Repair And Maintenance - Vehicles	0.0	
Repair And Maint - Mainframe And Legacy	0.0	
Repair And Maint-Pc/Lan/Serv/Web	0.0	
Repair And Maintenance - Other Equipment	0.0	
Other Repair And Maintenance	0.0	
Software Support And Maintenance	0.0	
Uniforms	0.5	
Inmate Clothing	0.0	
Security Supplies	0.0	

Agency: Corporation Commission

Program: Railroad Safety

i rogram.	ramoud datety		
		FY 2021 Actual	FY 2022 Expd. Plan
Office Su	pplies	0.2	
Compute	r Supplies	0.0	
Housekee	eping Supplies	0.0	
Bedding A	And Bath Supplies	0.0	
Drugs An	d Medicine Supplies	0.0	
Medical S	Supplies	0.0	
Dental Su	upplies	0.0	
Automoti	ve And Transportation Fuels	0.0	
Automoti	ve Lubricants And Supplies	0.0	
Rpr And	Maint Supplies-Not Auto Or Build	0.0	
Repair Ar	nd Maintenance Supplies-Building	0.0	
Other Op	erating Supplies	0.5	
Publication	ons	0.0	
Aggregat	e Withheld Or Paid Commissions	0.0	
Lottery P	rizes	0.0	
Lottery D	istribution Costs	0.0	
Material 1	or Further Processing	0.0	
Other Re	sale Supplies	0.0	
Loss On S	Sales Of Capital Assets	0.0	
Loss on S	Sales of Investments	0.0	
Employee	e Tuition Reimbursement-Graduate	0.0	
Employee	e Tuition Reimb Under-Grad/Other	0.0	
Conferen	ce Registration-Attendance Fees	0.0	
Other Ed	ucation And Training Costs	0.0	
Advertisir	ng	0.0	
Sponsors	hips	0.0	
Internal I	Printing	0.0	
External	Printing	0.0	
Photogra	phy	0.0	
Postage /	And Delivery	0.1	
Documer	t shredding and Destruction Services	0.0	
Translation	on and Sign Language Services	0.0	
Distributi	on To State Universities	0.0	
	rastate Distributions	0.0	
Awards		0.0	
Entertain	ment And Promotional Items	0.0	
Dues		0.0	
Books- S	ubscriptions And Publications	0.0	
Costs For	Digital Image Or Microfilm	0.0	
-	Fund Advances	0.0	
Credit Ca	rd Fees Over Approved Limit	0.0	
Relief Bill	Expenditures	0.0	
Surplus P	roperty Distr To State Agencies	0.0	
Security S	Services	0.0	
Judgmen	ts - Damages	0.0	
ICA Payn	nents to Claimants Confidential	0.0	
Jdgmnt-0	Confidential Restitution To Indiv	0.0	
_	ts - Non-Confidential Restitution	0.0	
	ts - Punitive And Compensatory	0.0	
	de to Resolve/Disputes/Avoid Costs of Litigation	0.0	
Pmts For	Contracted State Inmate Labor	0.0	

Agency:	Corporation Commission	
Program:	Railroad Safety	

Program: Railroad Safety		
	FY 2021 Actual	FY 2022 Expd. Plan
Payments To State Inmates	0.0	
Bad Debt Expense	0.0	
Interview Expense	0.0	
Employee Relocations-Nontaxable	0.0	
Employee Relocations-Taxable	0.0	
Non-Confidential Invest/Legal/Law Enf	0.0	
Conf/Sensitive Invest/Legal/Undercover	0.0	
· · · · · · · · · · · · · · · · · · ·		
Fingerprinting, Background Checks, Etc.	0.0	
Other Miscellaneous Operating Expenditure Category Total	0.0 10.3	14.4
	10.5	14.4
Appropriated		
AA1000-A General Fund (Appropriated)	0.0	0.0
CC2172-A Utility Regulation Revolving (Appropriated)	10.3	14.4
	10.3	14.4
Fund Source Total	10.3	14.4
Current Year Expenditures		19.8
Capital Equipment Budget And Approp	0.0	
Vehicles Capital Purchase	0.0	
Vehicles Capital Leases	0.0	
Furniture Capital Purchase	0.0	
Depreciable Works Of Art & Hist Treas/Coll Capital Purcha	0.0	
Non Depr Works Of Art & Hist Treas/Coll Cap Purchase	0.0	
Furniture Capital Leases	0.0	
Computer Equipment Capital Purchase	0.0	
Computer Equipment Capital Lease	0.0	
Telecommunication Equip-Capital Purchase	0.0	
Telecommunication Equip-Capital Lease	0.0	
Other Equipment Capital Purchase	0.0	
Other Equipment Capital Leases	0.0	
Purchased Or Licensed Software-Website	0.0	
Internally Generated Software-Website	0.0	
Development in Progress	0.0	
	0.0	
Right-Of-Way/Easement/Extraction Rights		
Oth Int Assets purchased, licensed or internally generate	0.0	
Other intangible assets acquired by capital lease	0.0	
Other Capital Asset Purchases	0.0	
Leasehold Improvement-Capital Purchase	0.0	
Other Capital Asset Leases	0.0	
Non-Capital Equip Budget And Approp	0.0	
Vehicles Non-Capital Purchase	0.0	
Vehicles Non-Capital Leases	0.0	
Furniture Non-Capital Purchase	0.0	
Works Of Art And Hist Treas-Non Capital	0.0	
Furniture Non-Capital Leases	0.0	
Computer Equipment Non-Capital Purchase	1.3	
Computer Equipment Non-Capital Lease	0.0	
Telecomm Equip Non-Capital Purchase	0.0	
Telecomm Equip Non-Capital Leases	0.0	
Other Equipment Non-Capital Purchase	0.0	
Weapons Non-Capital Purchase	0.0	
месарона мон-саркан испазе	0.0	

Agency:	Corporation Commission
Program:	Railroad Safety

FY 2021 ActualFY 2022 Expd. PlanOther Equipment Non-Capital Lease0.0Purchased Or Licensed Software/Website0.0Internally Generated Software/Website0.0LICENSES AND PERMITS0.0Right-Of-Way/Easement/Extraction Exp0.0Other Intangible Assets - Purchased, Licensed or Internall0.0Noncapital Software/Web By Capital Lease0.0
Purchased Or Licensed Software/Website 0.0 Internally Generated Software/Website 0.0 LICENSES AND PERMITS 0.0 Right-Of-Way/Easement/Extraction Exp 0.0 Other Intangible Assets - Purchased, Licensed or Internall 0.0 Noncapital Software/Web By Capital Lease 0.0
Purchased Or Licensed Software/Website 0.0 Internally Generated Software/Website 0.0 LICENSES AND PERMITS 0.0 Right-Of-Way/Easement/Extraction Exp 0.0 Other Intangible Assets - Purchased, Licensed or Internall 0.0 Noncapital Software/Web By Capital Lease 0.0
Internally Generated Software/Website 0.0 LICENSES AND PERMITS 0.0 Right-Of-Way/Easement/Extraction Exp 0.0 Other Intangible Assets - Purchased, Licensed or Internall 0.0 Noncapital Software/Web By Capital Lease 0.0
LICENSES AND PERMITS 0.0 Right-Of-Way/Easement/Extraction Exp 0.0 Other Intangible Assets - Purchased, Licensed or Internall 0.0 Noncapital Software/Web By Capital Lease 0.0
Other Intangible Assets - Purchased, Licensed or Internall 0.0 Noncapital Software/Web By Capital Lease 0.0
Other Intangible Assets - Purchased, Licensed or Internall 0.0 Noncapital Software/Web By Capital Lease 0.0
Noncapital Software/Web By Capital Lease 0.0
Other Intangible Assets Acquired by Capital Lease 0.0
Other Long Lived Tangible Assets to be Expenses 0.0
Non-Capital Equipment Excluded from Cost Allocation 0.0
Expenditure Category Total 1.3 19.8
Non-Appropriated
CC2000-N Federal Grants Fund (Non-Appropriated) 1.3 19.8
1.3 19.8
Fund Source Total 1.3 19.8
Capital Outlay 0.0 0.0
Expenditure Category Total 0.0 0.0
Appropriated
AA1000-A General Fund (Appropriated) 0.0 0.0
0.0 0.0
Fund Source Total 0.0 0.0
Debt Service 0.0 0.0
Expenditure Category Total 0.0 0.0
Appropriated
AA1000-A General Fund (Appropriated) 0.0 0.0
0.0 0.0
Fund Source Total 0.0 0.0
rund Source rotal 0.0 0.0
Cost Allocation 0.0 0.0
Expenditure Category Total 0.0 0.0
Appropriated
AA1000-A General Fund (Appropriated) 0.0 0.0
0.0 0.0
Fund Source Total 0.0 0.0
rund Source rotal 0.0 0.0
Transfers
Expenditure Category Total 0.0 0.0
Appropriated
AA1000-A General Fund (Appropriated) 0.0 0.0
0.0 0.0
Fund Source Total 0.0 0.0
Employee Retirement Coverage Personal
Retirement System FTE Services Fun

6.2

8.0

Arizona State Retirement System

Arizona State Retirement System

CC2172-A

425.2 AA1000-A

48.6


Agency:	Corporation Commission
Program:	Railroad Safety

FY 2021 FY 2022 Actual Expd. Plan

Combined Regular & Elected Positions At/Above FICA Maximum of \$142,800

Total FTE	Personal Services	FTE's not eligible for Health, Dental & Life
0.0	0.0	0.0

ARIZONA CORPORATION COMMISSION SAFETY DIVISION



Program Summary of Expenditures and Budget Request

Agency: Corporation Commission
Program: Pipeline Safety

		FY 2021 Actual	FY 2022 Expd. Plan	FY 2023 Fund. Issue	FY 2023 Total Request
Progr	ram Summary				
6-1	Pipeline Safety	1,642.7	2,109.8	0.0	2,109.8
	Program Summary Total:	1,642.7	2,109.8	0.0	2,109.8
Expe	nditure Categories				
0000	FTE Positions	17.0	18.0	0.0	18.0
5000	Personal Services	1,177.0	1,207.5	0.0	1,207.5
5100	Employee Related Expenses	445.8	458.8	0.0	458.8
5200	Professional and Outside Services	1.8	2.7	0.0	2.7
6500	Travel In-State	76.0	155.4	0.0	155.4
6600	Travel Out of State	(17.6)	55.0	0.0	55.0
5700	Food	0.0	0.0	0.0	0.0
6800	Aid to Organizations and Individuals	0.0	0.0	0.0	0.0
7000	Other Operating Expenses	(74.0)	193.4	0.0	193.4
8000	Equipment	9.9	37.0	0.0	37.0
8100	Capital Outlay	0.0	0.0	0.0	0.0
8600	Debt Service	0.0	0.0	0.0	0.0
9000	Cost Allocation	0.0	0.0	0.0	0.0
9100	Transfers	23.8	0.0	0.0	0.0
	Expenditure Categories Total:	1,642.7	2,109.8	0.0	2,109.8
Fund	Source				
Non-A	ppropriated Funds				
CC20	00-N Federal Grants Fund (Non-Appropriated)	1,642.7	2,109.8	0.0	2,109.8
		1,642.7	2,109.8	0.0	2,109.8
	Fund Source Total:	1,642.7	2,109.8	0.0	2,109.8

Date Printed: 8/24/2021 9:30:35 AM

Agend	cy: Corporati	on Commission				
Progr	am: Pipeline S	afety				
			FY 2021 Actual	FY 2022 Expd. Plan	FY 2023 Fund. Issue	FY 2023 Total Request
Fund:	CC2000-N Federal G	rants Fund (Non-Approp	riated)			
Progr	am Expenditures					
	COST CENTER/PROGRAM	I BUDGET UNIT				
6-1	Pipeline Safety		1,642.7	2,109.8	0.0	2,109.8
	,	Total	1,642.7	2,109.8	0.0	2,109.8
Non-A	Appropriated Funding					
Expen	diture Categories	-				
	FTE Positions		17.0	18.0	0.0	18.0
	Personal Services		1,177.0	1,207.5	0.0	1,207.5
	Employee Related Expen	ses	445.8	458.8	0.0	458.8
	Professional and Outside	Services	1.8	2.7	0.0	2.7
	Travel In-State		76.0	155.4	0.0	155.4
	Travel Out of State		(17.6)	55.0	0.0	55.0
	Food		0.0	0.0	0.0	0.0
	Aid to Organizations and	Individuals	0.0	0.0	0.0	0.0
	Other Operating Expense	es	(74.0)	193.4	0.0	193.4
	Equipment		9.9	37.0	0.0	37.0
	Capital Outlay		0.0	0.0	0.0	0.0
	Debt Service		0.0	0.0	0.0	0.0
	Cost Allocation		0.0	0.0	0.0	0.0
	Transfers		23.8	0.0	0.0	0.0
Expen	diture Categories Total:		1,642.7	2,109.8	0.0	2,109.8
=und C	CC2000-N Total:		1,642.7	2,109.8	0.0	2,109.8
Progra	m 6 Total:	•	1,642.7	2,109.8	0.0	2,109.8

Program Budget Unit Summary of Expenditures and Budget Request for All Funds

Agency: Corporation Commission
Program: Pipeline Safety

		FY 2021	FY 2022	FY 2023	FY 2023
Expenditure Categories		Actual	Expd. Plan	Fund. Issue	Total Reques
0000	FTE	17.0	18.0	0.0	18.0
6000	Personal Services	1,177.0	1,207.5	0.0	1,207.5
6100	Employee Related Expenses	445.8	458.8	0.0	458.8
6200	Professional and Outside Services	1.8	2.7	0.0	2.7
6500	Travel In-State	76.0	155.4	0.0	155.4
6600	Travel Out of State	(17.6)	55.0	0.0	55.0
6700	Food	0.0	0.0	0.0	0.0
6800	Aid to Organizations and Individuals	0.0	0.0	0.0	0.0
7000	Other Operating Expenses	(74.0)	193.4	0.0	193.4
8000	Equipment	9.9	37.0	0.0	37.0
8100	Capital Outlay	0.0	0.0	0.0	0.0
8600	Debt Service	0.0	0.0	0.0	0.0
9000	Cost Allocation	0.0	0.0	0.0	0.0
9100	Transfers	23.8	0.0	0.0	0.0
	Expenditure Categories Total:	1,642.7	2,109.8	0.0	2,109.8
Fund	Source				
Non-A	ppropriated Funds				
CC20	00-N Federal Grants Fund (Non-Appropriated)	1,642.7	2,109.8	0.0	2,109.8
		1,642.7	2,109.8	0.0	2,109.8
	Fund Source Total:	1,642.7	2,109.8	0.0	2,109.8

gency:	Corporation Commission				
		FY 2021	FY 2022	FY 2023	FY 2023
		Actual	Expd. Plan	Fund. Issue	Total Reques
rogram:	Pipeline Safety				
Fund:	CC2000-N Federal Grants Fund				
Non-App	propriated				
0000	FTE	17.0	18.0	0.0	18.0
6000	Personal Services	1,177.0	1,207.5	0.0	1,207.
6100	Employee Related Expenses	445.8	458.8	0.0	458.
6200	Professional and Outside Services	1.8	2.7	0.0	2.
6500	Travel In-State	76.0	155.4	0.0	155.
6600	Travel Out of State	(17.6)	55.0	0.0	55.
6700	Food	0.0	0.0	0.0	0.
6800	Aid to Organizations and Individuals	0.0	0.0	0.0	0.
7000	Other Operating Expenses	(74.0)	193.4	0.0	193.
8000	Equipment	9.9	37.0	0.0	37.
8100	Capital Outlay	0.0	0.0	0.0	0.
8600	Debt Service	0.0	0.0	0.0	0.
9000	Cost Allocation	0.0	0.0	0.0	0.
9100	Transfers	23.8	0.0	0.0	0.
Non-A	ppropriated Total:	1,642.7	2,109.8	0.0	2,109.
Fund Total	:	1,642.7	2,109.8	0.0	2,109.
ogram Total	For Selected Funds:	1,642.7	2,109.8	0.0	2,109.

Agency:	Corporation Commission
Program:	Pipeline Safety

Program.	: Salety		
		FY 2021 Actual	FY 2022 Expd. Plan
FTE		17.0	18.0
	Expenditure Category Total	17.0	18.0
Non-Appropriated			
CC2000-N Federal Grants Fu	nd (Non-Appropriated)	17.0	18.0
	()	17.0	18.0
	Fund Source Total	-	
	Fund Source Total	17.0	18.0
Personal Services		1,177.0	1,207.5
Boards and Commissions		0.0	0.0
	Expenditure Category Total	1,177.0	1,207.5
Non-Appropriated			
CC2000-N Federal Grants Fu	nd (Non-Appropriated)	1,177.0	1,207.5
		1,177.0	1,207.5
	Fund Source Total	1,177.0	1,207.5
Employee Related Expenses		445.8	458.8
Employee Related Expenses	Expenditure Category Total	445.8	458.8
Non Annuoviated	Expenditure outegory rotal	440.0	400.0
Non-Appropriated	nd (Non Appropriated)	445.8	4E0 0
CC2000-N Federal Grants Fu	na (Non-Appropriatea)		458.8
		445.8	458.8
	Fund Source Total	445.8	458.8
Professional and Outside Serv	vices		2.7
External Prof/Outside Serv Bu	udg And Appn	0.0	
External Investment Services		0.0	
Other External Financial Serv	ices	0.0	
Attorney General Legal Service	ces	0.0	
External Legal Services		0.0	
External Engineer/Architect C	Cost - Exp	0.0	
External Engineer/Architect C	Cost- Cap	0.0	
Other Design		0.0	
Temporary Agency Services		0.0	
Hospital Services		0.0	
Other Medical Services		0.0	
Institutional Care		0.0	
Education And Training		0.0	
Vendor Travel		0.0	
Professional & Outside Service	es Excluded from Cost Alloca	0.0	
Vendor Travel - Non Reportal		0.0	
External Telecom Consulting		1.8	
Costs related to those in cust		0.0	
Non - Confidential Specialist I		0.0	
Confidential Specialist Fees	1 003	0.0	
Outside Actuarial Costs		0.0	
Other Professional And Outsid	do Sanjicas	0.0	
Outer Froiessional And Outsi	ue Jei vices	0.0	

Agency:	Corporation Commission
Program:	Pipeline Safety

1 Togram: 1 Ipeline Galety		
	FY 2021 Actual	FY 2022 Expd. Plan
Expenditure Category Total	1.8	2.7
Non-Appropriated CC2000-N Federal Grants Fund (Non-Appropriated)	1.8	2.7
CC2000-N Tederal Grants Fund (Nort Appropriated)	1.8	2.7
Fund Source Total	1.8	2.7
Fund Source Total	1.0	2.1
Travel In-State	76.0	155.4
Expenditure Category Total	76.0	155.4
Non-Appropriated		
CC2000-N Federal Grants Fund (Non-Appropriated)	76.0	155.4
	76.0	155.4
Fund Source Total	76.0	155.4
Travel Out of State	(17.6)	55.0
Expenditure Category Total	(17.6)	55.0
Non-Appropriated		
CC2000-N Federal Grants Fund (Non-Appropriated)	(17.6)	55.0
	(17.6)	55.0
Fund Source Total	(17.6)	55.0
Food	0.0	0.0
Expenditure Category Total	0.0	0.0
Non-Appropriated		
CC2000-N Federal Grants Fund (Non-Appropriated)	0.0	0.0
	0.0	0.0
Fund Source Total	0.0	0.0
Aid to Organizations and Individuals	0.0	0.0
Expenditure Category Total	0.0	0.0
Non-Appropriated		
CC2000-N Federal Grants Fund (Non-Appropriated)	0.0	0.0
	0.0	0.0
Fund Source Total	0.0	0.0
Other Operating Expenses		193.4
Other Operating Expenditures Budg Approp	0.0	
Other Operating Expenditures Excluded from Cost Allocati	0.0	
Risk Management Charges To State Agency	6.5	
Risk Management Deductible - Indemnity	0.0	
Risk Management Deductible - Legal	0.0	
Risk Management Deductible - Medical	0.0	
Risk Management Deductible - Other	0.0	
Gen Liab- Non Physical-Taxable- Self Ins	0.0	
Gross Proceeds Payments To Attorneys	0.0	
General Liability- Non-Taxable- Self Ins	0.0	
Medical Malpractice - Self-Insured Automobile Liability - Self Insured	0.0 0.0	
General Property Damage - Self- Insured	0.0	
Automobile Physical Damage-Self Insured	0.0	
Liability Insurance Premiums	0.0	
Endoncy Insurance Fremiums	0.0	

Agency:	Corporation Commission	
Program:	Pipeline Safety	

1 Togram. 1 Tipeline Galety		
	FY 2021 Actual	FY 2022 Expd. Plan
Property Insurance Premiums	0.0	
Workers Compensation Benefit Payments	0.0	
Self Insurance - Administrative Fees	0.0	
Self Insurance - Premiums	0.0	
Self Insurance - Claim Payments	0.0	
Self Insurance - Pharmacy Claims	0.0	
Premium Tax On Altcs	0.0	
Other Insurance-Related Charges	0.0	
Internal Service Data Processing	0.4	
Internal Service Data Proc- Pc/Lan	0.0	
External Programming-Mainframe/Legacy	(188.9)	
External Programming- Pc/Lan/Serv/Web	0.0	
External Data Entry	0.0	
Othr External Data Proc-Mainframe/Legacy	0.0	
Othr External Data Proc-Pc/Lan/Serv/Web	0.0	
Pmt for AFIS Development & Usage	1.4	
Internal Service Telecommunications	0.0	
External Telecom Long Distance-In-State	12.6	
External Telecom Long Distance-Out-State	0.0	
Other External Telecommunication Service	0.0	
Electricity	0.0	
Sanitation Waste Disposal	0.0	
Water	0.0	
Gas And Fuel Oil For Buildings	0.0	
Other Utilities	0.0	
Building Rent Charges To State Agencies	81.8	
Priv Lease To Own Bld Rent Chrgs To Agy	0.0	
Cert Of Part Bld Rent Chrgs To Agy	0.0	
Rental Of Land And Buildings	0.0	
Rental Of Computer Equipment	0.0	
Rental Of Other Machinery And Equipment	0.0	
Miscellaneous Rent	(0.4)	
Interest On Overdue Payments	0.0	
All Other Interest Payments	0.0	
Internal Acct/Budg/Financial Svcs	0.0	
Other Internal Services	0.0	
Repair And Maintenance - Buildings	(9.4)	
Repair And Maintenance - Vehicles	1.6	
Repair And Maint - Mainframe And Legacy	0.0	
Repair And Maint-Pc/Lan/Serv/Web	0.0	
Repair And Maintenance - Other Equipment	0.5	
Other Repair And Maintenance	0.9	
Software Support And Maintenance	0.0	
Uniforms	(0.1)	
Inmate Clothing	0.0	
Security Supplies	0.0	
Office Supplies	0.9	
Computer Supplies	0.1	
Housekeeping Supplies	0.0	
Bedding And Bath Supplies	0.0	
Drugs And Medicine Supplies	0.0	

Agency:	Corporation Commission	
Program:	Pipeline Safety	

1 rogram. 1 spenife datety		
	FY 2021 Actual	FY 2022 Expd. Pla
Medical Supplies	0.0	
Dental Supplies	0.0	
Automotive And Transportation Fuels	0.1	
Automotive Lubricants And Supplies	0.0	
Rpr And Maint Supplies-Not Auto Or Build	0.0	
Repair And Maintenance Supplies-Building	0.0	
Other Operating Supplies	12.5	
Publications	0.0	
Aggregate Withheld Or Paid Commissions	0.0	
Lottery Prizes	0.0	
Lottery Distribution Costs	0.0	
Material for Further Processing	0.0	
Other Resale Supplies	0.0	
Loss On Sales Of Capital Assets	0.0	
Loss on Sales of Investments	0.0	
Employee Tuition Reimbursement-Graduate	0.0	
Employee Tuition Reimb Under-Grad/Other	0.0	
Conference Registration-Attendance Fees	0.0	
Other Education And Training Costs	0.0	
Advertising	0.0	
Sponsorships	0.0	
Internal Printing	0.3	
External Printing	0.0	
Photography	0.0	
Postage And Delivery	1.2	
Document shredding and Destruction Services	0.0	
Translation and Sign Language Services	0.0	
Distribution To State Universities	0.0	
Other Intrastate Distributions	0.0	
Awards	0.0	
Entertainment And Promotional Items	0.0	
Dues	0.0	
Books- Subscriptions And Publications	0.0	
Costs For Digital Image Or Microfilm	0.0	
Revolving Fund Advances	0.0	
Credit Card Fees Over Approved Limit	0.0	
Relief Bill Expenditures	0.0 0.0	
Surplus Property Distr To State Agencies Security Services	4.1	
•	0.0	
Judgments - Damages ICA Payments to Claimants Confidential	0.0	
ICA Payments to Claimants Confidential Jdgmnt-Confidential Restitution To Indiv	0.0	
Judgments - Non-Confidential Restitution	0.0	
3	0.0	
Judgments - Punitive And Compensatory Pmts Made to Resolve/Disputes/Avoid Costs of Litigation	0.0	
Pmts For Contracted State Inmate Labor	(0.1)	
	0.0	
Payments To State Inmates Bad Debt Expense	0.0	
Interview Expense	0.0	
Employee Relocations-Nontaxable	0.0	
Employee Relocations-Nontaxable Employee Relocations-Taxable	0.0	
Employee Nelocations Taxable	0.0	

Agency:	Corporation Commission	
Program:	Pipeline Safety	

Program:	Pipeline Safety		
		FY 2021 Actual	FY 2022 Expd. Plan
Non-Confident	ial Invest/Legal/Law Enf	0.0	
	Invest/Legal/Undercover	0.0	
	, Background Checks, Etc.	0.0	
	neous Operating	0.0	
	Expenditure Category Total	(74.0)	193.4
Non-Appropriat	ed		
CC2000-N Fed	deral Grants Fund (Non-Appropriated)	(74.0)	193.4
		(74.0)	193.4
	Fund Source Total	(74.0)	193.4
Current Year E	Expenditures		37.0
Capital Equipn	nent Budget And Approp	0.0	
Vehicles Capita	al Purchase	0.0	
Vehicles Capita	al Leases	0.0	
Furniture Capi	tal Purchase	0.0	
Depreciable W	orks Of Art & Hist Treas/Coll Capital Purcha	0.0	
Non Depr Wor	ks Of Art & Hist Treas/Coll Cap Purchase	0.0	
Furniture Capi	tal Leases	0.0	
Computer Equ	ipment Capital Purchase	0.0	
Computer Equ	ipment Capital Lease	0.0	
Telecommunic	ration Equip-Capital Purchase	0.0	
Telecommunic	ration Equip-Capital Lease	0.0	
Other Equipme	ent Capital Purchase	0.0	
Other Equipme	ent Capital Leases	0.0	
Purchased Or	Licensed Software-Website	0.0	
Internally Gen	erated Software-Website	0.0	
Development i	in Progress	0.0	
Right-Of-Way/	Easement/Extraction Rights	0.0	
Oth Int Assets	purchased, licensed or internally generate	0.0	
Other intangib	le assets acquired by capital lease	0.0	
Other Capital A	Asset Purchases	0.0	
Leasehold Imp	provement-Capital Purchase	0.0	
Other Capital A	Asset Leases	0.0	
Non-Capital Ed	quip Budget And Approp	0.0	
Vehicles Non-0	Capital Purchase	0.0	
Vehicles Non-0	Capital Leases	0.0	
Furniture Non-	-Capital Purchase	6.9	
Works Of Art A	And Hist Treas-Non Capital	0.0	
Furniture Non-	-Capital Leases	0.0	
Computer Equ	ipment Non-Capital Purchase	3.0	
Computer Equ	ipment Non-Capital Lease	0.0	
Telecomm Equ	uip Non-Capital Purchase	0.0	
Telecomm Equ	uip Non-Capital Leases	0.0	
Other Equipme	ent Non-Capital Purchase	0.0	
Weapons Non-	-Capital Purchase	0.0	
Other Equipme	ent Non-Capital Lease	0.0	
Purchased Or	Licensed Software/Website	0.0	
Internally Gen	erated Software/Website	0.0	
LICENSES AND	D PERMITS	0.0	
Right-Of-Way/	Easement/Extraction Exp	0.0	
Other Intangib	ole Assets - Purchased, Licensed or Internall	0.0	

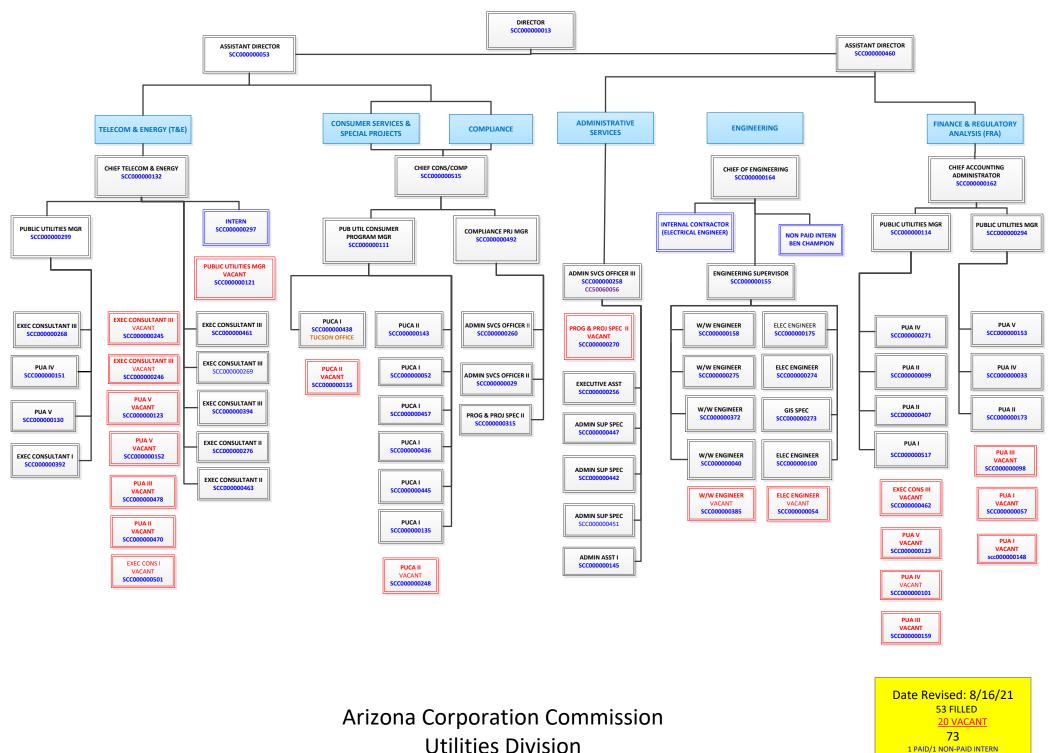
Agency:	Corporation Commission
Program:	Pipeline Safety

		FY 2021 Actual	FY 2022 Expd. Plan
Noncapital Software/Web E	By Capital Lease	0.0	
Other Intangible Assets Ac		0.0	
Other Long Lived Tangible		0.0	
Non-Capital Equipment Exc		0.0	
	Expenditure Category Total	9.9	37.0
Non-Appropriated			
CC2000-N Federal Grants I	Fund (Non-Appropriated)	9.9	37.0
		9.9	37.0
	Fund Source Total	9.9	37.0
Capital Outlay		0.0	0.0
	Expenditure Category Total	0.0	0.0
Non-Appropriated			
CC2000-N Federal Grants I	Fund (Non-Appropriated)	0.0	0.0
		0.0	0.0
	Fund Source Total	0.0	0.0
Debt Service		0.0	0.0
	Expenditure Category Total	0.0	0.0
Non-Appropriated			
CC2000-N Federal Grants I	Fund (Non-Appropriated)	0.0	0.0
		0.0	0.0
	Fund Source Total	0.0	0.0
Cost Allocation		0.0	0.0
	Expenditure Category Total	0.0	0.0
Non-Appropriated			
CC2000-N Federal Grants I	Fund (Non-Appropriated)	0.0	0.0
		0.0	0.0
	Fund Source Total	0.0	0.0
Transfers		23.8	0.0
	Expenditure Category Total	23.8	0.0
Non-Appropriated			
CC2000-N Federal Grants I	Fund (Non-Appropriated)	23.8	0.0
		23.8	0.0
	Fund Source Total	23.8	0.0

Employee Retirement Coverage		Personal	
Retirement System	FTE	Services	Fund#
Arizona State Retirement System	18.0	1,207.5	CC2000-N

Combined Regular & Elected Positions At/Above FICA Maximum of \$142,800

Total FTE	Personal Services	FTE's not eligible for Health, Dental & Life
0.0	0.0	0.0



1 PAID/1 NON-PAID INTERN 1 PT CONTRACTOR

Program Summary of Expenditures and Budget Request

Agency: Corporation Commission
Program: Utilities

		FY 2021 Actual	FY 2022 Expd. Plan	FY 2023 Fund. Issue	FY 2023 Total Reques
Progi	ram Summary				
7-1	Utilities	5,480.4	6,282.6	0.0	6,282.6
7-2	SLI Utility Audits, Studies, Investigations, and Hear	701.1	380.0	0.0	380.0
	Program Summary Total:	6,181.5	6,662.6	0.0	6,662.6
Expe	nditure Categories				
0000	FTE Positions	54.8	68.8	0.0	68.8
6000	Personal Services	3,850.2	4,384.3	0.0	4,384.3
6100	Employee Related Expenses	1,369.8	1,622.3	0.0	1,622.3
6200	Professional and Outside Services	779.1	459.5	0.0	459.5
6500	Travel In-State	20.4	23.5	0.0	23.5
6600	Travel Out of State	0.2	35.0	0.0	35.0
6700	Food	0.0	0.0	0.0	0.0
6800	Aid to Organizations and Individuals	0.0	0.0	0.0	0.0
7000	Other Operating Expenses	111.1	138.0	0.0	138.0
8000	Equipment	50.7	0.0	0.0	0.0
8100	Capital Outlay	0.0	0.0	0.0	0.0
8600	Debt Service	0.0	0.0	0.0	0.0
9000	Cost Allocation	0.0	0.0	0.0	0.0
9100	Transfers	0.0	0.0	0.0	0.0
	Expenditure Categories Total:	6,181.5	6,662.6	0.0	6,662.6
Fund	Source				
	priated Funds			0.0	6.660.6
CC21	72-A Utility Regulation Revolving (Appropriated)	6,162.3	6,662.6	0.0	6,662.6
N	announdated Provide	6,162.3	6,662.6	0.0	6,662.6
	ppropriated Funds 76-N Utility Siting Fund (Non-Appropriated)	19.2	0.0	0.0	0.0
CCZU	70-N Guilty Sturig Furia (Nort-Appropriated)	19.2	0.0	0.0	0.0
	Frank Courses Totals	6,181.5	6,662.6	0.0	6,662.6
	Fund Source Total:	0,101.3	0,002.0	0.0	0,002.0

gency: Corporation Commiss	sion				
rogram: Utilities					
		FY 2021 Actual	FY 2022 Expd. Plan	FY 2023 Fund. Issue	FY 2023 Total Request
und: CC2076-N Utility Siting Fund (No	n-Appropriat	ted)			
Program Expenditures					
COST CENTER/PROGRAM BUDGET U	NIT				
1 Utilities		19.2	0.0	0.0	0.0
	Total	19.2	0.0	0.0	0.0
Ion-Appropriated Funding					
cpenditure Categories					
Personal Services		12.9	0.0	0.0	0.0
Employee Related Expenses		1.2	0.0	0.0	0.0
Professional and Outside Services		0.0	0.0	0.0	0.0
Travel In-State		3.9	0.0	0.0	0.0
Travel Out of State		0.0	0.0	0.0	0.0
Food		0.0	0.0	0.0	0.0
Aid to Organizations and Individuals		0.0	0.0	0.0	0.0
Other Operating Expenses		1.2	0.0	0.0	0.0
Equipment		0.0	0.0	0.0	0.0
Capital Outlay		0.0	0.0	0.0	0.0
Debt Service		0.0	0.0	0.0	0.0
Cost Allocation		0.0	0.0	0.0	0.0
Transfers		0.0	0.0	0.0	0.0
penditure Categories Total:	_	19.2	0.0	0.0	0.0
und CC2076-N Total:		19.2	0.0	0.0	0.0

Agency	: Corporation Commission				
Progran	n: Utilities				
		FY 2021 Actual	FY 2022 Expd. Plan	FY 2023 Fund. Issue	FY 2023 Total Reques
Fund:	CC2172-A Utility Regulation Revolving (App	opriated)			
Progra	m Expenditures				
	COST CENTER/PROGRAM BUDGET UNIT				
7 -1	Utilities	5,461.2	6,282.6	0.0	6,282.6
7- 2	SLI Utility Audits, Studies, Investigations, and Hea	701.1	380.0	0.0	380.0
	Total	6,162.3	6,662.6	0.0	6,662.6
Approp	riated Funding	•	•		,
xpendi	ture Categories				
	FTE Positions	54.8	68.8	0.0	68.8
	Personal Services	3,837.3	4,384.3	0.0	4,384.3
	Employee Related Expenses	1,368.6	1,622.3	0.0	1,622.3
	Professional and Outside Services	779.1	459.5	0.0	459.5
	Travel In-State	16.5	23.5	0.0	23.5
	Travel Out of State	0.2	35.0	0.0	35.0
	Food	0.0	0.0	0.0	0.0
	Aid to Organizations and Individuals	0.0	0.0	0.0	0.0
	Other Operating Expenses	109.9	138.0	0.0	138.0
	Equipment	50.7	0.0	0.0	0.0
	Capital Outlay	0.0	0.0	0.0	0.0
	Debt Service	0.0	0.0	0.0	0.0
	Cost Allocation	0.0	0.0	0.0	0.0
	Transfers	0.0	0.0	0.0	0.0
xpendi	ture Categories Total:	6,162.3	6,662.6	0.0	6,662.6
und CC	22172-A Total:	6,162.3	6,662.6	0.0	6,662.6
rogran	n 7 Total:	6,181.5	6,662.6	0.0	6,662.6

Date Printed: 8/24/2021 9:33:25 AM

Agency: Corporation Commission
Program: Utilities

Evna	aditura Cotagonica	FY 2021	FY 2022	FY 2023	FY 2023
Expe	nditure Categories	Actual	Expd. Plan	Fund. Issue	Total Reque
0000	FTE	54.8	68.8	0.0	68.8
5000	Personal Services	3,850.2	4,384.3	0.0	4,384.3
5100	Employee Related Expenses	1,369.8	1,622.3	0.0	1,622.3
5200	Professional and Outside Services	78.0	79.5	0.0	79.5
5500	Travel In-State	20.4	23.5	0.0	23.5
6600	Travel Out of State	0.2	35.0	0.0	35.0
5700	Food	0.0	0.0	0.0	0.0
5800	Aid to Organizations and Individuals	0.0	0.0	0.0	0.0
7000	Other Operating Expenses	111.1	138.0	0.0	138.0
3000	Equipment	50.7	0.0	0.0	0.0
3100	Capital Outlay	0.0	0.0	0.0	0.0
8600	Debt Service	0.0	0.0	0.0	0.0
9000	Cost Allocation	0.0	0.0	0.0	0.0
9100	Transfers	0.0	0.0	0.0	0.0
	Expenditure Categories Total:	5,480.4	6,282.6	0.0	6,282.6
	Source				
	oriated Funds 72-A Utility Regulation Revolving (Appropriated)	5,461.2	6,282.6	0.0	6,282.6
	, 3	5,461.2	6,282.6	0.0	6,282.6
Non-A	ppropriated Funds	5, 101.2	0,202.0	0.0	0,202.0
	76-N Utility Siting Fund (Non-Appropriated)	19.2	0.0	0.0	0.0
	. 2 ,	19.2	0.0	0.0	0.0
	Fund Source Total:	5,480.4	6,282.6	0.0	6,282.6
		•	•		-

Date Printed: 8/24/2021 9:33:15 AM

Agency: Corporation Commission

Program: SLI Utility Audits, Studies, Investigations, and Hearings

Expen	diture Categories	FY 2021 Actual	FY 2022 Expd. Plan	FY 2023 Fund. Issue	FY 2023 Total Request
0000	FTE	0.0	0.0	0.0	0.0
6000	Personal Services	0.0	0.0	0.0	0.0
6100	Employee Related Expenses	0.0	0.0	0.0	0.0
6200	Professional and Outside Services	701.1	380.0	0.0	380.0
6500	Travel In-State	0.0	0.0	0.0	0.0
6600	Travel Out of State	0.0	0.0	0.0	0.0
6700	Food	0.0	0.0	0.0	0.0
6800	Aid to Organizations and Individuals	0.0	0.0	0.0	0.0
7000	Other Operating Expenses	0.0	0.0	0.0	0.0
8000	Equipment	0.0	0.0	0.0	0.0
8100	Capital Outlay	0.0	0.0	0.0	0.0
8600	Debt Service	0.0	0.0	0.0	0.0
9000	Cost Allocation	0.0	0.0	0.0	0.0
9100	Transfers	0.0	0.0	0.0	0.0
	Expenditure Categories Total:	701.1	380.0	0.0	380.0
Fund	Source				
Approp	priated Funds				
CC217	72-A Utility Regulation Revolving (Appropriated)	701.1	380.0	0.0	380.0
		701.1	380.0	0.0	380.0
	Fund Source Total:	701.1	380.0	0.0	380.0

gency:	Corporation Commission				
		FY 2021 Actual	FY 2022 Expd. Plan	FY 2023 Fund. Issue	FY 2023 Total Reque
		Actual	Expu. Fian	i uliu. Issue	Total Nequi
rogram:	Utilities				
Fund:	CC2076-N Utility Siting Fund				
Non-App	propriated				
6000	Personal Services	12.9	0.0	0.0	(
6100	Employee Related Expenses	1.2	0.0	0.0	
6200	Professional and Outside Services	0.0	0.0	0.0	
6500	Travel In-State	3.9	0.0	0.0	
6600	Travel Out of State	0.0	0.0	0.0	
6700	Food	0.0	0.0	0.0	
6800	Aid to Organizations and Individuals	0.0	0.0	0.0	
7000	Other Operating Expenses	1.2	0.0	0.0	
8000	Equipment	0.0	0.0	0.0	
8100	Capital Outlay	0.0	0.0	0.0	
8600	Debt Service	0.0	0.0	0.0	
9000	Cost Allocation	0.0	0.0	0.0	
9100	Transfers	0.0	0.0	0.0	
Non-A	ppropriated Total:	19.2	0.0	0.0	
Fund Total	:	19.2	0.0	0.0	
Fund:	CC2172-A Utility Regulation Revolving				
Appropr	iated				
0000	FTE	54.8	68.8	0.0	6
6000	Personal Services	3,837.3	4,384.3	0.0	4,38
6100	Employee Related Expenses	1,368.6	1,622.3	0.0	1,62
6200	Professional and Outside Services	78.0	79.5	0.0	7
6500	Travel In-State	16.5	23.5	0.0	2
6600	Travel Out of State	0.2	35.0	0.0	3
6700	Food	0.0	0.0	0.0	
6800	Aid to Organizations and Individuals	0.0	0.0	0.0	
7000	Other Operating Expenses	109.9	138.0	0.0	13
8000	Equipment	50.7	0.0	0.0	
8100	Capital Outlay	0.0	0.0	0.0	

Date Printed: 8/24/2021 9:33:04 AM

Agency:	Corporation Commission				
		FY 2021	FY 2022	FY 2023	FY 2023
		Actual	Expd. Plan	Fund. Issue	Total Request
Program:	Utilities				
Fund:	CC2172-A Utility Regulation Revolving				
Appropr	riated				
8600	Debt Service	0.0	0.0	0.0	0.0
9000	Cost Allocation	0.0	0.0	0.0	0.0
9100	Transfers	0.0	0.0	0.0	0.0
Appro	priated Total:	5,461.2	6,282.6	0.0	6,282.6
Fund Total	i:	5,461.2	6,282.6	0.0	6,282.6
Program Total	For Selected Funds:	5,480.4	6,282.6	0.0	6,282.6

Agency:	Corporation Commission				
		FY 2021	FY 2022	FY 2023	FY 2023
		Actual	Expd. Plan	Fund. Issue	Total Reques
Program:	SLI Utility Audits, Studies, Investig	gations, and He	arings		
Fund:	CC2172-A Utility Regulation Revolving				
Appropr	iated				
0000	FTE	0.0	0.0	0.0	0.0
6000	Personal Services	0.0	0.0	0.0	0.0
6100	Employee Related Expenses	0.0	0.0	0.0	0.0
6200	Professional and Outside Services	701.1	380.0	0.0	380.0
6500	Travel In-State	0.0	0.0	0.0	0.0
6600	Travel Out of State	0.0	0.0	0.0	0.0
6700	Food	0.0	0.0	0.0	0.0
6800	Aid to Organizations and Individuals	0.0	0.0	0.0	0.0
7000	Other Operating Expenses	0.0	0.0	0.0	0.0
8000	Equipment	0.0	0.0	0.0	0.0
8100	Capital Outlay	0.0	0.0	0.0	0.0
8600	Debt Service	0.0	0.0	0.0	0.0
9000	Cost Allocation	0.0	0.0	0.0	0.0
9100	Transfers	0.0	0.0	0.0	0.0
Appro	priated Total:	701.1	380.0	0.0	380.
Fund Total	:	701.1	380.0	0.0	380.
rogram Total	For Selected Funds:	701.1	380.0	0.0	380.

Agency: C	orporation Commission		
Program: U	Itilities		
		FY 2021 Actual	FY 2022 Expd. Plan
FTE		54.8	68.8
	Expenditure Category Total	54.8	68.8
Appropriated			
CC2172-A Utility Regu	ulation Revolving (Appropriated)	54.8	68.8
		54.8	68.8
	Fund Source Total	54.8	68.8
Personal Services		3,837.3	4,384.3
Boards and Commission		12.9	0.0
	Expenditure Category Total	3,850.2	4,384.3
Appropriated			
CC2172-A Utility Regu	ulation Revolving (Appropriated)	3,837.3	4,384.3
		3,837.3	4,384.3
Non-Appropriated	5 1(4) 4	12.0	0.0
CC2076-N Utility Sitin	g Fund (Non-Appropriated)	12.9	0.0
		12.9	0.0
	Fund Source Total	3,850.2	4,384.3
Employee Related Exp	penses	1,369.8	1,622.3
. ,	Expenditure Category Total	1,369.8	1,622.3
Appropriated			
CC2172-A Utility Regu	ulation Revolving (Appropriated)	1,368.6	1,622.3
		1,368.6	1,622.3
Non-Appropriated			
CC2076-N Utility Siting	g Fund (Non-Appropriated)	1.2	0.0
		1.2	0.0
	Fund Source Total	1,369.8	1,622.3
Professional and Outs	ide Services		79.5
External Prof/Outside		0.0	
External Investment S		0.0	
Other External Financi	ial Services	0.0	
Attorney General Lega	al Services	0.0	
External Legal Service	S	78.0	
External Engineer/Arc		0.0	
External Engineer/Arc	hitect Cost- Cap	0.0	
Other Design		0.0	
Temporary Agency Se	rvices	0.0	
Hospital Services		0.0	
Other Medical Service	S	0.0	
Institutional Care		0.0	
Education And Trainin	g	0.0	
Vendor Travel		0.0	
	e Services Excluded from Cost Alloca	0.0	
Vendor Travel - Non F		0.0	
External Telecom Con		0.0	
	in custody of the State	0.0	
Non - Confidential Spe Confidential Specialist		0.0 0.0	
Outside Actuarial Cost		0.0	
Outside Actualiai COSt	S	0.0	

Agency:	Corporation Commission		
Program:	Utilities		
		FY 2021 Actual	FY 2022 Expd. Plan
Other Professional A	And Outside Services	0.0	
	Expenditure Category Total	78.0	79.5
Appropriated			
CC2172-A Utility Re	egulation Revolving (Appropriated)	78.0	79.5
		78.0	79.5
	Fund Source Total	78.0	79.5
Travel In-State		20.4	23.5
	Expenditure Category Total	20.4	23.5
Appropriated			
CC2172-A Utility Re	egulation Revolving (Appropriated)	16.5	23.5
		16.5	23.5
Non-Appropriated			
CC2076-N Utility Sit	ting Fund (Non-Appropriated)	3.9	0.0
		3.9	0.0
	Fund Source Total	20.4	23.5
Travel Out of State		0.2	35.0
Travel Out of State	Expenditure Category Total	0.2	35.0
Appropriated			
CC2172-A Utility Regulation Revolving (Appropriated)	egulation Revolving (Appropriated)	0.2	35.0
·		0.2	35.0
	Fund Source Total	0.2	35.0
Food		0.0	0.0
	Expenditure Category Total	0.0	0.0
Appropriated			
CC2172-A Utility Re	egulation Revolving (Appropriated)	0.0	0.0
		0.0	0.0
	Fund Source Total	0.0	0.0
Aid to Overniestians	and Tadiciduals	0.0	0.0
Aid to Organizations	Expenditure Category Total	0.0	0.0 0.0
Ammunuinted	Experience Gategory Total	0.0	0.0
Appropriated	equiation Povolving (Appropriated)	0.0	0.0
CCZ17Z-A UUIILY RE	egulation Revolving (Appropriated)	0.0	0.0
		0.0	0.0
	Fund Source Total	0.0	0.0
Other Operating Exp	penses		138.0
Other Operating Exp	penditures Budg Approp	0.0	
Other Operating Exp	penditures Excluded from Cost Allocati	0.0	
Risk Management C	Charges To State Agency	0.0	
Risk Management D	Peductible - Indemnity	0.0	
Risk Management D	Peductible - Legal	0.0	
Risk Management D	Peductible - Medical	0.0	
Risk Management D	Peductible - Other	0.0	
	ical-Taxable- Self Ins	0.0	
Gross Proceeds Pay		0.0	
General Liability- No		0.0	
Medical Malpractice	- Self-Insured	0.0	
Data Drintada 0/04/5			

Agency:	Corporation Commission	
Program:	Utilities	

Trogram. Ounces		
	FY 2021 Actual	FY 2022 Expd. Plan
Automobile Liability - Self Insured	0.0	
General Property Damage - Self- Insured	0.0	
Automobile Physical Damage-Self Insured	0.0	
Liability Insurance Premiums	0.0	
Property Insurance Premiums	0.0	
Workers Compensation Benefit Payments	0.0	
Self Insurance - Administrative Fees	0.0	
Self Insurance - Premiums	0.0	
Self Insurance - Claim Payments	0.0	
Self Insurance - Pharmacy Claims	0.0	
Premium Tax On Altcs	0.0	
Other Insurance-Related Charges	0.0	
Internal Service Data Processing	0.0	
Internal Service Data Proc- Pc/Lan	0.0	
External Programming-Mainframe/Legacy	0.0	
External Programming- Pc/Lan/Serv/Web	0.0	
External Data Entry	0.0	
Othr External Data Proc-Mainframe/Legacy	0.0	
Othr External Data Proc-Pc/Lan/Serv/Web	0.0	
Pmt for AFIS Development & Usage	0.0	
Internal Service Telecommunications	0.0	
External Telecom Long Distance-In-State	56.5	
External Telecom Long Distance-Out-State	0.0	
Other External Telecommunication Service	0.0	
Electricity	0.0	
Sanitation Waste Disposal	0.0	
Water	0.0	
Gas And Fuel Oil For Buildings	0.0	
Other Utilities	0.0	
Building Rent Charges To State Agencies	0.0	
Priv Lease To Own Bld Rent Chrgs To Agy	0.0	
Cert Of Part Bld Rent Chrgs To Agy	0.0	
Rental Of Land And Buildings	0.0	
Rental Of Computer Equipment	0.0	
Rental Of Other Machinery And Equipment	0.0	
Miscellaneous Rent	1.8	
Interest On Overdue Payments	0.0	
All Other Interest Payments	0.0	
Internal Acct/Budg/Financial Svcs	0.0	
Other Internal Services	0.5	
Repair And Maintenance - Buildings	2.9	
Repair And Maintenance - Vehicles	0.0	
Repair And Maint - Mainframe And Legacy	0.0	
Repair And Maint-Pc/Lan/Serv/Web	0.0	
Repair And Maintenance - Other Equipment	9.2	
Other Repair And Maintenance	0.8	
Software Support And Maintenance	14.1	
Uniforms	0.0	
Inmate Clothing	0.0	
Security Supplies	0.0	
Office Supplies	5.9	

Agency:	Corporation Commission	
Program:	Utilities	

Program: Utilities		
	FY 2021 Actual	FY 2022 Expd. Plan
Computer Supplies	1.2	
Housekeeping Supplies	0.0	
Bedding And Bath Supplies	0.0	
Drugs And Medicine Supplies	0.0	
Medical Supplies	0.0	
Dental Supplies	0.0	
Automotive And Transportation Fuels	0.0	
Automotive Lubricants And Supplies	0.0	
Rpr And Maint Supplies-Not Auto Or Build	0.0	
Repair And Maintenance Supplies-Building	0.0	
Other Operating Supplies	2.1	
Publications	0.0	
Aggregate Withheld Or Paid Commissions	0.0	
Lottery Prizes	0.0	
Lottery Distribution Costs	0.0	
Material for Further Processing	0.0	
Other Resale Supplies	0.0	
Loss On Sales Of Capital Assets	0.0	
Loss on Sales of Investments	0.0	
Employee Tuition Reimbursement-Graduate	0.0	
Employee Tuition Reimb Under-Grad/Other	0.0	
Conference Registration-Attendance Fees	1.5	
Other Education And Training Costs	0.0	
Advertising	0.0	
Sponsorships	0.0	
Internal Printing	0.6	
External Printing	0.0	
Photography	0.0	
Postage And Delivery	2.9	
Document shredding and Destruction Services	0.0	
Translation and Sign Language Services	4.0	
Distribution To State Universities	0.0	
Other Intrastate Distributions	0.0	
Awards	0.0	
Entertainment And Promotional Items	0.0	
Dues	2.4	
Books- Subscriptions And Publications	4.1	
Costs For Digital Image Or Microfilm	0.0	
Revolving Fund Advances	0.0	
Credit Card Fees Over Approved Limit	0.0	
Relief Bill Expenditures	0.0	
Surplus Property Distr To State Agencies	0.0	
Security Services	0.0	
Judgments - Damages	0.0	
ICA Payments to Claimants Confidential	0.0	
,	0.0	
Jdgmnt-Confidential Restitution To Indiv		
Judgments - Non-Confidential Restitution	0.0	
Judgments - Punitive And Compensatory	0.0	
Pmts Made to Resolve/Disputes/Avoid Costs of Litigation	0.0	
Pmts For Contracted State Inmate Labor	0.3	
Payments To State Inmates	0.0	

Agency:	Corporation Commission
Program:	Utilities

Program: Utilities		
	FY 2021 Actual	FY 2022 Expd. Plan
Bad Debt Expense	0.0	
Interview Expense	0.0	
Employee Relocations-Nontaxable	0.0	
Employee Relocations-Taxable	0.0	
Non-Confidential Invest/Legal/Law Enf	0.0	
Conf/Sensitive Invest/Legal/Undercover	0.0	
Fingerprinting, Background Checks, Etc.	0.0	
Other Miscellaneous Operating	0.3	
Expenditure Category Total	111.1	138.0
Appropriated		
CC2172-A Utility Regulation Revolving (Appropriated)	109.9	138.0
CC2172-A Othicy Regulation Revolving (Appropriated)		
Non-Appropriated	109.9	138.0
CC2076-N Utility Siting Fund (Non-Appropriated)	1.2	0.0
	1.2	0.0
Fund Source Total	111.1	138.0
Current Year Expenditures		0.0
Capital Equipment Budget And Approp	0.0	
Vehicles Capital Purchase	0.0	
Vehicles Capital Leases	0.0	
Furniture Capital Purchase	0.0	
Depreciable Works Of Art & Hist Treas/Coll Capital Purcha	0.0	
Non Depr Works Of Art & Hist Treas/Coll Cap Purchase	0.0	
Furniture Capital Leases	0.0	
Computer Equipment Capital Purchase	10.0	
Computer Equipment Capital Lease	0.0	
Telecommunication Equip-Capital Purchase	0.0	
Telecommunication Equip-Capital Lease	0.0	
Other Equipment Capital Purchase	0.0	
Other Equipment Capital Leases	0.0	
Purchased Or Licensed Software-Website	0.0	
Internally Generated Software-Website	0.0	
Development in Progress	0.0	
Right-Of-Way/Easement/Extraction Rights	0.0	
Oth Int Assets purchased, licensed or internally generate	0.0	
Other intangible assets acquired by capital lease	0.0	
Other Capital Asset Purchases	0.0	
Leasehold Improvement-Capital Purchase	0.0	
Other Capital Asset Leases	0.0	
Non-Capital Equip Budget And Approp	0.0	
	0.0	
Vehicles Non-Capital Losses		
Vehicles Non-Capital Leases	0.0	
Furniture Non-Capital Purchase	40.7	
Works Of Art And Hist Treas-Non Capital	0.0	
Furniture Non-Capital Leases	0.0	
Computer Equipment Non-Capital Purchase	0.0	
Computer Equipment Non-Capital Lease	0.0	
Telecomm Equip Non-Capital Purchase	0.0	
Telecomm Equip Non-Capital Leases	0.0	
Other Equipment Non-Capital Purchase	0.0	

Agency:	Corporation Commission
Program:	Utilities

CC2172-A Utility Regulation Revolving (Appropriated) 0.0				
Other Equipment Non-Capital Lease 0.0 Purchased Or Licensed Software/Website 0.0 Internally Generated Software/Website 0.0 LICENSES AND PERMITS 0.0 Right-Of-Way/Easement/Extraction Exp 0.0 Other Intangible Assets - Purchased, Licensed or Internall 0.0 Noncapital Software/Web By Capital Lease 0.0 Other Intangible Assets Acquired by Capital Lease 0.0 Other Long Lived Tangible Assets to be Expenses 0.0 Non-Capital Equipment Excluded from Cost Allocation 0.0 Expenditure Category Total 50.7 0.0 Appropriated CC2172-A Utility Regulation Revolving (Appropriated) 50.7 0.0 Capital Outlay Expenditure Category Total 0.0 0.0 Appropriated CC2172-A Utility Regulation Revolving (Appropriated) 0.0 0.0 CC2172-A Utility Regulation Revolving (Appropriated) 0.0 0.0 CC2172-A Utility Regulation Revolving (Appropriated) 0.0 0.0 Appropriated 0.0 0.0 0.0 CC2172-A				
Other Equipment Non-Capital Lease 0.0 Purchased Or Licensed Software/Website 0.0 Internally Generated Software/Website 0.0 LICENSES AND PERMITS 0.0 Right-Of-Way/Easement/Extraction Exp 0.0 Other Intangible Assets - Purchased, Licensed or Internall 0.0 Noncapital Software/Web By Capital Lease 0.0 Other Intangible Assets Acquired by Capital Lease 0.0 Other Long Lived Tangible Assets to be Expenses 0.0 Non-Capital Equipment Excluded from Cost Allocation 50.7 0.0 Expenditure Category Total 50.7 0.0 Appropriated CC2172-A Utility Regulation Revolving (Appropriated) 50.7 0.0 Capital Outlay Expenditure Category Total 0.0 0.0 Appropriated CC2172-A Utility Regulation Revolving (Appropriated) 0.0 0.0 Cost Allocation Expenditure Category	Weapons Non-Capital Purcha	ise	0.0	
Purchased Or Licensed Software/Website Internally Generated Software/Website Internally Generated Software/Website ILCENSES AND PERMITS Right-Of-Way/Easement/Extraction Exp Other Intangible Assets - Purchased, Licensed or Internall Noncapital Software/Web By Capital Lease Other Intangible Assets Acquired by Capital Lease Other Long Lived Tangible Assets to be Expenses Non-Capital Equipment Excluded from Cost Allocation Expenditure Category Total Appropriated CC2172-A Utility Regulation Revolving (Appropriated) Expenditure Category Total Appropriated CC2172-A Utility Regulation Revolving (Appropriated) Debt Service Expenditure Category Total Appropriated CC2172-A Utility Regulation Revolving (Appropriated) Debt Service Expenditure Category Total Appropriated CC2172-A Utility Regulation Revolving (Appropriated) Debt Service Expenditure Category Total Appropriated CC2172-A Utility Regulation Revolving (Appropriated) CC2172-A Utility Regulation Revolving (Appropriated) Do 0.0 Appropriated CC2172-A Utility Regulation Revolving (Appropriated)			0.0	
LICENSES AND PERMITS	Purchased Or Licensed Softw	are/Website	0.0	
Right-Of-Way/Easement/Extraction Exp	Internally Generated Softwar	re/Website	0.0	
Other Intangible Assets - Purchased, Licensed or Internall 0.0 Noncapital Software/Web By Capital Lease 0.0 Other Intangible Assets Acquired by Capital Lease 0.0 Other Long Lived Tangible Assets to be Expenses 0.0 Non-Capital Equipment Excluded from Cost Allocation 0.0 Expenditure Category Total 50.7 0.0 Appropriated 50.7 0.0 CC2172-A Utility Regulation Revolving (Appropriated) 50.7 0.0 Capital Outlay Expenditure Category Total 0.0 0.0 Appropriated CC2172-A Utility Regulation Revolving (Appropriated) 0.0 0.0 CC2172-A Utility Regulation Revolving (Appropriated) 0.0 0.0 Debt Service Expenditure Category Total 0.0 0.0 Appropriated CC2172-A Utility Regulation Revolving (Appropriated) 0.0 0.0 Cost Allocation Expenditure Category Total 0.0 0.0 Appropriated CC2172-A Utility Regulation Revolving (Appropriated) 0.0 0.0 CC2172-A Utility Regulation Revolving (Appropriated) 0.0 0.0 App	LICENSES AND PERMITS		0.0	
Other Intangible Assets - Purchased, Licensed or Internall 0.0 Noncapital Software/Web By Capital Lease 0.0 Other Intangible Assets Acquired by Capital Lease 0.0 Other Long Lived Tangible Assets to be Expenses 0.0 Non-Capital Equipment Excluded from Cost Allocation 0.0 Expenditure Category Total 50.7 0.0 Appropriated 50.7 0.0 CC2172-A Utility Regulation Revolving (Appropriated) 50.7 0.0 Capital Outlay Expenditure Category Total 0.0 0.0 Appropriated CC2172-A Utility Regulation Revolving (Appropriated) 0.0 0.0 CC2172-A Utility Regulation Revolving (Appropriated) 0.0 0.0 Debt Service Expenditure Category Total 0.0 0.0 Appropriated CC2172-A Utility Regulation Revolving (Appropriated) 0.0 0.0 Cost Allocation Expenditure Category Total 0.0 0.0 Appropriated CC2172-A Utility Regulation Revolving (Appropriated) 0.0 0.0 CC2172-A Utility Regulation Revolving (Appropriated) 0.0 0.0 App	Right-Of-Way/Easement/Extr	action Exp	0.0	
Noncapital Software/Web By Capital Lease			0.0	
Other Intangible Assets Acquired by Capital Lease 0.0 Other Long Lived Tangible Assets to be Expenses 0.0 Non-Capital Equipment Excluded from Cost Allocation 50.7 0.0 Appropriated 50.7 0.0 CC2172-A Utility Regulation Revolving (Appropriated) 50.7 0.0 Fund Source Total 50.7 0.0 Capital Outlay Expenditure Category Total 0.0 0.0 Appropriated CC2172-A Utility Regulation Revolving (Appropriated) 0.0 0.0 CC2172-A Utility Regulation Revolving (Appropriated) 0.0 0.0 Debt Service Expenditure Category Total 0.0 0.0 Appropriated CC2172-A Utility Regulation Revolving (Appropriated) 0.0 0.0 Cost Allocation Expenditure Category Total 0.0 0.0 Appropriated CC2172-A Utility Regulation Revolving (Appropriated) 0.0 0.0 CC2172-A Utility Regulation Revolving (Appropriated) 0.0 0.0 CC2172-A Utility Regulation Revolving (Appropriated) 0.0 0.0 Appropriated 0.0 0.0	_	-	0.0	
Other Long Lived Tangible Assets to be Expenses 0.0 Non-Capital Equipment Excluded from Cost Allocation Expenditure Category Total 50.7 0.0 Appropriated 50.7 0.0 CC2172-A Utility Regulation Revolving (Appropriated) 50.7 0.0 Capital Outlay Expenditure Category Total 0.0 0.0 Appropriated CC2172-A Utility Regulation Revolving (Appropriated) 0.0 0.0 CC2172-A Utility Regulation Revolving (Appropriated) 0.0 0.0 Debt Service Expenditure Category Total 0.0 0.0 Appropriated CC2172-A Utility Regulation Revolving (Appropriated) 0.0 0.0 CC2172-A Utility Regulation Revolving (Appropriated) 0.0 0.0 CC2172-A Utility Regulation Revolving (Appropriated) 0.0 0.0 Appropriated CC2172-A Utility Regulation Revolving (Appropriated) 0.0 0.0 Transfers Expenditure Category Total 0.0 0.0 Appropriated CC2172-A Utility Regulation Revolving (Appropriated) 0.0 0.0 CC2172-A Utility Regulation Revolving (Appropriated) 0.0 0.0<			0.0	
Non-Capital Equipment Excluded from Cost Allocation Expenditure Category Total 50.7 0.0			0.0	
Expenditure Category Total 50.7 0.0			0.0	
CC2172-A Utility Regulation Revolving (Appropriated) 50.7 0.0	4.6			0.0
CC2172-A Utility Regulation Revolving (Appropriated) 50.7 0.0	Appropriated			
Fund Source Total 50.7 0.0		Revolving (Appropriated)	50.7	0.0
Capital Outlay Expenditure Category Total D.0 D.0	, · · · · · · · · · · · · · · · ·	5 (FF -F		
Capital Outlay Expenditure Category Total 0.0 0.0		Fund Source Total	-	
Expenditure Category Total 0.0		. and course rotal	30.1	0.0
Expenditure Category Total 0.0	Capital Outlay		0.0	0.0
CC2172-A Utility Regulation Revolving (Appropriated) 0.0	. ,	Expenditure Category Total		
CC2172-A Utility Regulation Revolving (Appropriated) 0.0	Appropriated			
Debt Service Expenditure Category Total 0.0 0.0		Revolving (Appropriated)	0.0	0.0
Debt Service	, -	,	0.0	0.0
Expenditure Category Total 0.0 0.0		Fund Source Total		
Expenditure Category Total 0.0 0.0				
Appropriated CC2172-A Utility Regulation Revolving (Appropriated) 0.0	Debt Service			
CC2172-A Utility Regulation Revolving (Appropriated)		Expenditure Category Total	0.0	0.0
Cost Allocation Expenditure Category Total 0.0 0.0	Appropriated			
Cost Allocation	CC2172-A Utility Regulation	Revolving (Appropriated)	0.0	0.0
Cost Allocation Expenditure Category Total 0.0 0.0			0.0	0.0
Expenditure Category Total 0.0 0.0		Fund Source Total	0.0	0.0
Expenditure Category Total 0.0 0.0	Cost Allocation		0.0	0.0
Appropriated		Expenditure Category Total		
CC2172-A Utility Regulation Revolving (Appropriated) 0.0 0.0 Fund Source Total 0.0 0.0 Transfers 0.0 0.0 Expenditure Category Total 0.0 0.0 Appropriated CC2172-A Utility Regulation Revolving (Appropriated) 0.0 0.0	Appropriated			
Transfers 0.0 0.0	•• •	Revolving (Appropriated)	0.0	0.0
Transfers 0.0 0.0 Expenditure Category Total 0.0 0.0 Appropriated CC2172-A Utility Regulation Revolving (Appropriated) 0.0 0.0	, - <u>-</u> 3.	3 () () ()		
Transfers 0.0 0.0 Expenditure Category Total 0.0 0.0 Appropriated CC2172-A Utility Regulation Revolving (Appropriated) 0.0 0.0		Fund Source Total	-	
Expenditure Category Total 0.0 0.0 Appropriated CC2172-A Utility Regulation Revolving (Appropriated) 0.0 0.0		i unu source rotai	0.0	0.0
Expenditure Category Total 0.0 0.0 Appropriated CC2172-A Utility Regulation Revolving (Appropriated) 0.0 0.0	Transfers		0.0	0.0
CC2172-A Utility Regulation Revolving (Appropriated) 0.0 0.0		Expenditure Category Total	0.0	
CC2172-A Utility Regulation Revolving (Appropriated) 0.0 0.0	Appropriated			
		Revolving (Appropriated)	0.0	0.0
v.v			0.0	0.0
Fund Source Total 0.0 0.0		Fund Source Total	-	

Employee Retirement Coverage		Personal		
Retirement System	FTE	Services	Fund#	
Arizona State Retirement System	67.8	4,384.0	CC2172-A	
ASRS – return to work	1.0	0.3	CC2172-A	

Agency:	Corporation Commission
Program:	Utilities

FY 2021 FY 2022 Actual Expd. Plan

Combined Regular & Elected Positions At/Above FICA Maximum of \$142,800

Total	Personal	FTE's not eligible for
FTE	Services	Health, Dental & Life
0.0	0.0	0.0

Agency:	Corporation Commission	
Program:	SLI Utility Audits, Studies, Investigations, and Hearings	

FY 2021 Actual Expenditure Actual Expenditure Category Potal D.0 D.0
Expenditure Category Total 0.0
Expenditure Category Total 0.0
CC2172-A Utility Regulation Revolving (Appropriated) 0.0 0
CC2172-A Utility Regulation Revolving (Appropriated) 0.0 0
Personal Services 0.0 0.0
Personal Services 0.0 0.
Personal Services
Boards and Commissions Commissions Expenditure Category Total Commissions Co
Expenditure Category Total 0.0
Appropriated CC2172-A Utility Regulation Revolving (Appropriated) 0.0
CC2172-A Utility Regulation Revolving (Appropriated)
Fund Source Total 0.0 0.0 0.0
Fund Source Total 0.0 0.0 Employee Related Expenses 0.0 0.0 Expenditure Category Total 0.0 0.0 Appropriated 0.0 0.0 CC2172-A Utility Regulation Revolving (Appropriated) 0.0 0.0 Fund Source Total 0.0 0.0 Professional and Outside Services 380.0 External Prof/Outside Serv Budg And Appn 0.0 External Investment Services 0.0 Other External Financial Services 0.0 Attorney General Legal Services 0.0 External Legal Services 3.7 External Engineer/Architect Cost - Exp 0.0 External Engineer/Architect Cost - Cap 0.0 Other Design 0.0
Fund Source Total 0.0 0.0 Employee Related Expenses 0.0 0.0 Expenditure Category Total 0.0 0.0 Appropriated 0.0 0.0 CC2172-A Utility Regulation Revolving (Appropriated) 0.0 0.0 Fund Source Total 0.0 0.0 Professional and Outside Services 380.0 External Prof/Outside Serv Budg And Appn 0.0 External Investment Services 0.0 Other External Financial Services 0.0 Attorney General Legal Services 0.0 External Legal Services 3.7 External Engineer/Architect Cost - Exp 0.0 External Engineer/Architect Cost - Cap 0.0 Other Design 0.0
Employee Related Expenses
Expenditure Category Total 0.0 0.0
Expenditure Category Total 0.0 0.0
CC2172-A Utility Regulation Revolving (Appropriated) 0.0 0.0 Fund Source Total 0.0 0.0 Professional and Outside Services 380.0 External Prof/Outside Serv Budg And Appn 0.0 External Investment Services 0.0 Other External Financial Services 0.0 Attorney General Legal Services 0.0 External Legal Services 3.7 External Engineer/Architect Cost - Exp 0.0 External Engineer/Architect Cost - Cap 0.0 Other Design 0.0
CC2172-A Utility Regulation Revolving (Appropriated) 0.0 0.0 Fund Source Total 0.0 0.0 Professional and Outside Services 380.0 External Prof/Outside Serv Budg And Appn 0.0 External Investment Services 0.0 Other External Financial Services 0.0 Attorney General Legal Services 0.0 External Legal Services 3.7 External Engineer/Architect Cost - Exp 0.0 External Engineer/Architect Cost - Cap 0.0 Other Design 0.0
Fund Source Total Professional and Outside Services External Prof/Outside Serv Budg And Appn External Investment Services Other External Financial Services Attorney General Legal Services External Legal Services External Engineer/Architect Cost - Exp External Engineer/Architect Cost- Cap Other Design
Fund Source Total 0.0 0.0 Professional and Outside Services External Prof/Outside Serv Budg And Appn External Investment Services 0.0 Other External Financial Services Attorney General Legal Services External Legal Services 2.7 External Engineer/Architect Cost - Exp External Engineer/Architect Cost- Cap Other Design 0.0 0.0 0.0 0.0 0.0 0.0 0.0 0
Professional and Outside Services External Prof/Outside Serv Budg And Appn 0.0 External Investment Services 0.0 Other External Financial Services Attorney General Legal Services 0.0 External Legal Services 3.7 External Engineer/Architect Cost - Exp External Engineer/Architect Cost- Cap Other Design
External Prof/Outside Serv Budg And Appn External Investment Services O.0 Other External Financial Services Attorney General Legal Services External Legal Services 3.7 External Engineer/Architect Cost - Exp External Engineer/Architect Cost- Cap Other Design O.0 Other Design
External Investment Services 0.0 Other External Financial Services 0.0 Attorney General Legal Services 0.0 External Legal Services 3.7 External Engineer/Architect Cost - Exp 0.0 External Engineer/Architect Cost- Cap 0.0 Other Design 0.0
Other External Financial Services 0.0 Attorney General Legal Services 0.0 External Legal Services 3.7 External Engineer/Architect Cost - Exp 0.0 External Engineer/Architect Cost- Cap 0.0 Other Design 0.0
Attorney General Legal Services 0.0 External Legal Services 3.7 External Engineer/Architect Cost - Exp 0.0 External Engineer/Architect Cost- Cap 0.0 Other Design 0.0
External Legal Services3.7External Engineer/Architect Cost - Exp0.0External Engineer/Architect Cost- Cap0.0Other Design0.0
External Engineer/Architect Cost - Exp 0.0 External Engineer/Architect Cost- Cap 0.0 Other Design 0.0
External Engineer/Architect Cost- Cap 0.0 Other Design 0.0
External Engineer/Architect Cost- Cap 0.0 Other Design 0.0
Other Design 0.0
Hospital Services 0.0
Other Medical Services 0.0
Institutional Care 0.0
Education And Training 0.0
Vendor Travel 0.0
Professional & Outside Services Excluded from Cost Alloca 0.0
Vendor Travel - Non Reportable 0.0
External Telecom Consulting Services 0.0
-
•
Non - Confidential Specialist Fees 0.0
Confidential Specialist Fees 0.0
Outside Actuarial Costs 0.0
Other Professional And Outside Services 697.4

Agency:	Corporation Commission
Program:	SLI Utility Audits, Studies, Investigations, and Hearings

		FY 2021 Actual	FY 2022 Expd. Plan
	Expenditure Category Total	701.1	380.0
Appropriated			
CC2172-A Utility Regulati	on Revolving (Appropriated)	701.1	380.0
		701.1	380.0
	Fund Source Total	701.1	380.0
Travel In-State		0.0	0.0
	Expenditure Category Total	0.0	0.0
Appropriated			
CC2172-A Utility Regulati	on Revolving (Appropriated)	0.0	0.0
		0.0	0.0
	Fund Source Total	0.0	0.0
Travel Out of State		0.0	0.0
	Expenditure Category Total	0.0	0.0
Appropriated			
CC2172-A Utility Regulati	on Revolving (Appropriated)	0.0	0.0
		0.0	0.0
	Fund Source Total	0.0	0.0
Food		0.0	0.0
	Expenditure Category Total	0.0	0.0
Appropriated			
	on Revolving (Appropriated)	0.0	0.0
		0.0	0.0
	Fund Source Total	0.0	0.0
Aid to Organizations and I	Individuals	0.0	0.0
7 lla to Organizations and .	Expenditure Category Total	0.0	0.0
Appropriated			
• • •	on Revolving (Appropriated)	0.0	0.0
, 3	3 (11 1)	0.0	0.0
	Fund Source Total	0.0	0.0
Other Operating Expenses	<u> </u>		0.0
Other Operating Expendit		0.0	
	ures Excluded from Cost Allocati	0.0	
Risk Management Charge		0.0	
Risk Management Deduct		0.0	
Risk Management Deduct		0.0	
Risk Management Deduct		0.0	
Risk Management Deduct	ible - Other	0.0	
Gen Liab- Non Physical-Ta		0.0	
Gross Proceeds Payments	To Attorneys	0.0	
General Liability- Non-Tax	able- Self Ins	0.0	
Medical Malpractice - Self-	-Insured	0.0	
Automobile Liability - Self	Insured	0.0	
General Property Damage	e - Self- Insured	0.0	
Automobile Physical Dama	age-Self Insured	0.0	
Liability Insurance Premiu	ims	0.0	

Agency:	Corporation Commission
Program:	SLI Utility Audits, Studies, Investigations, and Hearings

Trogram: OLi Otinty Addits, Otdales, investig	ations, and nearings	
	FY 2021 Actual	FY 2022 Expd. Plan
Property Insurance Premiums	0.0	
Workers Compensation Benefit Payments	0.0	
Self Insurance - Administrative Fees	0.0	
Self Insurance - Premiums	0.0	
Self Insurance - Claim Payments	0.0	
Self Insurance - Pharmacy Claims	0.0	
Premium Tax On Altcs	0.0	
Other Insurance-Related Charges	0.0	
Internal Service Data Processing	0.0	
Internal Service Data Proc- Pc/Lan	0.0	
External Programming-Mainframe/Legacy	0.0	
External Programming- Pc/Lan/Serv/Web	0.0	
External Data Entry	0.0	
Othr External Data Proc-Mainframe/Legacy	0.0	
Othr External Data Proc-Pc/Lan/Serv/Web	0.0	
Pmt for AFIS Development & Usage	0.0	
Internal Service Telecommunications	0.0	
External Telecom Long Distance-In-State	0.0	
External Telecom Long Distance-Out-State	0.0	
Other External Telecommunication Service	0.0	
Electricity	0.0	
Sanitation Waste Disposal	0.0	
Water	0.0	
Gas And Fuel Oil For Buildings	0.0	
Other Utilities	0.0	
Building Rent Charges To State Agencies	0.0	
Priv Lease To Own Bld Rent Chrgs To Agy	0.0	
Cert Of Part Bld Rent Chrgs To Agy	0.0	
Rental Of Land And Buildings	0.0	
Rental Of Computer Equipment	0.0	
Rental Of Other Machinery And Equipment	0.0	
Miscellaneous Rent	0.0	
Interest On Overdue Payments	0.0	
All Other Interest Payments	0.0	
Internal Acct/Budg/Financial Svcs	0.0	
Other Internal Services	0.0	
Repair And Maintenance - Buildings	0.0	
Repair And Maintenance - Vehicles	0.0	
Repair And Maint - Mainframe And Legacy	0.0	
Repair And Maint-Pc/Lan/Serv/Web	0.0	
Repair And Maintenance - Other Equipment	0.0	
Other Repair And Maintenance	0.0	
Software Support And Maintenance	0.0	
Uniforms	0.0	
Inmate Clothing	0.0	
Security Supplies	0.0	
Office Supplies	0.0	
Computer Supplies	0.0	
Housekeeping Supplies	0.0	
Bedding And Bath Supplies	0.0	
Drugs And Medicine Supplies	0.0	

Agency:	Corporation Commission	
Program:	SLI Utility Audits, Studies, Investigations, and Hearings	

Trogram. OLI Othity Addits, Otdales, investigations,	and ricarings	
	FY 2021 Actual	FY 2022 Expd. Plar
Medical Supplies	0.0	
Dental Supplies	0.0	
Automotive And Transportation Fuels	0.0	
Automotive Lubricants And Supplies	0.0	
Rpr And Maint Supplies-Not Auto Or Build	0.0	
Repair And Maintenance Supplies-Building	0.0	
Other Operating Supplies	0.0	
Publications	0.0	
Aggregate Withheld Or Paid Commissions	0.0	
Lottery Prizes	0.0	
Lottery Distribution Costs	0.0	
Material for Further Processing	0.0	
Other Resale Supplies	0.0	
Loss On Sales Of Capital Assets	0.0	
Loss on Sales of Investments	0.0	
Employee Tuition Reimbursement-Graduate	0.0	
Employee Tuition Reimb Under-Grad/Other	0.0	
Conference Registration-Attendance Fees	0.0	
Other Education And Training Costs	0.0	
Advertising	0.0	
Sponsorships	0.0	
Internal Printing	0.0	
External Printing	0.0	
Photography	0.0	
Postage And Delivery	0.0	
Document shredding and Destruction Services	0.0	
Translation and Sign Language Services	0.0	
Distribution To State Universities	0.0	
Other Intrastate Distributions	0.0	
Awards	0.0	
Entertainment And Promotional Items	0.0	
Dues Reaks Subscriptions And Dublications	0.0	
Books- Subscriptions And Publications Costs For Digital Image Or Microfilm	0.0 0.0	
Costs For Digital Image Or Microfilm Revolving Fund Advances	0.0	
Credit Card Fees Over Approved Limit	0.0	
Relief Bill Expenditures	0.0	
Surplus Property Distr To State Agencies	0.0	
Security Services	0.0	
Judgments - Damages	0.0	
ICA Payments to Claimants Confidential	0.0	
Jdgmnt-Confidential Restitution To Indiv	0.0	
Judgments - Non-Confidential Restitution	0.0	
Judgments - Punitive And Compensatory	0.0	
Pmts Made to Resolve/Disputes/Avoid Costs of Litigation	0.0	
Pmts For Contracted State Inmate Labor	0.0	
Payments To State Inmates	0.0	
Bad Debt Expense	0.0	
Interview Expense	0.0	
Employee Relocations-Nontaxable	0.0	
Employee Relocations-Taxable	0.0	
Employee Nelocations Taxable	0.0	

Agency:	Corporation Commission	
Program:	SLI Utility Audits, Studies, Investigations, and Hearings	

Program: SLI Utility Audits, Studies, Investigations, and Hearings				
	FY 2021 Actual	FY 2022 Expd. Plar		
Non-Confidential Invest/Legal/Law Enf	0.0			
Conf/Sensitive Invest/Legal/Undercover	0.0			
Fingerprinting, Background Checks, Etc.	0.0			
Other Miscellaneous Operating	0.0			
Expenditure Category Total	0.0	0.0		
Appropriated				
CC2172-A Utility Regulation Revolving (Appropriated)	0.0	0.0		
	0.0	0.0		
Fund Source Total	0.0	0.0		
Current Year Expenditures		0.0		
Capital Equipment Budget And Approp	0.0			
Vehicles Capital Purchase	0.0			
Vehicles Capital Leases	0.0			
Furniture Capital Purchase	0.0			
Depreciable Works Of Art & Hist Treas/Coll Capital Purcha	0.0			
Non Depr Works Of Art & Hist Treas/Coll Cap Purchase	0.0			
Furniture Capital Leases	0.0			
Computer Equipment Capital Purchase	0.0			
Computer Equipment Capital Lease	0.0			
Telecommunication Equip-Capital Purchase	0.0			
Telecommunication Equip-Capital Lease	0.0			
Other Equipment Capital Purchase	0.0			
Other Equipment Capital Leases	0.0			
Purchased Or Licensed Software-Website	0.0			
Internally Generated Software-Website	0.0			
Development in Progress	0.0			
Right-Of-Way/Easement/Extraction Rights	0.0			
Oth Int Assets purchased, licensed or internally generate	0.0			
Other intangible assets acquired by capital lease	0.0			
Other Capital Asset Purchases	0.0			
Leasehold Improvement-Capital Purchase	0.0			
Other Capital Asset Leases	0.0			
Non-Capital Equip Budget And Approp	0.0			
Vehicles Non-Capital Purchase	0.0			
Vehicles Non-Capital Leases	0.0			
Furniture Non-Capital Purchase	0.0			
Works Of Art And Hist Treas-Non Capital	0.0			
Furniture Non-Capital Leases	0.0			
Computer Equipment Non-Capital Purchase	0.0			
Computer Equipment Non-Capital Lease	0.0			
Telecomm Equip Non-Capital Purchase	0.0			
Telecomm Equip Non-Capital Leases	0.0			
Other Equipment Non-Capital Purchase	0.0			
Weapons Non-Capital Purchase	0.0			
Other Equipment Non-Capital Lease	0.0			
Purchased Or Licensed Software/Website	0.0			
Internally Generated Software/Website	0.0			
LICENSES AND PERMITS	0.0			
Right-Of-Way/Easement/Extraction Exp	0.0			
Other Intangible Assets - Purchased, Licensed or Internall	0.0			

Agency:	Corporation Commission	
Program:	SLI Utility Audits, Studies, Investigations, and Hearings	

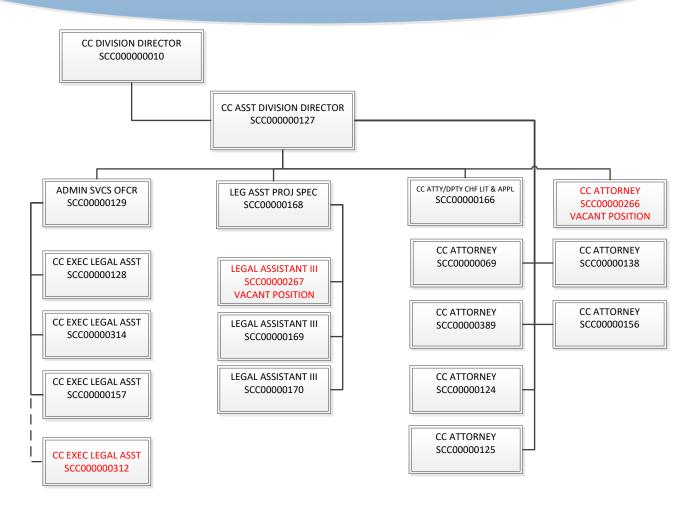
		FY 2021 Actual	FY 2022 Expd. Plan
Noncapital Software/Web I	By Capital Lease	0.0	
Other Intangible Assets Ac		0.0	
Other Long Lived Tangible		0.0	
	cluded from Cost Allocation	0.0	
	Expenditure Category Total	0.0	0.0
Appropriated			
CC2172-A Utility Regulation	on Revolving (Appropriated)	0.0	0.0
		0.0	0.0
	Fund Source Total	0.0	0.0
Capital Outlay		0.0	0.0
	Expenditure Category Total	0.0	0.0
Appropriated			
CC2172-A Utility Regulation	n Revolving (Appropriated)	0.0	0.0
		0.0	0.0
	Fund Source Total	0.0	0.0
Debt Service		0.0	0.0
	Expenditure Category Total	0.0	0.0
Appropriated			
CC2172-A Utility Regulation	n Revolving (Appropriated)	0.0	0.0
		0.0	0.0
	Fund Source Total	0.0	0.0
Cost Allocation		0.0	0.0
	Expenditure Category Total	0.0	0.0
Appropriated			
CC2172-A Utility Regulation	n Revolving (Appropriated)	0.0	0.0
		0.0	0.0
	Fund Source Total	0.0	0.0
Transfers		0.0	0.0
	Expenditure Category Total	0.0	0.0
Appropriated			
CC2172-A Utility Regulation	n Revolving (Appropriated)	0.0	0.0
		- 0.0	
		0.0	0.0

Combined Regular & Elected Positions At/Above FICA Maximum of \$142,800

Total Personal FTE's not eligible for Health, Dental & Life

0.0 0.0 0.0 0.0

ARIZONA CORPORATION COMMISSION LEGAL DIVISION



Program Summary of Expenditures and Budget Request

Agency:	Corporation Commission
Program:	Legal

		FY 2021 Actual	FY 2022 Expd. Plan	FY 2023 Fund. Issue	FY 2023 Total Reques
Progr	ram Summary				
8-1	Legal	1,674.9	2,052.1	0.0	2,052.1
	Program Summary Total:	1,674.9	2,052.1	0.0	2,052.1
Expe	nditure Categories				
0000	FTE Positions	15.5	18.0	0.0	18.0
6000	Personal Services	1,214.3	1,434.1	0.0	1,434.1
6100	Employee Related Expenses	388.5	473.3	0.0	473.3
6200	Professional and Outside Services	24.9	47.0	0.0	47.0
6500	Travel In-State	0.0	6.0	0.0	6.0
6600	Travel Out of State	0.0	6.5	0.0	6.5
6700	Food	0.0	0.0	0.0	0.0
6800	Aid to Organizations and Individuals	0.0	0.0	0.0	0.0
7000	Other Operating Expenses	45.7	70.2	0.0	70.2
8000	Equipment	1.5	15.0	0.0	15.0
8100	Capital Outlay	0.0	0.0	0.0	0.0
8600	Debt Service	0.0	0.0	0.0	0.0
9000	Cost Allocation	0.0	0.0	0.0	0.0
9100	Transfers	0.0	0.0	0.0	0.0
	Expenditure Categories Total:	1,674.9	2,052.1	0.0	2,052.1
Fund	Source				
Appro	priated Funds				
CC21	72-A Utility Regulation Revolving (Appropriated)	1,674.9	2,052.1	0.0	2,052.1
		1,674.9	2,052.1	0.0	2,052.1
	Fund Source Total:	1,674.9	2,052.1	0.0	2,052.1

Agency: Corporation Commission Program: Legal		mission				
		_	FY 2021 Actual	FY 2022 Expd. Plan	FY 2023 Fund. Issue	FY 2023 Total Reques
Fund:	CC2172-A Utility Regulation	Revolving (Appro	opriated)			
Progra	am Expenditures					
	COST CENTER/PROGRAM BUDGE	T UNIT				
8-1	Legal		1,674.9	2,052.1	0.0	2,052.
	•	Total	1,674.9	2,052.1	0.0	2,052.
Appro	priated Funding					
Expend	liture Categories					
	FTE Positions		15.5	18.0	0.0	18.0
	Personal Services		1,214.3	1,434.1	0.0	1,434.1
	Employee Related Expenses		388.5	473.3	0.0	473.3
	Professional and Outside Services		24.9	47.0	0.0	47.0
	Travel In-State		0.0	6.0	0.0	6.0
	Travel Out of State		0.0	6.5	0.0	6.5
	Food		0.0	0.0	0.0	0.0
	Aid to Organizations and Individua	als	0.0	0.0	0.0	0.0
	Other Operating Expenses		45.7	70.2	0.0	70.2
	Equipment		1.5	15.0	0.0	15.0
	Capital Outlay		0.0	0.0	0.0	0.0
	Debt Service		0.0	0.0	0.0	0.0
	Cost Allocation		0.0	0.0	0.0	0.0
	Transfers		0.0	0.0	0.0	0.0
Expenditure Categories Total:		1,674.9	2,052.1	0.0	2,052.1	
=und C	C2172-A Total:	-	1,674.9	2,052.1	0.0	2,052.1
Program 8 Total:		1,674.9	2,052.1	0.0	2,052.1	

Agency: Corporation Commission
Program: Legal

		FY 2021	FY 2022	FY 2023	FY 2023
Expenditure Categories		Actual	Expd. Plan	Fund. Issue	Total Request
0000	FTE	15.5	18.0	0.0	18.0
6000	Personal Services	1,214.3	1,434.1	0.0	1,434.1
6100	Employee Related Expenses	388.5	473.3	0.0	473.3
6200	Professional and Outside Services	24.9	47.0	0.0	47.0
6500	Travel In-State	0.0	6.0	0.0	6.0
6600	Travel Out of State	0.0	6.5	0.0	6.5
6700	Food	0.0	0.0	0.0	0.0
6800	Aid to Organizations and Individuals	0.0	0.0	0.0	0.0
7000	Other Operating Expenses	45.7	70.2	0.0	70.2
8000	Equipment	1.5	15.0	0.0	15.0
8100	Capital Outlay	0.0	0.0	0.0	0.0
8600	Debt Service	0.0	0.0	0.0	0.0
9000	Cost Allocation	0.0	0.0	0.0	0.0
9100	Transfers	0.0	0.0	0.0	0.0
	Expenditure Categories Total:	1,674.9	2,052.1	0.0	2,052.1
Fund	Source				
Appro	priated Funds				
CC21	72-A Utility Regulation Revolving (Appropriated)	1,674.9	2,052.1	0.0	2,052.1
		1,674.9	2,052.1	0.0	2,052.1
	Fund Source Total:	1,674.9	2,052.1	0.0	2,052.1

Agency:	Corporation Commission				
		FY 2021 Actual	FY 2022 Expd. Plan	FY 2023 Fund. Issue	FY 2023 Total Request
Program:	Legal				
Fund:	CC2172-A Utility Regulation Revolving				
Appropr	riated				
0000	FTE	15.5	18.0	0.0	18.0
6000	Personal Services	1,214.3	1,434.1	0.0	1,434.1
6100	Employee Related Expenses	388.5	473.3	0.0	473.3
6200	Professional and Outside Services	24.9	47.0	0.0	47.0
6500	Travel In-State	0.0	6.0	0.0	6.0
6600	Travel Out of State	0.0	6.5	0.0	6.5
6700	Food	0.0	0.0	0.0	0.0
6800	Aid to Organizations and Individuals	0.0	0.0	0.0	0.0
7000	Other Operating Expenses	45.7	70.2	0.0	70.2
8000	Equipment	1.5	15.0	0.0	15.0
8100	Capital Outlay	0.0	0.0	0.0	0.0
8600	Debt Service	0.0	0.0	0.0	0.0
9000	Cost Allocation	0.0	0.0	0.0	0.0
9100	Transfers	0.0	0.0	0.0	0.0
Appro	priated Total:	1,674.9	2,052.1	0.0	2,052.1
Fund Total	Fund Total:		2,052.1	0.0	2,052.1
rogram Total For Selected Funds:		1,674.9	2,052.1	0.0	2,052.1

FTE Expenditure Category Total 15.5 18.0 15.5	Agency: Corpora	tion Commission		
FTE	Program: Legal			
Expenditure Category Total 15.5 18.0				
Page	FTE		15.5	18.0
CC2172-A Utility Regulation Revolving (Appropriated) 15.5 18.0 Fund Source Total 15.5 18.0 Personal Services 1,214.3 1,434.1 Boards and Commissions 0.0 0.0 Expenditure Category Total 1,214.3 1,434.1 Uppropriated 1,214.3 1,434.1 CC2172-A Utility Regulation Revolving (Appropriated) 1,214.3 1,434.1 Employee Related Expenses 388.5 473.3 Expenditure Category Total		Expenditure Category Total	15.5	18.0
Personal Services	Appropriated			
Personal Services 1,214.3 1,434.1 Boards and Commissions 0.0 0.0 Expenditure Category Total 1,214.3 1,434.1 Appropriated 1,214.3 1,434.1 CC2172-A Utility Regulation Revolving (Appropriated) 1,214.3 1,434.1 Employee Related Expenses 388.5 473.3 Expenditure Category Total 388.5 473.3 Appropriated 388.5 473.3 CC2172-A Utility Regulation Revolving (Appropriated) 388.5 473.3 Appropriated 388.5 473.3 Fund Source Total 388.5 473.3 Professional and Outside Services 47.0 External Prof/Outside Serv Budg And Appn 0.0 External Investment Services 0.0 Attorney General Legal Services 0.0 External Legal Services 0.0 External Engineer/Architect Cost - Exp 0.0 External Engineer/Architect Cost - Exp 0.0 External Engineer/Architect Cost - Exp 0.0 Other Design 0.0 Temporary Agency Serv	CC2172-A Utility Regulation	Revolving (Appropriated)	15.5	18.0
Personal Services 1,214.3 1,434.1 Boards and Commissions Expenditure Category Total 1,214.3 1,434.1 Appropriated CC2172-A Utility Regulation Revolving (Appropriated) 1,214.3 1,434.1 Fund Source Total 1,214.3 1,434.1 Employee Related Expenses 388.5 473.3 Expenditure Category Total 388.5 473.3			15.5	18.0
Boards and Commissions Expenditure Category Total 1,214.3 1,434.1 1,441.1 1,434.1		Fund Source Total	15.5	18.0
Expenditure Category Total 1,214.3 1,434.1	Personal Services		1,214.3	1,434.1
Appropriated 1,214.3 1,434.1 1,214.3 1,434.1 1,214.3 1,434.1 1,214.3 1,434.1 1,214.3 1,434.1 1,214.3 1,434.1 1,214.3 1,434.1 1,214.3 1,434.1 1,214.3 1,434.1 1,214.3 1,434.1 1,214.3 1,434.1 1,214.3 1,434.1 1,214.3 1,434.1 1,214.3 1,214.3 1,434.1 1,214.3	Boards and Commissions		0.0	0.0
CC2172-A Utility Regulation Revolving (Appropriated) 1,214.3 1,434.1 1,214.3 1,434.1 1,214.3 1,434.1 1,214.3 1,434.1 1,214.3 1,434.1 1,214.3 1,434.1 1,214.3 1,214.3 1,434.1 1,214.3		Expenditure Category Total	1,214.3	1,434.1
1,214.3	Appropriated	Dovalving (Appropriated)	1 214 2	1 424 1
Employee Related Expenses 388.5 473.3	CC2172-A Utility Regulation	Revolving (Appropriated)	-	·
Employee Related Expenses Expenditure Category Total 388.5 473.3 Appropriated CC2172-A Utility Regulation Revolving (Appropriated) 388.5 473.3 Fund Source Total 388.5 473.3 Professional and Outside Services External Prof/Outside Serv Budg And Appn External Investment Services Other External Financial Services Other External Financial Services Attorney General Legal Services External Legal Services External Engineer/Architect Cost - Exp External Engineer/Architect Cost - Exp Other Design Temporary Agency Services Other Medical Services Education And Training Vendor Travel Professional & Outside Services Excluded from Cost Alloca Vendor Travel - Non Reportable External Telecom Consulting Services Costs related to those in custody of the State Non - Confidential Specialist Fees Outside Actuarial Costs Outside Actuarial Costs				
Professional and Outside Services 17.0		Fund Source Total	1,214.3	1,434.1
Professional and Outside Services 100	Employee Related Expenses		388.5	473.3
CC2172-A Utility Regulation Revolving (Appropriated) 388.5 473.3 Fund Source Total 388.5 473.3 Professional and Outside Services 47.0 External Prof/Outside Serv Budg And Appn 0.0 External Investment Services 0.0 Other External Financial Services 0.0 Attorney General Legal Services 0.0 External Engineer/Architect Cost - Exp 0.0 External Engineer/Architect Cost - Exp 0.0 External Engineer/Architect Cost - Cap 0.0 Other Design 0.0 Temporary Agency Services 0.0 Hospital Services 0.0 Other Medical Services 0.0 Institutional Care 0.0 Education And Training 0.0 Vendor Travel 0.0 Professional & Outside Services Excluded from Cost Alloca 0.0 Vendor Travel - Non Reportable 0.0 External Telecom Consulting Services 0.0 Costs related to those in custody of the State 0.0 Non - Confidential Specialist Fees 0.0 Outside Actuaria	r - /	Expenditure Category Total		
CC2172-A Utility Regulation Revolving (Appropriated) 388.5 473.3 Fund Source Total 388.5 473.3 Professional and Outside Services 47.0 External Prof/Outside Serv Budg And Appn 0.0 External Investment Services 0.0 Other External Financial Services 0.0 Attorney General Legal Services 0.0 External Engineer/Architect Cost - Exp 0.0 External Engineer/Architect Cost - Exp 0.0 External Engineer/Architect Cost - Cap 0.0 Other Design 0.0 Temporary Agency Services 0.0 Hospital Services 0.0 Other Medical Services 0.0 Institutional Care 0.0 Education And Training 0.0 Vendor Travel 0.0 Professional & Outside Services Excluded from Cost Alloca 0.0 Vendor Travel - Non Reportable 0.0 External Telecom Consulting Services 0.0 Costs related to those in custody of the State 0.0 Non - Confidential Specialist Fees 0.0 Outside Actuaria	Appropriated	-		
Fund Source Total388.5473.3Professional and Outside Services47.0External Prof/Outside Serv Budg And Appn0.0External Investment Services0.0Other External Financial Services0.0Attorney General Legal Services0.0External Legal Services24.9External Engineer/Architect Cost - Exp0.0External Engineer/Architect Cost- Cap0.0Other Design0.0Temporary Agency Services0.0Hospital Services0.0Other Medical Services0.0Institutional Care0.0Education And Training0.0Vendor Travel0.0Professional & Outside Services Excluded from Cost Alloca0.0Vendor Travel - Non Reportable0.0External Telecom Consulting Services0.0Costs related to those in custody of the State0.0Non - Confidential Specialist Fees0.0Confidential Specialist Fees0.0Outside Actuarial Costs0.0		Revolving (Appropriated)	388.5	473.3
Fund Source Total388.5473.3Professional and Outside Services47.0External Prof/Outside Serv Budg And Appn0.0External Investment Services0.0Other External Financial Services0.0Attorney General Legal Services0.0External Legal Services24.9External Engineer/Architect Cost - Exp0.0External Engineer/Architect Cost- Cap0.0Other Design0.0Temporary Agency Services0.0Hospital Services0.0Other Medical Services0.0Institutional Care0.0Education And Training0.0Vendor Travel0.0Professional & Outside Services Excluded from Cost Alloca0.0Vendor Travel - Non Reportable0.0External Telecom Consulting Services0.0Costs related to those in custody of the State0.0Non - Confidential Specialist Fees0.0Confidential Specialist Fees0.0Outside Actuarial Costs0.0			388.5	473.3
External Prof/Outside Serv Budg And Appn External Investment Services Other External Financial Services Attorney General Legal Services External Legal Services External Legal Services External Engineer/Architect Cost - Exp External Engineer/Architect Cost - Cap Other Design Temporary Agency Services Hospital Services Other Medical		Fund Source Total	388.5	. ———
External Prof/Outside Serv Budg And Appn External Investment Services Other External Financial Services Attorney General Legal Services External Legal Services External Legal Services External Engineer/Architect Cost - Exp External Engineer/Architect Cost - Cap Other Design Temporary Agency Services Hospital Services Other Medical Services Other Medical Services Institutional Care Education And Training Vendor Travel Professional & Outside Services Excluded from Cost Alloca Vendor Travel - Non Reportable External Telecom Consulting Services Oocots related to those in custody of the State Non - Confidential Specialist Fees Outside Actuarial Costs Outside Actuarial Costs	Professional and Outside Seri	vicos		47.0
External Investment Services Other External Financial Services Attorney General Legal Services External Legal Services External Legal Services External Engineer/Architect Cost - Exp External Engineer/Architect Cost - Exp External Engineer/Architect Cost - Cap Other Design Other Design Other Design Other Design Other Medical Services Other Me			0.0	47.0
Other External Financial Services Attorney General Legal Services External Legal Services External Legal Services External Engineer/Architect Cost - Exp External Engineer/Architect Cost - Cap Other Design Other Design Other Design Other Medical Services Other Medical Service				
Attorney General Legal Services External Legal Services External Engineer/Architect Cost - Exp External Engineer/Architect Cost - Exp External Engineer/Architect Cost - Exp O.0 Other Design O.0 Temporary Agency Services O.0 Hospital Services O.0 Other Medical Services O.0 Institutional Care Education And Training O.0 Vendor Travel Professional & Outside Services Excluded from Cost Alloca Vendor Travel - Non Reportable External Telecom Consulting Services O.0 Costs related to those in custody of the State Non - Confidential Specialist Fees O.0 Outside Actuarial Costs O.0 Outside Actuarial Costs				
External Legal Services 24.9 External Engineer/Architect Cost - Exp 0.0 External Engineer/Architect Cost - Cap 0.0 Other Design 0.0 Temporary Agency Services 0.0 Hospital Services 0.0 Other Medical Services 0.0 Institutional Care 0.0 Education And Training 0.0 Vendor Travel 0.0 Professional & Outside Services Excluded from Cost Alloca 0.0 Vendor Travel - Non Reportable 0.0 External Telecom Consulting Services 0.0 Costs related to those in custody of the State 0.0 Non - Confidential Specialist Fees 0.0 Outside Actuarial Costs 0.0				
External Engineer/Architect Cost - Exp External Engineer/Architect Cost- Cap Other Design Other Design Other Design Other Medical Services Other				
External Engineer/Architect Cost- Cap Other Design Temporary Agency Services 0.0 Hospital Services 0.0 Other Medical Services 0.0 Institutional Care Education And Training 0.0 Vendor Travel Professional & Outside Services Excluded from Cost Alloca Vendor Travel - Non Reportable External Telecom Consulting Services 0.0 Costs related to those in custody of the State Non - Confidential Specialist Fees 0.0 Outside Actuarial Costs 0.0 Outside Actuarial Costs 0.0 Outside Actuarial Costs		Cost - Exp		
Other Design 0.0 Temporary Agency Services 0.0 Hospital Services 0.0 Other Medical Services 0.0 Institutional Care 0.0 Education And Training 0.0 Vendor Travel 0.0 Professional & Outside Services Excluded from Cost Alloca 0.0 Vendor Travel - Non Reportable 0.0 External Telecom Consulting Services 0.0 Costs related to those in custody of the State 0.0 Non - Confidential Specialist Fees 0.0 Outside Actuarial Costs 0.0			0.0	
Temporary Agency Services 0.0 Hospital Services 0.0 Other Medical Services 0.0 Institutional Care 0.0 Education And Training 0.0 Vendor Travel 0.0 Professional & Outside Services Excluded from Cost Alloca 0.0 Vendor Travel - Non Reportable 0.0 External Telecom Consulting Services 0.0 Costs related to those in custody of the State 0.0 Non - Confidential Specialist Fees 0.0 Outside Actuarial Costs 0.0			0.0	
Hospital Services 0.0 Other Medical Services 0.0 Institutional Care 0.0 Education And Training 0.0 Vendor Travel 0.0 Professional & Outside Services Excluded from Cost Alloca 0.0 Vendor Travel - Non Reportable 0.0 External Telecom Consulting Services 0.0 Costs related to those in custody of the State 0.0 Non - Confidential Specialist Fees 0.0 Confidential Specialist Fees 0.0 Outside Actuarial Costs 0.0			0.0	
Institutional Care 0.0 Education And Training 0.0 Vendor Travel 0.0 Professional & Outside Services Excluded from Cost Alloca 0.0 Vendor Travel - Non Reportable 0.0 External Telecom Consulting Services 0.0 Costs related to those in custody of the State 0.0 Non - Confidential Specialist Fees 0.0 Confidential Specialist Fees 0.0 Outside Actuarial Costs 0.0			0.0	
Education And Training Vendor Travel 0.0 Professional & Outside Services Excluded from Cost Alloca Vendor Travel - Non Reportable External Telecom Consulting Services 0.0 Costs related to those in custody of the State Non - Confidential Specialist Fees 0.0 Confidential Specialist Fees 0.0 Outside Actuarial Costs			0.0	
Vendor Travel 0.0 Professional & Outside Services Excluded from Cost Alloca 0.0 Vendor Travel - Non Reportable 0.0 External Telecom Consulting Services 0.0 Costs related to those in custody of the State 0.0 Non - Confidential Specialist Fees 0.0 Confidential Specialist Fees 0.0 Outside Actuarial Costs 0.0	Institutional Care		0.0	
Professional & Outside Services Excluded from Cost Alloca Vendor Travel - Non Reportable External Telecom Consulting Services Costs related to those in custody of the State Non - Confidential Specialist Fees Confidential Specialist Fees Outside Actuarial Costs 0.0 0.0	Education And Training		0.0	
Vendor Travel - Non Reportable0.0External Telecom Consulting Services0.0Costs related to those in custody of the State0.0Non - Confidential Specialist Fees0.0Confidential Specialist Fees0.0Outside Actuarial Costs0.0	Vendor Travel		0.0	
External Telecom Consulting Services 0.0 Costs related to those in custody of the State 0.0 Non - Confidential Specialist Fees 0.0 Confidential Specialist Fees 0.0 Outside Actuarial Costs 0.0	Professional & Outside Service	es Excluded from Cost Alloca	0.0	
Costs related to those in custody of the State 0.0 Non - Confidential Specialist Fees 0.0 Confidential Specialist Fees 0.0 Outside Actuarial Costs 0.0	Vendor Travel - Non Reporta	ble	0.0	
Non - Confidential Specialist Fees 0.0 Confidential Specialist Fees 0.0 Outside Actuarial Costs 0.0	External Telecom Consulting	Services	0.0	
Confidential Specialist Fees 0.0 Outside Actuarial Costs 0.0	Costs related to those in cust	ody of the State	0.0	
Outside Actuarial Costs 0.0	Non - Confidential Specialist	Fees	0.0	
	Confidential Specialist Fees		0.0	
Other Professional And Outside Services 0.0	Outside Actuarial Costs		0.0	
	Other Professional And Outsi	de Services	0.0	

Agency:	Corporation Commission	
Program:	Legal	

1 Togram: Legal			
		FY 2021 Actual	FY 2022 Expd. Plan
Expenditure Catego	ory Total	24.9	47.0
Appropriated		24.0	47.0
CC2172-A Utility Regulation Revolving (Appropriated))	24.9	47.0
		24.9	47.0
Fund Source Total		24.9	47.0
Travel In-State		0.0	6.0
Expenditure Category	ory Total	0.0	6.0
Appropriated			
CC2172-A Utility Regulation Revolving (Appropriated))	0.0	6.0
		0.0	6.0
Fund Source Total		0.0	6.0
Travel Out of State		0.0	6.5
Expenditure Category	ory Total	0.0	6.5
Appropriated	•		
CC2172-A Utility Regulation Revolving (Appropriated))	0.0	6.5
, 5 5 (•	0.0	6.5
Fund Source Total		0.0	6.5
- and source rotal			0.0
Food		0.0	0.0
Expenditure Category	ory Total	0.0	0.0
Appropriated			
CC2172-A Utility Regulation Revolving (Appropriated))	0.0	0.0
		0.0	0.0
Fund Source Total		0.0	0.0
Aid to Organizations and Individuals		0.0	0.0
Expenditure Category	ory Total	0.0	0.0
Appropriated .			
CC2172-A Utility Regulation Revolving (Appropriated))	0.0	0.0
collination in the second seco	,	0.0	0.0
Fund Source Total		0.0	0.0
		0.0	0.0
Other Operating Expenses			70.2
Other Operating Expenditures Budg Approp		0.0	
Other Operating Expenditures Excluded from Cost Allo	ocati	0.0	
Risk Management Charges To State Agency		0.0	
Risk Management Deductible - Indemnity		0.0	
Risk Management Deductible - Legal		0.0	
Risk Management Deductible - Medical		0.0	
Risk Management Deductible - Other		0.0	
Gen Liab- Non Physical-Taxable- Self Ins		0.0	
Gross Proceeds Payments To Attorneys		0.0	
General Liability- Non-Taxable- Self Ins		0.0	
Medical Malpractice - Self-Insured		0.0	
Automobile Liability - Self Insured		0.0	
General Property Damage - Self- Insured		0.0	
Automobile Physical Damage-Self Insured		0.0	
Liability Insurance Premiums		0.0	

Agency:	Corporation Commission
Program:	Legal

Trogram. Legal		
	FY 2021 Actual	FY 2022 Expd. Plan
Property Insurance Premiums	0.0	
Workers Compensation Benefit Payments	0.0	
Self Insurance - Administrative Fees	0.0	
Self Insurance - Premiums	0.0	
Self Insurance - Claim Payments	0.0	
Self Insurance - Pharmacy Claims	0.0	
Premium Tax On Altcs	0.0	
Other Insurance-Related Charges	0.1	
Internal Service Data Processing	0.0	
Internal Service Data Proc- Pc/Lan	0.0	
External Programming-Mainframe/Legacy	0.0	
External Programming- Pc/Lan/Serv/Web	0.0	
External Data Entry	0.0	
Othr External Data Proc-Mainframe/Legacy	0.0	
Othr External Data Proc-Pc/Lan/Serv/Web	0.0	
Pmt for AFIS Development & Usage	0.0	
Internal Service Telecommunications	0.0	
External Telecom Long Distance-In-State	10.0	
External Telecom Long Distance-Out-State	0.0	
Other External Telecommunication Service	0.0	
Electricity	0.0	
Sanitation Waste Disposal	0.0	
Water	0.0	
Gas And Fuel Oil For Buildings	0.0	
Other Utilities	0.0	
Building Rent Charges To State Agencies	0.0	
Priv Lease To Own Bld Rent Chrgs To Agy	0.0	
Cert Of Part Bld Rent Chrgs To Agy	0.0	
Rental Of Land And Buildings	0.0	
Rental Of Computer Equipment	0.0	
Rental Of Other Machinery And Equipment	0.0	
Miscellaneous Rent	0.0	
Interest On Overdue Payments	0.0	
All Other Interest Payments	0.0	
Internal Acct/Budg/Financial Svcs	0.0	
Other Internal Services	0.3	
Repair And Maintenance - Buildings	0.0	
Repair And Maintenance - Vehicles	0.0	
Repair And Maint - Mainframe And Legacy	0.0	
Repair And Maint-Pc/Lan/Serv/Web	0.0	
Repair And Maintenance - Other Equipment	5.7	
Other Repair And Maintenance	0.2	
Software Support And Maintenance	0.0	
Uniforms	0.0	
Inmate Clothing	0.0	
Security Supplies	0.0	
Office Supplies	3.9	
Computer Supplies	1.4	
Housekeeping Supplies	0.0	
Bedding And Bath Supplies	0.0	
Drugs And Medicine Supplies	0.0	

Agency:	Corporation Commission
Program:	Legal

1 Togram.		
	FY 2021 Actual	FY 2022 Expd. Plar
Medical Supplies	0.0	
Dental Supplies	0.0	
Automotive And Transportation Fuels	0.0	
Automotive Lubricants And Supplies	0.0	
Rpr And Maint Supplies-Not Auto Or Build	0.0	
Repair And Maintenance Supplies-Building	0.0	
Other Operating Supplies	2.2	
Publications	0.0	
Aggregate Withheld Or Paid Commissions	0.0	
Lottery Prizes	0.0	
Lottery Distribution Costs	0.0	
Material for Further Processing	0.0	
Other Resale Supplies	0.0	
Loss On Sales Of Capital Assets	0.0	
Loss on Sales of Investments	0.0	
Employee Tuition Reimbursement-Graduate	0.0	
Employee Tuition Reimb Under-Grad/Other	0.0	
Conference Registration-Attendance Fees	0.0	
Other Education And Training Costs	3.6	
Advertising	0.0	
Sponsorships	0.0	
Internal Printing	0.1	
External Printing	0.0	
Photography	0.0	
Postage And Delivery	0.1	
Document shredding and Destruction Services	0.0	
Translation and Sign Language Services	0.0	
Distribution To State Universities	0.0	
Other Intrastate Distributions	0.0	
Awards	0.0	
Entertainment And Promotional Items	0.0	
Dues	4.4	
Books- Subscriptions And Publications	13.3	
Costs For Digital Image Or Microfilm	0.0	
Revolving Fund Advances	0.0	
Credit Card Fees Over Approved Limit	0.0	
Relief Bill Expenditures	0.0	
Surplus Property Distr To State Agencies	0.0	
Security Services	0.0	
Judgments - Damages	0.0	
ICA Payments to Claimants Confidential	0.0	
Jdgmnt-Confidential Restitution To Indiv	0.0	
Judgments - Non-Confidential Restitution	0.0	
Judgments - Punitive And Compensatory	0.0	
Pmts Made to Resolve/Disputes/Avoid Costs of Litigation	0.0	
Pmts For Contracted State Inmate Labor	0.0	
Payments To State Inmates	0.0	
Bad Debt Expense	0.0	
Interview Expense	0.0	
Employee Relocations-Nontaxable	0.0	
Employee Relocations-Taxable	0.0	

Agency:	Corporation Commission	
Program:	Legal	

Program:	Legal			
			FY 2021 Actual	FY 2022 Expd. Plan
Non-Confidentia	al Invest/Legal/Law Er	ıf	0.0	
	invest/Legal/Undercov		0.0	
	Background Checks, E		0.0	
Other Miscellan			0.4	
		enditure Category Total	45.7	70.2
Appropriated				
CC2172-A Utilit	y Regulation Revolving	g (Appropriated)	45.7	70.2
			45.7	70.2
	Fun	d Source Total	45.7	70.2
Current Year Ex	penditures			15.0
	ent Budget And Appro	D	0.0	
Vehicles Capita		•	0.0	
Vehicles Capita			0.0	
Furniture Capita			0.0	
	rks Of Art & Hist Trea	s/Coll Capital Purcha	0.0	
•	s Of Art & Hist Treas/		0.0	
Furniture Capita	·		0.0	
•	ment Capital Purchas	e	0.0	
	ment Capital Lease		0.0	
	tion Equip-Capital Pur	chase	0.0	
	tion Equip-Capital Lea		0.0	
	nt Capital Purchase		0.0	
	nt Capital Leases		0.0	
Purchased Or L	censed Software-Web	site	0.0	
Internally Gene	rated Software-Websit	e	0.0	
Development in			0.0	
	asement/Extraction Ri	ights	0.0	
	purchased, licensed of		0.0	
Other intangible	assets acquired by ca	apital lease	0.0	
Other Capital A	sset Purchases		0.0	
Leasehold Impi	ovement-Capital Purch	nase	0.0	
Other Capital A	sset Leases		0.0	
Non-Capital Eq	ip Budget And Approp)	0.0	
Vehicles Non-C	apital Purchase		0.0	
Vehicles Non-C	apital Leases		0.0	
Furniture Non-0	Capital Purchase		1.5	
Works Of Art A	nd Hist Treas-Non Cap	ital	0.0	
Furniture Non-0	Capital Leases		0.0	
Computer Equip	ment Non-Capital Pur	chase	0.0	
Computer Equip	ment Non-Capital Lea	se	0.0	
Telecomm Equi	p Non-Capital Purchas	e	0.0	
Telecomm Equi	p Non-Capital Leases		0.0	
Other Equipme	nt Non-Capital Purchas	se	0.0	
Weapons Non-	Capital Purchase		0.0	
Other Equipme	nt Non-Capital Lease		0.0	
Purchased Or L	censed Software/Web	site	0.0	
Internally Gene	rated Software/Websit	re e	0.0	
LICENSES AND	PERMITS		0.0	
Right-Of-Way/E	asement/Extraction Ex	ф	0.0	
Other Intangibl	e Assets - Purchased,	Licensed or Internall	0.0	

Agency:	Corporation Commission
Program:	Legal

		FY 2021	FY 2022
		Actual	Expd. Plan
Noncapital Software/Web		0.0	
-	Acquired by Capital Lease	0.0	
Other Long Lived Tangib		0.0	
Non-Capital Equipment E	Excluded from Cost Allocation	0.0	
	Expenditure Category Total	1.5	15.0
Appropriated			
CC2172-A Utility Regulat	tion Revolving (Appropriated)	1.5	15.0
		1.5	15.0
	Fund Source Total	1.5	15.0
Capital Outlay		0.0	0.0
	Expenditure Category Total	0.0	0.0
Appropriated			
CC2172-A Utility Regulat	tion Revolving (Appropriated)	0.0	0.0
		0.0	0.0
	Fund Source Total	0.0	0.0
Debt Service		0.0	0.0
	Expenditure Category Total	0.0	0.0
Appropriated			
CC2172-A Utility Regulat	tion Revolving (Appropriated)	0.0	0.0
		0.0	0.0
	Fund Source Total	0.0	0.0
Cost Allocation		0.0	0.0
	Expenditure Category Total	0.0	0.0
Appropriated			
CC2172-A Utility Regulat	tion Revolving (Appropriated)	0.0	0.0
		0.0	0.0
	Fund Source Total	0.0	0.0
Transfers		0.0	0.0
	Expenditure Category Total	0.0	0.0
Appropriated			
CC2172-A Utility Regulat	tion Revolving (Appropriated)	0.0	0.0
		0.0	0.0
	Fund Source Total	0.0	0.0

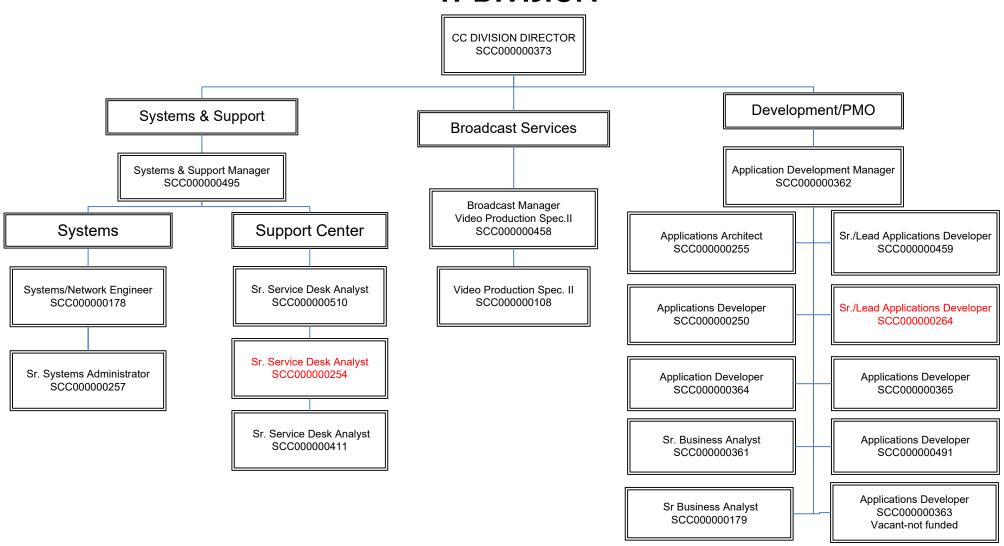
Employee Retirement Coverage		Personal	
Retirement System	FTE	Services	Fund#
Arizona State Retirement System	18.0	1,434.1	CC2172-A

Combined Regular & Elected Positions At/Above FICA Maximum of \$142,800

Total Personal FTE's not eligible for Health, Dental & Life

0.0 0.0 0.0 0.0

ARIZONA CORPORATION COMMISSION IT DIVISION



Total Headcount = 19 FTE

Program Summary of Expenditures and Budget Request

Agency: Corporation Commission
Program: Information Technology

		FY 2021	FY 2022	FY 2023	FY 2023
		Actual	Expd. Plan	Fund. Issue	Total Reques
Prog	ram Summary				
9-1	Information Technology	2,707.0	2,975.9	0.0	2,975.9
9-2	SLI Corp. Filings, Same Day Service	0.0	0.0	0.0	0.0
	Program Summary Total:	2,707.0	2,975.9	0.0	2,975.9
Expe	nditure Categories				
0000	FTE Positions	18.0	19.0	0.0	19.0
6000	Personal Services	1,433.7	1,463.0	0.0	1,463.0
6100	Employee Related Expenses	474.8	497.4	0.0	497.4
6200	Professional and Outside Services	102.0	100.0	0.0	100.0
6500	Travel In-State	0.0	2.0	0.0	2.0
6600	Travel Out of State	0.0	1.5	0.0	1.5
6700	Food	0.0	0.0	0.0	0.0
6800	Aid to Organizations and Individuals	0.0	0.0	0.0	0.0
7000	Other Operating Expenses	564.8	646.1	0.0	646.1
8000	Equipment	131.7	265.9	0.0	265.9
8100	Capital Outlay	0.0	0.0	0.0	0.0
8600	Debt Service	0.0	0.0	0.0	0.0
9000	Cost Allocation	0.0	0.0	0.0	0.0
9100	Transfers	0.0	0.0	0.0	0.0
	Expenditure Categories Total:	2,707.0	2,975.9	0.0	2,975.9
Fund	Source				
	priated Funds				
	264-A Securities Regulatory & Enforcement (Appropriate	101.2	0.0	0.0	0.0
CC23	33-A Public Access Fund (Appropriated)	2,605.8	2,975.9	0.0	2,975.9
	=	2,707.0	2,975.9	0.0	2,975.9
	Fund Source Total:	2,707.0	2,975.9	0.0	2,975.9

Date Printed: 8/24/2021 9:56:06 AM

Program Group Summary of Expenditures and Budget Request for Selected Funds

Agency:	Corporation Commission					
Program:	Information Technology					
			FY 2021 Actual	FY 2022 Expd. Plan	FY 2023 Fund. Issue	FY 2023 Total Request
Fund:	CC2264-A Securities Regulatory & E	nforcem	ent (Appropriat	ed)		
Program	Expenditures					
С	OST CENTER/PROGRAM BUDGET UNIT					
9-1 Int	formation Technology		101.2	0.0	0.0	0.0
		Total	101.2	0.0	0.0	0.0
Appropria	ated Funding					
Expenditu	re Categories					
	Personal Services		0.0	0.0	0.0	0.0
	Employee Related Expenses		0.0	0.0	0.0	0.0
	Professional and Outside Services		101.2	0.0	0.0	0.0
	Travel In-State		0.0	0.0	0.0	0.0
	Travel Out of State		0.0	0.0	0.0	0.0
	Food		0.0	0.0	0.0	0.0
	Aid to Organizations and Individuals		0.0	0.0	0.0	0.0
	Other Operating Expenses		0.0	0.0	0.0	0.0
	Equipment		0.0	0.0	0.0	0.0
	Capital Outlay		0.0 0.0	0.0 0.0	0.0 0.0	0.0
	Debt Service Cost Allocation		0.0	0.0	0.0	0.0
	Transfers		0.0	0.0	0.0	0.0
Expenditu	re Categories Total:		101.2	0.0	0.0	0.0
Fund CC2264-A Total:		101.2	0.0	0.0	0.0	

Program Group Summary of Expenditures and Budget Request for Selected Funds

Agen	cy: Corp	oration Commission				
Progr	am: Infor	nation Technology				
			FY 2021 Actual	FY 2022 Expd. Plan	FY 2023 Fund. Issue	FY 2023 Total Request
Fund	CC2333-A Publi	c Access Fund (Appropria	ted)			
Progr	am Expenditures					
	COST CENTER/PROG	RAM BUDGET UNIT				
9-1	Information Technology		2,605.8	2,975.9	0.0	2,975.9
9-2	SLI Corp. Filings, Same		0.0	0.0	0.0	0.0
		Tota	al 2,605.8	2,975.9	0.0	2,975.9
Appropriated Funding						
Expen	diture Categories					
	FTE Positions		18.0	19.0	0.0	19.0
	Personal Services		1,433.7	1,463.0	0.0	1,463.0
	Employee Related E	•	474.8	497.4	0.0	497.4
	Professional and Ou	tside Services	0.8	100.0	0.0	100.0
	Travel In-State		0.0	2.0	0.0	2.0
	Travel Out of State		0.0	1.5	0.0	1.5
	Food		0.0	0.0	0.0	0.0
	Aid to Organizations	and Individuals	0.0	0.0	0.0	0.0
	Other Operating Exp	enses	564.8	646.1	0.0	646.1
	Equipment		131.7	265.9	0.0	265.9
	Capital Outlay		0.0	0.0	0.0	0.0
	Debt Service		0.0	0.0	0.0	0.0
	Cost Allocation		0.0	0.0	0.0	0.0
	Transfers		0.0	0.0	0.0	0.0
Expenditure Categories Total:		2,605.8	2,975.9	0.0	2,975.9	
Fund CC2333-A Total:		2,605.8	2,975.9	0.0	2,975.9	
rogra	ım 9 Total:		2,707.0	2,975.9	0.0	2,975.9

Date Printed: 8/24/2021 9:55:57 AM

Program Budget Unit Summary of Expenditures and Budget Request for All Funds

Agency: Corporation Commission
Program: Information Technology

Expe	nditure Categories	FY 2021 Actual	FY 2022 Expd. Plan	FY 2023 Fund. Issue	FY 2023 Total Request
0000	FTE	18.0	19.0	0.0	19.0
6000	Personal Services	1,433.7	1,463.0	0.0	1,463.0
6100	Employee Related Expenses	474.8	497.4	0.0	497.4
6200	Professional and Outside Services	102.0	100.0	0.0	100.0
6500	Travel In-State	0.0	2.0	0.0	2.0
6600	Travel Out of State	0.0	1.5	0.0	1.5
6700	Food	0.0	0.0	0.0	0.0
6800	Aid to Organizations and Individuals	0.0	0.0	0.0	0.0
7000	Other Operating Expenses	564.8	646.1	0.0	646.1
8000	Equipment	131.7	265.9	0.0	265.9
8100	Capital Outlay	0.0	0.0	0.0	0.0
8600	Debt Service	0.0	0.0	0.0	0.0
9000	Cost Allocation	0.0	0.0	0.0	0.0
9100	Transfers	0.0	0.0	0.0	0.0
	Expenditure Categories Total:	2,707.0	2,975.9	0.0	2,975.9
Fund	Source				
Appro	priated Funds				
CC22	64-A Securities Regulatory & Enforcement (Appropriate	101.2	0.0	0.0	0.0
CC23	33-A Public Access Fund (Appropriated)	2,605.8	2,975.9	0.0	2,975.9
	_	2,707.0	2,975.9	0.0	2,975.9
	Fund Source Total:	2,707.0	2,975.9	0.0	2,975.9

Program Budget Unit Summary of Expenditures and Budget Request for All Funds

Agency: Corporation Commission
Program: SLI Corp. Filings, Same Day Service

	-	FY 2021	FY 2022	FY 2023	FY 2023
Expe	nditure Categories	Actual	Expd. Plan	Fund. Issue	Total Request
0000	FTE	0.0	0.0	0.0	0.0
6000	Personal Services	0.0	0.0	0.0	0.0
6100	Employee Related Expenses	0.0	0.0	0.0	0.0
6200	Professional and Outside Services	0.0	0.0	0.0	0.0
6500	Travel In-State	0.0	0.0	0.0	0.0
6600	Travel Out of State	0.0	0.0	0.0	0.0
6700	Food	0.0	0.0	0.0	0.0
6800	Aid to Organizations and Individuals	0.0	0.0	0.0	0.0
7000	Other Operating Expenses	0.0	0.0	0.0	0.0
8000	Equipment	0.0	0.0	0.0	0.0
8100	Capital Outlay	0.0	0.0	0.0	0.0
8600	Debt Service	0.0	0.0	0.0	0.0
9000	Cost Allocation	0.0	0.0	0.0	0.0
9100	Transfers	0.0	0.0	0.0	0.0
	Expenditure Categories Total:	0.0	0.0	0.0	0.0
Fund	Source				
Appro	priated Funds				
CC23	33-A Public Access Fund (Appropriated)	0.0	0.0	0.0	0.0
		0.0	0.0	0.0	0.0
	Fund Source Total:	0.0	0.0	0.0	0.0

Program Budget Unit Summary of Expenditures and Budget Request for Selected Funds

gency:	Corporation Commission				
		FY 2021	FY 2022	FY 2023	FY 2023
		Actual	Expd. Plan	Fund. Issue	Total Reque
rogram:	Information Technology				
Fund:	CC2264-A Securities Regulatory & Enf	orcement			
Appropr	iated				
6000	Personal Services	0.0	0.0	0.0	(
6100	Employee Related Expenses	0.0	0.0	0.0	(
6200	Professional and Outside Services	101.2	0.0	0.0	(
6500	Travel In-State	0.0	0.0	0.0	(
6600	Travel Out of State	0.0	0.0	0.0	(
6700	Food	0.0	0.0	0.0	(
6800	Aid to Organizations and Individuals	0.0	0.0	0.0	(
7000	Other Operating Expenses	0.0	0.0	0.0	(
8000	Equipment	0.0	0.0	0.0	
8100	Capital Outlay	0.0	0.0	0.0	
8600	Debt Service	0.0	0.0	0.0	(
9000	Cost Allocation	0.0	0.0	0.0	(
9100	Transfers	0.0	0.0	0.0	(
Appro	priated Total:	101.2	0.0	0.0	
Fund Total	:	101.2	0.0	0.0	
Fund:	CC2333-A Public Access Fund				
Appropr	iated				
0000	FTE	18.0	19.0	0.0	19
6000	Personal Services	1,433.7	1,463.0	0.0	1,463
6100	Employee Related Expenses	474.8	497.4	0.0	49
6200	Professional and Outside Services	0.8	100.0	0.0	10
6500	Travel In-State	0.0	2.0	0.0	;
6600	Travel Out of State	0.0	1.5	0.0	
6700	Food	0.0	0.0	0.0	(
6800	Aid to Organizations and Individuals	0.0	0.0	0.0	(
7000	Other Operating Expenses	564.8	646.1	0.0	646
8000	Equipment	131.7	265.9	0.0	265
8100	Capital Outlay	0.0	0.0	0.0	(

Date Printed: 8/24/2021 9:55:34 AM

Program Budget Unit Summary of Expenditures and Budget Request for Selected Funds

Agency:	Corporation Commission				
		FY 2021	FY 2022	FY 2023	FY 2023
		Actual	Expd. Plan	Fund. Issue	Total Request
Program:	Information Technology				
Fund:	CC2333-A Public Access Fund				
Appropr	iated				
8600	Debt Service	0.0	0.0	0.0	0.0
9000	Cost Allocation	0.0	0.0	0.0	0.0
9100	Transfers	0.0	0.0	0.0	0.0
Appro	priated Total:	2,605.8	2,975.9	0.0	2,975.9
Fund Total	:	2,605.8	2,975.9	0.0	2,975.9
rogram Total	For Selected Funds:	2,707.0	2,975.9	0.0	2,975.9

Program Budget Unit Summary of Expenditures and Budget Request for Selected Funds

Agency:	Corporation Commission				
		FY 2021	FY 2022	FY 2023	FY 2023
	<u>_</u>	Actual	Expd. Plan	Fund. Issue	Total Reques
Program:	SLI Corp. Filings, Same Day Service				
Fund:	CC2333-A Public Access Fund				
Appropr	iated				
0000	FTE	0.0	0.0	0.0	0.0
6000	Personal Services	0.0	0.0	0.0	0.0
6100	Employee Related Expenses	0.0	0.0	0.0	0.0
6200	Professional and Outside Services	0.0	0.0	0.0	0.0
6500	Travel In-State	0.0	0.0	0.0	0.0
6600	Travel Out of State	0.0	0.0	0.0	0.0
6700	Food	0.0	0.0	0.0	0.0
6800	Aid to Organizations and Individuals	0.0	0.0	0.0	0.0
7000	Other Operating Expenses	0.0	0.0	0.0	0.0
8000	Equipment	0.0	0.0	0.0	0.0
8100	Capital Outlay	0.0	0.0	0.0	0.0
8600	Debt Service	0.0	0.0	0.0	0.0
9000	Cost Allocation	0.0	0.0	0.0	0.0
9100	Transfers	0.0	0.0	0.0	0.0
Appro	priated Total:	0.0	0.0	0.0	0.
Fund Total	:	0.0	0.0	0.0	0.
rogram Total	For Selected Funds:	0.0	0.0	0.0	0.

Agency:	Corporation Commission		
Program:	nformation Technology		
		FY 2021 Actual	FY 2022 Expd. Plan
FTE		18.0	19.0
	Expenditure Category Total	18.0	19.0
Appropriated			
CC2333-A Public Acc	ess Fund (Appropriated)	18.0	19.0
		18.0	19.0
	Fund Source Total	18.0	19.0
Personal Services		1,433.7	1,463.0
Boards and Commissi	ions	0.0	0.0
Augustatad	Expenditure Category Tota	ıl 1,433.7	1,463.0
Appropriated CC2333-A Public Acc	ess Fund (Appropriated)	1,433.7	1,463.0
	, , ,	1,433.7	1,463.0
	Fund Source Total	1,433.7	1,463.0
- Complexes Delated Cir	nonee	474.0	407.4
Employee Related Ex	penses Expenditure Category Tota	474.8 474.8	497.4 497.4
Appropriated	Exponential outlogery rota		
	ess Fund (Appropriated)	474.8	497.4
		474.8	497.4
	Fund Source Total	474.8	497.4
Professional and Outs	side Services		100.0
	Serv Budg And Appn	0.0	
External Investment		0.0	
Other External Finance		0.0	
Attorney General Leg		0.0	
External Legal Service		0.0	
External Engineer/Ard External Engineer/Ard		0.0 0.0	
Other Design	crittect Cost- Cap	0.0	
Temporary Agency Se	ervices	101.2	
Hospital Services	ei vices	0.0	
Other Medical Service	25	0.0	
Institutional Care		0.0	
Education And Training	na	0.0	
Vendor Travel		0.3	
	e Services Excluded from Cost Alloca	0.0	
Vendor Travel - Non	Reportable	0.0	
External Telecom Cor	nsulting Services	0.5	
Costs related to those	e in custody of the State	0.0	
Non - Confidential Sp		0.0	
Confidential Constitution	. =		

Other Professional And Outside Services

Confidential Specialist Fees

Outside Actuarial Costs

0.0

0.0

0.0

Agency:	Corporation Commission	
Program:	Information Technology	

		FY 2021 Actual	FY 2022 Expd. Plan
	Expenditure Category Total	102.0	100.0
Appropriated			
CC2264-A Securities Regula	tory & Enforcement (Appropriated)	101.2	0.0
CC2333-A Public Access Fun	nd (Appropriated)	0.8	100.0
		102.0	100.0
	Fund Source Total	102.0	100.0
Travel In-State		0.0	2.0
	Expenditure Category Total	0.0	2.0
Appropriated			
CC2333-A Public Access Fun	nd (Appropriated)	0.0	2.0
	, , ,	0.0	2.0
	Fund Source Total	0.0	2.0
Travel Out of State		0.0	1.5
	Expenditure Category Total	0.0	1.5
Appropriated			
CC2333-A Public Access Fun	nd (Appropriated)	0.0	1.5
		0.0	1.5
	Fund Source Total	0.0	1.5
Food		0.0	0.0
1000	Expenditure Category Total	0.0	0.0
Appropriated			
CC2333-A Public Access Fun	nd (Appropriated)	0.0	0.0
T	(L. L. ak	0.0	0.0
	Fund Source Total	0.0	0.0
	Tuna Cource Total	0.0	0.0
Aid to Organizations and Ind	lividuals	0.0	0.0
	Expenditure Category Total	0.0	0.0
Appropriated			
CC2333-A Public Access Fun	nd (Appropriated)	0.0	0.0
		0.0	0.0
	Fund Source Total	0.0	0.0
Other Operating Expenses			646.1
Other Operating Expenditure	es Budg Approp	0.0	
	es Excluded from Cost Allocati	0.0	
Risk Management Charges T		0.0	
Risk Management Deductible		0.0	
Risk Management Deductible	e - Legal	0.0	
Risk Management Deductible		0.0	
Risk Management Deductible		0.0	
Gen Liab- Non Physical-Taxa		0.0	
Gross Proceeds Payments To		0.0	
General Liability- Non-Taxab	le- Self Ins	0.0	
Medical Malpractice - Self-In	sured	0.0	
Automobile Liability - Self In:	sured	0.0	
General Property Damage - S	Self- Insured	0.0	

Agency: Corporation Commission

Program: Information Technology

Trogram: Information recimology		
	FY 2021 Actual	FY 2022 Expd. Plan
Liability Insurance Premiums	0.0	
Property Insurance Premiums	0.0	
Workers Compensation Benefit Payments	0.0	
Self Insurance - Administrative Fees	0.0	
Self Insurance - Premiums	0.0	
Self Insurance - Claim Payments	0.0	
Self Insurance - Pharmacy Claims	0.0	
Premium Tax On Altcs	0.0	
Other Insurance-Related Charges	0.0	
Internal Service Data Processing	15.4	
Internal Service Data Proc- Pc/Lan	0.0	
External Programming-Mainframe/Legacy	32.2	
External Programming- Pc/Lan/Serv/Web	0.0	
External Data Entry	0.0	
Othr External Data Proc-Mainframe/Legacy	0.0	
Othr External Data Proc-Pc/Lan/Serv/Web	0.8	
Pmt for AFIS Development & Usage	0.0	
Internal Service Telecommunications	0.0	
External Telecom Long Distance-In-State	68.0	
External Telecom Long Distance-Out-State	0.0	
Other External Telecommunication Service	0.0	
Electricity	0.0	
Sanitation Waste Disposal	0.0	
Water	0.0	
Gas And Fuel Oil For Buildings	0.0	
Other Utilities	0.0	
Building Rent Charges To State Agencies	0.0	
Priv Lease To Own Bld Rent Chrgs To Agy	0.0	
Cert Of Part Bld Rent Chrgs To Agy	0.0	
Rental Of Land And Buildings	0.0	
Rental Of Computer Equipment	0.0	
Rental Of Other Machinery And Equipment	0.0	
Miscellaneous Rent	0.0	
Interest On Overdue Payments	0.0	
All Other Interest Payments	0.0	
Internal Acct/Budg/Financial Svcs	0.0	
Other Internal Services	0.0	
Repair And Maintenance - Buildings	0.0	
Repair And Maintenance - Vehicles	0.0	
Repair And Maint - Mainframe And Legacy	12.2	
Repair And Maint-Pc/Lan/Serv/Web	0.0	
Repair And Maintenance - Other Equipment	18.4	
Other Repair And Maintenance	14.1	
Software Support And Maintenance	362.2	
Uniforms	0.0	
Inmate Clothing	0.0	
Security Supplies	0.0	
Office Supplies	1.9	
Computer Supplies	12.1	
Housekeeping Supplies	0.0	
Bedding And Bath Supplies	0.0	

Agency:	Corporation Commission	
Program:	Information Technology	

Program: Information rectinology		
	FY 2021 Actual	FY 2022 Expd. Plan
Drugs And Medicine Supplies	0.0	
Medical Supplies	0.0	
Dental Supplies	0.0	
Automotive And Transportation Fuels	0.0	
Automotive Lubricants And Supplies	0.0	
Rpr And Maint Supplies-Not Auto Or Build	0.0	
Repair And Maintenance Supplies-Building	0.0	
Other Operating Supplies	4.8	
Publications	0.0	
Aggregate Withheld Or Paid Commissions	0.0	
Lottery Prizes	0.0	
Lottery Distribution Costs	0.0	
Material for Further Processing	0.0	
Other Resale Supplies	0.0	
Loss On Sales Of Capital Assets	0.0	
Loss on Sales of Investments	0.0	
Employee Tuition Reimbursement-Graduate	0.0	
Employee Tuition Reimb Under-Grad/Other	0.0	
Conference Registration-Attendance Fees	0.0	
Other Education And Training Costs	20.3	
Advertising	0.0	
Sponsorships	0.0	
Internal Printing	0.0	
External Printing	0.0	
Photography	0.0	
Postage And Delivery	2.4	
Document shredding and Destruction Services	0.0	
Translation and Sign Language Services	0.0	
Distribution To State Universities	0.0	
Other Intrastate Distributions	0.0	
Awards	0.0	
Entertainment And Promotional Items	0.0	
Dues	0.0	
Books- Subscriptions And Publications	0.0	
Costs For Digital Image Or Microfilm	0.0	
Revolving Fund Advances	0.0	
Credit Card Fees Over Approved Limit	0.0	
Relief Bill Expenditures	0.0	
Surplus Property Distr To State Agencies	0.0	
Security Services	0.0	
Judgments - Damages	0.0	
ICA Payments to Claimants Confidential	0.0	
Jdgmnt-Confidential Restitution To Indiv	0.0	
Judgments - Non-Confidential Restitution	0.0	
Judgments - Punitive And Compensatory	0.0	
Pmts Made to Resolve/Disputes/Avoid Costs of Litigation	0.0	
Pmts For Contracted State Inmate Labor	0.0	
Payments To State Inmates	0.0	
Bad Debt Expense	0.0	
Interview Expense	0.0	
Employee Relocations-Nontaxable	0.0	
Employee relocations fromanable	0.0	

Agency:	Corporation Commission
Program:	Information Technology

Program:	Information Technology		
		FY 2021 Actual	FY 2022 Expd. Plan
Employee Relo	cations-Taxable	0.0	
	al Invest/Legal/Law Enf	0.0	
	Invest/Legal/Undercover	0.0	
	Background Checks, Etc.	0.0	
Other Miscellar	neous Operating Expenditure Category Total	0.0 564.8	646.1
	Expenditure Category Total	304.0	040.1
Appropriated		564.0	
CC2333-A Pub	lic Access Fund (Appropriated)	564.8	646.1
		564.8	646.1
	Fund Source Total	564.8	646.1
Current Year E	xpenditures		265.9
Capital Equipm	ent Budget And Approp	0.0	
Vehicles Capita	ll Purchase	0.0	
Vehicles Capita	l Leases	0.0	
Furniture Capit		0.0	
· · · · · · · · · · · · · · · · · · ·	orks Of Art & Hist Treas/Coll Capital Purcha	0.0	
	ks Of Art & Hist Treas/Coll Cap Purchase	0.0	
Furniture Capit	·	0.0	
· · · · · · · · · · · · · · · · · · ·	pment Capital Purchase	25.0	
	pment Capital Lease	0.0	
	ation Equip-Capital Purchase	0.0	
		0.0	
	ation Equip-Capital Lease		
	ent Capital Purchase	0.0	
	ent Capital Leases	0.0	
	icensed Software-Website	0.0	
•	erated Software-Website	0.0	
Development in		0.0	
	Easement/Extraction Rights	0.0	
	purchased, licensed or internally generate	0.0	
	e assets acquired by capital lease	0.0	
Other Capital A	Asset Purchases	0.0	
Leasehold Imp	rovement-Capital Purchase	0.0	
Other Capital A	Asset Leases	0.0	
Non-Capital Eq	uip Budget And Approp	0.0	
Vehicles Non-C	apital Purchase	0.0	
Vehicles Non-C	apital Leases	0.0	
Furniture Non-	Capital Purchase	0.4	
Works Of Art A	nd Hist Treas-Non Capital	0.0	
Furniture Non-	•	0.0	
	pment Non-Capital Purchase	106.0	
	pment Non-Capital Lease	0.0	
	ip Non-Capital Purchase	0.0	
=	ip Non-Capital Leases	0.0	
	ent Non-Capital Purchase	0.0	
	Capital Purchase	0.0	
	ent Non-Capital Lease	0.0	
	icensed Software/Website	0.0	
	erated Software/Website	0.0	
LICENSES AND		0.0	
Right-Of-Way/I	Easement/Extraction Exp	0.0	

Agency:	Corporation Commission	
Program:	Information Technology	

		FY 2021 Actual	FY 2022 Expd. Plan
Other Intangible Assets -	Purchased, Licensed or Internall	0.0	
Noncapital Software/Web		0.0	
Other Intangible Assets A		0.0	
Other Long Lived Tangible		0.0	
-	cluded from Cost Allocation	0.0	
4- p	Expenditure Category Total	131.7	265.9
Appropriated			
CC2333-A Public Access F	und (Appropriated)	131.7	265.9
	· · · · · ·	131.7	265.9
	Fund Source Total	131.7	265.9
Capital Outlay		0.0	0.0
,	Expenditure Category Total	0.0	0.0
Appropriated			
CC2333-A Public Access F	und (Appropriated)	0.0	0.0
		0.0	0.0
	Fund Source Total	0.0	0.0
Debt Service		0.0	0.0
	Expenditure Category Total	0.0	0.0
Appropriated			
CC2333-A Public Access F	Fund (Appropriated)	0.0	0.0
		0.0	0.0
	Fund Source Total	0.0	0.0
Cost Allocation		0.0	0.0
	Expenditure Category Total	0.0	0.0
Appropriated			
CC2333-A Public Access F	und (Appropriated)	0.0	0.0
		0.0	0.0
	Fund Source Total	0.0	0.0
Transfers		0.0	0.0
	Expenditure Category Total	0.0	0.0
Appropriated			
CC2333-A Public Access F	Fund (Appropriated)	0.0	0.0
		0.0	0.0

Employee Retirement Coverage		Personal	
Retirement System	FTE	Services	Fund#
Arizona State Retirement System	19.0	1,463.0	CC2333-A

Combined Regular & Elected Positions At/Above FICA Maximum of \$142,800

Total FTE	Personal Services	FTE's not eligible for Health, Dental & Life
0.0	0.0	0.0

Agency:	Corporation Commission
Program:	SLI Corp. Filings, Same Day Service

Program: SLI Cor	p. Filings, Same Day Service		
		FY 2021 Actual	FY 2022 Expd. Plan
FTE		0.0	0.0
	Expenditure Category Total	0.0	0.0
Appropriated			
CC2333-A Public Access Fun	d (Appropriated)	0.0	0.0
		0.0	0.0
	Fund Source Total	0.0	0.0
Personal Services		0.0	0.0
Boards and Commissions		0.0	0.0
	Expenditure Category Total	0.0	0.0
Appropriated			
CC2333-A Public Access Fun	d (Appropriated)	0.0	0.0
		0.0	0.0
	Fund Source Total	0.0	0.0
Employee Related Expenses		0.0	0.0
	Expenditure Category Total	0.0	0.0
Appropriated			
CC2333-A Public Access Fun	d (Appropriated)	0.0	0.0
		0.0	0.0
	Fund Source Total	0.0	0.0
Professional and Outside Ser	vices		0.0
External Prof/Outside Serv B	udg And Appn	0.0	
External Investment Services	5	0.0	
Other External Financial Serv	vices	0.0	
Attorney General Legal Servi	ces	0.0	
External Legal Services		0.0	
External Engineer/Architect (Cost - Exp	0.0	
External Engineer/Architect (0.0	
Other Design		0.0	
Temporary Agency Services		0.0	
Hospital Services		0.0	
Other Medical Services		0.0	
Institutional Care		0.0	
Education And Training		0.0	
Vendor Travel		0.0	
	ces Excluded from Cost Alloca	0.0	
Vendor Travel - Non Reporta		0.0	
External Telecom Consulting		0.0	
Costs related to those in cust		0.0	
Non - Confidential Specialist		0.0	
Confidential Specialist Fees		0.0	
Outside Actuarial Costs		0.0	
Other Professional And Outsi	ide Services	0.0	

Agency:	Corporation Commission
Program:	SLI Corp. Filings, Same Day Service

		FY 2021 Actual	FY 2022 Expd. Plan
	Expenditure Category Total	0.0	0.0
Appropriated			
CC2333-A Public Acces	ss Fund (Appropriated)	0.0	0.0
		0.0	0.0
	Fund Source Total	0.0	0.0
Travel In-State		0.0	0.0
	Expenditure Category Total	0.0	0.0
Appropriated			
CC2333-A Public Acces	ss Fund (Appropriated)	0.0	0.0
		0.0	0.0
	Fund Source Total	0.0	0.0
Travel Out of State		0.0	0.0
Travel out of State	Expenditure Category Total	0.0	0.0
Appropriated			
CC2333-A Public Acces	ss Fund (Appropriated)	0.0	0.0
	, , , , , , , , , , , , , , , , , , ,	0.0	0.0
	Fund Source Total	0.0	0.0
Food		0.0	0.0
	Expenditure Category Total	0.0	0.0
Appropriated			
CC2333-A Public Acces	ss Fund (Appropriated)	0.0	0.0
		0.0	0.0
	Fund Source Total	0.0	0.0
Aid to Organizations ar	nd Individuals	0.0	0.0
	Expenditure Category Total	0.0	0.0
Appropriated			
CC2333-A Public Acces	ss Fund (Appropriated)	0.0	0.0
		0.0	0.0
	Fund Source Total	0.0	0.0
Other Operating Expen	nses		0.0
Other Operating Expen		0.0	
	ditures Excluded from Cost Allocati	0.0	
Risk Management Char		0.0	
Risk Management Ded	uctible - Indemnity	0.0	
Risk Management Ded	uctible - Legal	0.0	
Risk Management Ded	uctible - Medical	0.0	
Risk Management Ded	uctible - Other	0.0	
Gen Liab- Non Physical	l-Taxable- Self Ins	0.0	
Gross Proceeds Payme		0.0	
General Liability- Non-	Taxable- Self Ins	0.0	
Medical Malpractice - Self-Insured		0.0	
Automobile Liability - S		0.0	
General Property Dama		0.0	
Automobile Physical Da		0.0	
Liability Insurance Prer	niums	0.0	

Agency:	Corporation Commission
Program:	SLI Corp. Filings, Same Day Service

Trogram. CEI COIP. I mings, came bay cervice		
	FY 2021 Actual	FY 2022 Expd. Plan
Property Insurance Premiums	0.0	
Workers Compensation Benefit Payments	0.0	
Self Insurance - Administrative Fees	0.0	
Self Insurance - Premiums	0.0	
Self Insurance - Claim Payments	0.0	
Self Insurance - Pharmacy Claims	0.0	
Premium Tax On Altcs	0.0	
Other Insurance-Related Charges	0.0	
Internal Service Data Processing	0.0	
Internal Service Data Proc- Pc/Lan	0.0	
External Programming-Mainframe/Legacy	0.0	
External Programming- Pc/Lan/Serv/Web	0.0	
External Data Entry	0.0	
Othr External Data Proc-Mainframe/Legacy	0.0	
Othr External Data Proc-Pc/Lan/Serv/Web	0.0	
Pmt for AFIS Development & Usage	0.0	
Internal Service Telecommunications	0.0	
External Telecom Long Distance-In-State	0.0	
External Telecom Long Distance-Out-State	0.0	
Other External Telecommunication Service	0.0	
Electricity	0.0	
Sanitation Waste Disposal	0.0	
Water	0.0	
Gas And Fuel Oil For Buildings	0.0	
Other Utilities	0.0	
Building Rent Charges To State Agencies	0.0	
Priv Lease To Own Bld Rent Chrqs To Agy	0.0	
Cert Of Part Bld Rent Chrgs To Agy	0.0	
Rental Of Land And Buildings	0.0	
Rental Of Computer Equipment	0.0	
Rental Of Other Machinery And Equipment	0.0	
Miscellaneous Rent	0.0	
Interest On Overdue Payments	0.0	
All Other Interest Payments	0.0	
Internal Acct/Budg/Financial Svcs	0.0	
Other Internal Services	0.0	
Repair And Maintenance - Buildings	0.0	
Repair And Maintenance - Vehicles	0.0	
Repair And Maint - Mainframe And Legacy	0.0	
Repair And Maint-Pc/Lan/Serv/Web	0.0	
Repair And Maintenance - Other Equipment	0.0	
Other Repair And Maintenance	0.0	
Software Support And Maintenance	0.0	
Uniforms	0.0	
Inmate Clothing	0.0	
Security Supplies	0.0	
Office Supplies	0.0	
Computer Supplies	0.0	
Housekeeping Supplies	0.0	
Bedding And Bath Supplies	0.0	
Drugs And Medicine Supplies	0.0	
Drags And Piculaine Supplies	0.0	

Agency:	Corporation Commission
Program:	SLI Corp. Filings, Same Day Service

1 Togram. OLI Corp. 1 mings, Came Day Cervice		
	FY 2021 Actual	FY 2022 Expd. Plar
Medical Supplies	0.0	
Dental Supplies	0.0	
Automotive And Transportation Fuels	0.0	
Automotive Lubricants And Supplies	0.0	
Rpr And Maint Supplies-Not Auto Or Build	0.0	
Repair And Maintenance Supplies-Building	0.0	
Other Operating Supplies	0.0	
Publications	0.0	
Aggregate Withheld Or Paid Commissions	0.0	
Lottery Prizes	0.0	
Lottery Distribution Costs	0.0	
Material for Further Processing	0.0	
Other Resale Supplies	0.0	
Loss On Sales Of Capital Assets	0.0	
Loss on Sales of Investments	0.0	
Employee Tuition Reimbursement-Graduate	0.0	
Employee Tuition Reimb Under-Grad/Other	0.0	
Conference Registration-Attendance Fees	0.0	
Other Education And Training Costs	0.0	
Advertising	0.0	
Sponsorships	0.0	
Internal Printing	0.0	
External Printing	0.0	
Photography	0.0	
Postage And Delivery	0.0	
Document shredding and Destruction Services	0.0	
Translation and Sign Language Services	0.0	
Distribution To State Universities	0.0	
Other Intrastate Distributions	0.0	
Awards	0.0	
Entertainment And Promotional Items	0.0	
Dues	0.0	
Books- Subscriptions And Publications	0.0	
Costs For Digital Image Or Microfilm	0.0	
Revolving Fund Advances	0.0	
Credit Card Fees Over Approved Limit	0.0	
Relief Bill Expenditures	0.0	
Surplus Property Distr To State Agencies	0.0	
Security Services	0.0	
Judgments - Damages	0.0	
ICA Payments to Claimants Confidential	0.0	
Jdgmnt-Confidential Restitution To Indiv	0.0	
Judgments - Non-Confidential Restitution	0.0	
Judgments - Punitive And Compensatory	0.0	
Pmts Made to Resolve/Disputes/Avoid Costs of Litigation	0.0	
Pmts For Contracted State Inmate Labor	0.0	
Payments To State Inmates	0.0	
Bad Debt Expense	0.0	
Interview Expense	0.0	
Employee Relocations-Nontaxable	0.0	
Employee Relocations-Taxable	0.0	

Agency:	Corporation Commission
Program:	SLI Corp. Filings, Same Day Service

Program: SLI Corp. Filings	, Same Day Service	FY 2021 Actual	FY 2022 Expd. Plan
Non-Confidential Invest/Legal/Law Enf		0.0	•
Conf/Sensitive Invest/Legal/Undercove		0.0	
Fingerprinting, Background Checks, Etc.		0.0	
Other Miscellaneous Operating	J1	0.0	
	nditure Category Total	0.0	0.0
Appropriated			
CC2333-A Public Access Fund (Approp	riated)	0.0	0.0
	•	0.0	0.0
Fund	Source Total	0.0	0.0
Current Year Expenditures			0.0
Capital Equipment Budget And Approp		0.0	
Vehicles Capital Purchase		0.0	
Vehicles Capital Leases		0.0	
Furniture Capital Purchase		0.0	
Depreciable Works Of Art & Hist Treas	/Coll Capital Purcha	0.0	
Non Depr Works Of Art & Hist Treas/C		0.0	
Furniture Capital Leases	on cap i ai chase	0.0	
Computer Equipment Capital Purchase		0.0	
Computer Equipment Capital Lease		0.0	
Telecommunication Equip-Capital Purc	hase	0.0	
Telecommunication Equip-Capital Leas		0.0	
Other Equipment Capital Purchase	•	0.0	
Other Equipment Capital Leases		0.0	
Purchased Or Licensed Software-Webs	ite	0.0	
Internally Generated Software-Website		0.0	
Development in Progress		0.0	
Right-Of-Way/Easement/Extraction Rig	ıhts	0.0	
Oth Int Assets purchased, licensed or		0.0	
Other intangible assets acquired by ca		0.0	
Other Capital Asset Purchases		0.0	
Leasehold Improvement-Capital Purch	ase	0.0	
Other Capital Asset Leases		0.0	
Non-Capital Equip Budget And Approp		0.0	
Vehicles Non-Capital Purchase		0.0	
Vehicles Non-Capital Leases		0.0	
Furniture Non-Capital Purchase		0.0	
Works Of Art And Hist Treas-Non Capit	al	0.0	
Furniture Non-Capital Leases	•	0.0	
Computer Equipment Non-Capital Purc	hase	0.0	
Computer Equipment Non-Capital Leas		0.0	
Telecomm Equip Non-Capital Purchase		0.0	
Telecomm Equip Non-Capital Leases		0.0	
Other Equipment Non-Capital Purchase	1	0.0	
Weapons Non-Capital Purchase		0.0	
Other Equipment Non-Capital Lease		0.0	
Purchased Or Licensed Software/Webs	ite	0.0	
Internally Generated Software/Website		0.0	
LICENSES AND PERMITS		0.0	
Right-Of-Way/Easement/Extraction Ex)	0.0	
Other Intangible Assets - Purchased, L		0.0	

Agency:	Corporation Commission
Program:	SLI Corp. Filings, Same Day Service

		FY 2021 Actual	FY 2022 Expd. Plan
Noncapital Software/Web	By Capital Lease	0.0	
Other Intangible Assets A		0.0	
Other Long Lived Tangibl		0.0	
	xcluded from Cost Allocation	0.0	
	Expenditure Category Total	0.0	0.0
Appropriated			
CC2333-A Public Access	Fund (Appropriated)	0.0	0.0
		0.0	0.0
	Fund Source Total	0.0	0.0
Capital Outlay		0.0	0.0
	Expenditure Category Total	0.0	0.0
Appropriated			
CC2333-A Public Access	Fund (Appropriated)	0.0	0.0
		0.0	0.0
	Fund Source Total	0.0	0.0
Debt Service		0.0	0.0
	Expenditure Category Total	0.0	0.0
Appropriated			
CC2333-A Public Access	Fund (Appropriated)	0.0	0.0
		0.0	0.0
	Fund Source Total	0.0	0.0
Cost Allocation		0.0	0.0
	Expenditure Category Total	0.0	0.0
Appropriated			
CC2333-A Public Access	Fund (Appropriated)	0.0	0.0
		0.0	0.0
	Fund Source Total	0.0	0.0
Transfers		0.0	0.0
	Expenditure Category Total	0.0	0.0
Appropriated			
CC2333-A Public Access	Fund (Appropriated)	0.0	0.0
		0.0	0.0
	Fund Source Total	0.0	0.0

Combined Regular & Elected Positions At/Above FICA Maximum of \$142,800

Total Personal FTE's not eligible for Health, Dental & Life

0.0 0.0 0.0 0.0

Administrative Costs

Agency:	Corporation Commission		
Administrative (Costs Summary		
	Common Administrative Area	FY 2022	
	Personal Services	1,056.0	
ERE		382.4	
	All Other	80.5	
Administrative Costs Total:		1,518.9	
Administrative (Cost / Total Expenditure Ratio	Request	Admin %
	FY 2022	33,465.2	4.5%

Date Printed: 8/24/2021 9:59:00 AM

State of Arizona Federal Funds Statement

Transmittal Statement

Corporation Commission

Governor Ducey

This and the accompanying schedules constitute the Statement of Federal Funds for this agency for Fiscal Year 2023.

To the best of my knowledge all statements and explanations submitted are true and correct

Agency Head Signature			
Grant Name	2021 Expenditures	2022 Expenditures	2023 Expenditures
Pipeline Safety Program State Base Grant	1,888.2	2,109.8	2,109.8
Railroad Safety	1.3	16.3	21.0
State Damage Prevention Program Grants	50.8	97.5	97.5

Listing of All Federal Funds by Grant

Agency: **Corporation Commission**

Title: **Pipeline Safety Program State Base Grant**

AFIS Grant No: CCA20006 CFDA: 20.700 Grantor: PIPELINE AND HAZARDOUS MATERIALS SAFE

Periodic: Periodic Renewal **Start Date:** 1/1/2020 End Date: 12/31/2020

Competitive Fundin If Other, Explain: Administrative costs are permitted to Type of Grant:

USDOT- Pipeline Safety Office distribution to participating state programs, based on % of prior

year allowed expenditures, and available funds in

the federal budget.

V Fed. % or \$ Cap: Source of Match: URRF

AFIS fund number where the grant is maintained: 2000

Is this American Recovery and Reinvestment Act money (Stimulus)? No Is this from 2020 federal stimulus funding? No

Description: To develop, support and maintain inspection and enforcement activities for State gas and hazardous liquid pipeline safety programs.

Title: Railroad Safety

AFIS Grant No: CFDA: 20.301 FEDERAL RAILROAD ADMINISTRATION, TRAN CCA21003 Grantor:

End Date: 8/31/2022 Periodic: Periodic Renewal Start Date: 9/1/2020

Competitive Fundin If Other, Explain: Type of Grant: Grant only covers In-State and Out of State travel to Administrative costs are permitted to

certified FRA training classes.

be paid using this federal money:

be paid using this federal money:

be paid using this federal money:

lacksquare

Fed. % or \$ Cap: Source of Match: AFIS fund number where the grant is maintained: 2000

Is this American Recovery and Reinvestment Act money (Stimulus)? No Is this from 2020 federal stimulus funding? No

Description: To improve railroad safety and reduce railroad-related casualties and accidents.

Title: **State Damage Prevention Program Grants**

AFIS Grant No: CCA21005 CFDA: **Grantor:** PIPELINE AND HAZARDOUS MATERIALS SAFE

Periodic Renewal Start Date: End Date: 9/27/2021 Periodic: 9/28/2020

Competitive Fundin If Other, Explain: The purpose of these grants is to establish, or Administrative costs are permitted to Type of Grant:

improve, comprehensive State programs designed to

protect underground pipeline facilities from excavation damage. The statute sets forth nine elements of an effective State Damage Prevention

program.

Fed. % or \$ Cap: 0 Source of Match: NA

AFIS fund number where the grant is maintained: 2000

Is this American Recovery and Reinvestment Act money (Stimulus)? No Is this from 2020 federal stimulus funding? No

Description: To improve State Damage Prevention programs, which are intended to protect underground facilities from excavation damage.

Date Printed: 8/26/2021 8:16:30 AM

Federal Funds' Sources & Uses Summary Of All Federal Funds Grants

Agency: CCA Corporation Commission

	FY 2021 Actual	FY 2022 Estimate	FY 2023 Estimate
FTE Positions	18.0	18.0	18.0
Beginning Balance	411.4	49.0	51.3
Revenues			
New Federal Revenue	1,577.9	2,225.9	2,230.6
Pass Through Funds (From other state agencies)	0.0	0.0	0.0
Transfers and Other Funds (In)	0.0	0.0	0.0
Total Revenue	1,577.9	2,225.9	2,230.6
Expenditures			
Personal Services	1,177.0	1,260.0	1,260.0
Employee Related Expenses	445.8	479.8	479.8
Professional and Outside Services	1.8	2.7	2.7
Travel In-State	121.8	170.4	170.4
Travel Out-of-State	1.8	71.3	72.0
Food	0.0	0.0	0.0
Pass-Through Funds (To Other State Agencies)	0.0	0.0	0.0
Pass-Through Funds (To Non-State Agencies)	0.0	0.0	0.0
Aid to Individuals	0.0	0.0	0.0
Other Operating Expenditures	157.1	197.4	197.4
Land Acquisition and Captial Projects	0.0	0.0	0.0
Capital and Non Capital Equipment	11.2	42.0	46.0
Cost Allocation / Indirect Costs	0.0	0.0	0.0
Transfers and Refunds (Out)	23.8	0.0	0.0
Total Expenditures	1,940.3	2,223.6	2,228.3
Ending Balance	49.0	51.3	53.6

Sources & Uses Details of All Grants

Agency: CCA Corporation Commission

Date Printed: 8/26/2021 8:16:58 AM

Grant Title: Pipeline Safety Program State Base Grant

AFIS Grant #: CCA20006 CFDA: 20.700

	FY 2021 Actual	FY 2022 Estimate	FY 2023 Estimate
FTE Positions	17.0	18.0	18.0
Beginning Balance	411.4	0.0	0.0
Revenues			
New Federal Revenue	1,476.8	2,109.8	2,109.8
Pass Through Funds (From other state agencies)	0.0	0.0	0.0
Transfers and Other Funds (In)	0.0	0.0	0.0
Total Revenue	1,476.8	2,109.8	2,109.8
Expenditures			
Personal Services	1,144.9	1,207.5	1,207.5
Employee Related Expenses	436.7	458.8	458.8
Professional and Outside Services	1.8	2.7	2.7
Travel In-State	117.0	155.4	155.4
Travel Out-of-State	1.8	55.0	55.0
Food	0.0	0.0	0.0
Pass-Through Funds (To Other State Agencies)	0.0	0.0	0.0
Pass-Through Funds (To Non-State Agencies)	0.0	0.0	0.0
Aid to Individuals	0.0	0.0	0.0
Other Operating Expenditures	155.2	193.4	193.4
Land Acquisition and Captial Projects	0.0	0.0	0.0
Capital and Non Capital Equipment	7.0	37.0	37.0
Cost Allocation / Indirect Costs	0.0	0.0	0.0
Transfers and Refunds (Out)	23.8	0.0	0.0
Total Expenditures	1,888.2	2,109.8	2,109.8
Ending Balance	0.0	0.0	0.0

Sources & Uses Details of All Grants

Agency: CCA Corporation Commission

Grant Title: Railroad Safety

Date Printed: 8/26/2021 8:16:58 AM

AFIS Grant #: CCA21003 CFDA: 20.301

	FY 2021 Actual	FY 2022 Estimate	FY 2023 Estimate
FTE Positions	0.0	0.0	0.0
Beginning Balance	0.0	0.0	0.0
Revenues			
New Federal Revenue	1.3	16.3	21.0
Pass Through Funds (From other state agencies)	0.0	0.0	0.0
Transfers and Other Funds (In)	0.0	0.0	0.0
Total Revenue	1.3	16.3	21.0
Expenditures			
Personal Services	0.0	0.0	0.0
Employee Related Expenses	0.0	0.0	0.0
Professional and Outside Services	0.0	0.0	0.0
Travel In-State	0.0	0.0	0.0
Travel Out-of-State	0.0	16.3	17.0
Food	0.0	0.0	0.0
Pass-Through Funds (To Other State Agencies)	0.0	0.0	0.0
Pass-Through Funds (To Non-State Agencies)	0.0	0.0	0.0
Aid to Individuals	0.0	0.0	0.0
Other Operating Expenditures	0.0	0.0	0.0
Land Acquisition and Captial Projects	0.0	0.0	0.0
Capital and Non Capital Equipment	1.3	0.0	4.0
Cost Allocation / Indirect Costs	0.0	0.0	0.0
Transfers and Refunds (Out)	0.0	0.0	0.0
Total Expenditures	1.3	16.3	21.0
Ending Balance	0.0	0.0	0.0

Sources & Uses Details of All Grants

Agency: CCA Corporation Commission

Date Printed: 8/26/2021 8:16:58 AM

Grant Title: State Damage Prevention Program Grants

AFIS Grant #: CCA21005 CFDA: 20.720

	FY 2021 Actual	FY 2022 Estimate	FY 2023 Estimate
FTE Positions	1.0	0.0	0.0
Beginning Balance	0.0	49.0	51.3
Revenues			
New Federal Revenue	99.8	99.8	99.8
Pass Through Funds (From other state agencies)	0.0	0.0	0.0
Transfers and Other Funds (In)	0.0	0.0	0.0
Total Revenue	99.8	99.8	99.8
Expenditures			
Personal Services	32.1	52.5	52.5
Employee Related Expenses	9.1	21.0	21.0
Professional and Outside Services	0.0	0.0	0.0
Travel In-State	4.8	15.0	15.0
Travel Out-of-State	0.0	0.0	0.0
Food	0.0	0.0	0.0
Pass-Through Funds (To Other State Agencies)	0.0	0.0	0.0
Pass-Through Funds (To Non-State Agencies)	0.0	0.0	0.0
Aid to Individuals	0.0	0.0	0.0
Other Operating Expenditures	1.9	4.0	4.0
Land Acquisition and Captial Projects	0.0	0.0	0.0
Capital and Non Capital Equipment	2.9	5.0	5.0
Cost Allocation / Indirect Costs	0.0	0.0	0.0
Transfers and Refunds (Out)	0.0	0.0	0.0
Total Expenditures	50.8	97.5	97.5
Ending Balance	49.0	51.3	53.6

Listing of Performance Measures of All Grants

Agency: CCA Corporation Commission

Title: Pipeline Safety Program State Base Grant

AFIS Grant No: CCA20006 CFDA: 20.700 Grantor: PIPELINE AND HAZARDOUS MATERIALS SAFETY

Periodic: Periodic Renewal Start Date: 1/1/2020 End Date: 12/31/2020

Type of Grant: Competitive Fundin If Other, Explain: USDOT- Pipeline Safety Office distribution to

Administrative costs are permitted to

participating state programs, based on % of prior be paid using this federal money:

V

year allowed expenditures, and available funds in the

federal budget.

Fed. % or \$ Cap: 0 Source of Match: URRF

AFIS fund number where the grant is maintained: 2000

Is this American Recovery and Reinvestment Act money (Stimulus)? No Is this from 2020 federal stimulus funding? No

Description: To develop, support and maintain inspection and enforcement activities for State gas and hazardous liquid pipeline safety programs.

Performance Measure: Total intrastate inspections

 FY 2020
 FY 2021
 FY 2022
 FY 2023

 230
 234
 200
 200

Performance Measure Description:

The number of pipeline inspections conducted within Arizona.

Performance Measure: Total master meter inspections

 FY 2020
 FY 2021
 FY 2022
 FY 2023

 1103
 1063
 1000
 1000

Performance Measure Description:

The number of inspections of master meters.

Performance Measure: Investigated incidents

 FY 2020
 FY 2021
 FY 2022
 FY 2023

 275
 243
 200
 200

Performance Measure Description:

The number of pipeline safety incidents investigated.

Performance Measure: Master meter training classes held/persons attending

 FY 2020
 FY 2021
 FY 2022
 FY 2023

 11/164
 3/22
 15/200
 15/200

Performance Measure Description:

The number of master meter training classes held and the number of persons attending those training classes.

Date Printed: 8/26/2021 8:17:09 AM

Listing of Performance Measures of All Grants

Agency: **Corporation Commission**

Title: **Railroad Safety**

AFIS Grant No: CFDA: CCA21003 20.301 Grantor: FEDERAL RAILROAD ADMINISTRATION, TRANSP

Periodic: Periodic Renewal **Start Date:** 9/1/2020 End Date: 8/31/2022

Competitive Fundin If Other, Explain: Grant only covers In-State and Out of State travel to Administrative costs are permitted to Type of Grant: certified FRA training classes.

be paid using this federal money:

Source of Match: Fed. % or \$ Cap: 0

AFIS fund number where the grant is maintained: 2000

Is this American Recovery and Reinvestment Act money (Stimulus)? No Is this from 2020 federal stimulus funding?

Description: To improve railroad safety and reduce railroad-related casualties and accidents.

Performance Measure: This grant only covers travel and training related to FRA certified courses

FY 2020 FY 2021 FY 2022 FY 2023

Performance Measure Description:

This grant only covers travel, training and computer equipment related to FRA certified courses

Date Printed: 8/26/2021 8:17:10 AM

Listing of Performance Measures of All Grants

Agency: CCA Corporation Commission

Title: State Damage Prevention Program Grants

AFIS Grant No: CCA21005 CFDA: 20.720 Grantor: PIPELINE AND HAZARDOUS MATERIALS SAFETY

Periodic: Periodic Renewal Start Date: 9/28/2020 End Date: 9/27/2021

2000

Type of Grant: Competitive Fundin If Other, Explain: The purpose of these grants is to establish, or improve, comprehensive State programs designed to be paid using this federal money:

protect underground pipeline facilities from excavation damage. The statute sets forth nine elements of an effective State Damage Prevention

V

program.

Fed. % or \$ Cap: 0 Source of Match: NA

AFIS fund number where the grant is maintained:

Is this American Recovery and Reinvestment Act money (Stimulus)?

Is this from 2020 federal stimulus funding?

Description: To improve State Damage Prevention programs, which are intended to protect underground facilities from excavation damage.

Performance Measure: Number of Investigations Conducted

 FY 2020
 FY 2021
 FY 2022
 FY 2023

 0
 115
 130
 130

Performance Measure Description:

Enforcement of state damage prevention laws and regulations for all aspects of the damage prevention process, including public education, and the use of civil penalties for violations assessable by the appropriate state authority.

Performance Measure: Number of AZ811 Center Seminars Conducted

 FY 2020
 FY 2021
 FY 2022
 FY 2023

 0
 8
 12
 12

Performance Measure Description:

Statewide Damage Prevention Seminars to provide additional training as well as assisting the AZOPS in getting our message out to dig and operate safely.

Date Printed: 8/26/2021 8:17:10 AM

CCA 0.	.0 Agency Summary	
	CORPORATION COMMISSION	
Matthew	v Neubert, Executive Director	
(602) 542-3931		
Arizona Constitution Article XV, A.R.S. §§ 40-101 et seq.		
Plan Contact: Kimberly Battista, Director		
	Administrative Services (602) 542-0747	

Mission:

To exercise exclusive State regulatory authority over public service corporations (public utilities) in the public interest; to grant private-sector corporate status and maintain business entity records; to ensure the integrity of the securities marketplace; and to foster the safe operations of railroads and gas pipelines in Arizona.

Description:

The Corporation Commission is composed of five elected Commissioners. Staffing is provided in nine divisions, each headed by a division director serving under the Commission's executive director. The Commission's primary responsibilities are established in the Arizona Constitution and statutes and include reviewing and establishing public utility rates; regulating the sale of securities; ensuring pipeline and railroad safety; and serving as the repository of corporate and LLC business entity filings in accordance with State law.

CCA	1.0	Prog	ram Summary
33.1 2.3		ADM1	NISTRATION
Kimberly Battista, Director			
Administrative Services Division (602) 542-0747			
A.R.S. § 40-105			

Mission:

To provide the executive leadership and decision-making authority for the timely resolution of matters coming before the Commission. To plan, coordinate and direct the administrative and fiscal activities necessary to support the Commissioners and all divisions of the Commission.

Description:

The Administration Division is composed of the five elected commissioners and their staff, the Executive Director's Office and the Administrative Services Office. The Chief Executive Officer of the Commission is the Executive Director, who serves at the pleasure of the Commissioners. The Administrative Services Director oversees the administrative and fiscal functions of the Commission. The Administrative Services office provides accounting, payroll, purchasing, building management and personnel support for the entire Commission.

◆ Goal 1 To ensure all matters coming before the Commission are resolved in a timely manner, in accordance with administrative procedures.

Objective: 1 FY2021: Commission Meetings FY2022: Commission Meetings FY2023: Commission Meetings

Performance Measures	FY 2021 Actual	FY 2022 Estimate	FY 2023 Estimate	
Open Meeting held	11	15	15	
Open Meeting Agenda items	241	300	300	
Staff Meetings held	14	17	17	
Staff meeting Agenda items	82	75	75	
Special Open Meeting / Workshops held	7	15	15	
Special Open Meeting / Workshop Agenda Items	45	50	50	
Public Comment meetings held	0	2	2	
Public Comment Agenda items	0	5	5	
Joint Appearance (3 or more Commissioners at an event)	1	3	3	
Stakeholder meetings	2	3	3	
Stakeholder Agenda Items	13	15	15	

◆ Goal 2 To provide business services to all Divisions.

Objective: 1 FY2021:

FY2022: Administrative Services

FY2023:

Performance Measures	FY 2021 Actual	FY 2022 Estimate	FY 2023 Estimate
Purchase orders issued	818	600	600
Claims processed	1,778	1,500	1,500
Revenue deposited with the Treasurer (in millions)	72.8	70	70

CCA 2.0

Program Summary

HEARINGS

Jane Rodda, Chief Administrative Law Judge Hearing Division (520) 628-6552 A.R.S. § 40-243 to 40-255

Mission:

To preside over administrative hearings and procedural conferences concerning complex utility and securities matters, and to write and submit Proposed Opinion and Orders for the Commissioners' consideration at Open Meeting.

Description:

The Hearing Division exercises the Commission's authority to hold public hearings and arbitrations on matters involving the regulation of public service corporations, the sale of securities, and the registration of non-municipal corporations. Under the direction of the Administrative Law Judges, proceedings are conducted through formal hearings that include taking sworn testimony, cross-examination of witnesses, admission of documentary and other physical evidence, and submission of oral arguments or post-hearing briefs. The Administrative Law Judges process Rate and Certificate of Convenience and Necessity applications under a procedural schedule that complies with the Commission's "timeclock" rules to ensure that Recommended Opinion and Orders are issued in a timely manner. The Hearing Division is also responsible for Commission record-keeping through its Docket Control Center. The Hearing Division is working towards improving efficiency through modernization of electronic processing and enhancing the Division's information technology and infrastructure.

◆ Goal 1 To conduct fair and impartial hearings, and to propose timely, factually, and legally sound Orders for the

Commissioners' consideration.

Objective: 1 FY2021:

FY2022: Hearings and Conferences

FY2023:

Performance Measures	FY 2021 Actual	FY 2022 Estimate	FY 2023 Estimate	
Number of hearings/arbitrations held	50	50	50	
Procedural Orders issued	618	800	800	
Proposed Orders issued	101	95	95	

Goal 2 To provide timely and efficient docket services to regulated utilities and consumers.

Objective: 1 FY2021:

FY2022: Docketing Services

FY2023:

Performance Measures	FY 2021 Actual	Estimate	Estimate	
Open Meeting items processed	1130	1100	1100	
Filings docketed (in thousands)	9.1	9	9	
Number of Decisions	413	450	450	

CCA	3.0	Program Summary	
		CORPORATIONS	
Tanya	Gibson, Directo	r	
Corpo	rations Division	(602) 542-3026	
A.R.S	. Title 10		

Mission:

To approve corporate names and grant corporate or limited liability company status to entities organizing under the laws of the State of Arizona; to approve applications from foreign corporations and limited liability companies to transact business in this State; to collect annual reports from all corporations of record; and to maintain corporate and limited liability company records for the benefit of public record and service of process.

Description:

The Corporations Division is comprised of six sections (Examination, Records, Call Center, Customer Contact Center, Same Day/Next Day and Initial Processing). The Division also has two staff members in the Tucson office of the Corporation Commission to provide some services to the residents of Southern Arizona.

The Corporations Division approves for filing all articles of incorporation, amendments to articles, mergers, consolidations, withdrawals, and dissolutions for Arizona corporations; approves corporate and limited liability company (LLC) names; approves all articles of organization, amendments, changes and terminations for LLCs; grants authority to foreign (non-Arizona) corporations and LLCs transacting business in this State; propounds interrogatories when necessary; and may administratively dissolve or revoke corporations and LLCs that do not comply with specific provisions of Arizona law.

The Division collects from every corporation an annual report reflecting the current statutory agent, corporate address, amount of stock issued (for profits), lists of officers and directors, Certificate of Disclosure and Statement of Bankruptcy. The Division updates the corporation's public record with information provided by the annual report and also when amendments or changes are submitted by the corporation. The Division must maintain all information on corporations and LLCs in a data format conducive to public access; respond to public questions concerning Arizona corporations and LLCs; and respond to the needs of the business sector by disseminating information. The Division has limited investigatory powers and no regulatory authority. Arizona corporations and LLCs, however, may

be administratively dissolved if certain statutory requirements are not met. Likewise, the

authority of foreign (non-Arizona) corporations or LLCs to transact business in Arizona may be administratively revoked. The Division acts as an agent for Arizona corporations and limited liability companies whenever either entity does not maintain a statutory agent or when the agent cannot be located. In these instances, services of process directed to the entity are accepted by the Records Section on behalf of the entity.

New measures were added to FY2021. Specifically, total percentage of electronic filings and total number of same day/next day filings. The addition of these data points this fiscal year is why there is no data for prior years.

Goal 1 To provide customers with timely processing of their business documents.

Objective: 1 FY2021:

FY2022: Records processing

FY2023:

F12023:				
	FY 2021	FY 2022	FY 2023	
Performance Measures	Actual	Estimate	Estimate	
Percent of expedited requests achieved within 5 business days on average	74	100	100	
Percent of regular requests achieved within 30 business days on average	99	100	100	
Range of days to process expedited requests - Examination Section	1-6	1-3	1-3	
Range of weeks to process regular requests - Corporate Filings	1-6	1-3	1-3	
Total Active LLCs	1,195,240	1,203,000	1,502,000	
Total active corporations and Limited Liability Corporations recorded	1,761,823	1,773,000	2,074,000	
Total number of paper filings	72,741	72,000	70,000	
Total number of electronic filings	432,452	435,000	438,000	
Total filings received	505,193	550,000	585,000	
Total percentage of electronic filings	86	86	89	
Range of days to process regular requests - Annual Reports	16-18	15-17	15-17	
Range of days to process Expedited requests - Annual Reports	1-3	1-3	1-3	
Total number of Annual Reports filed electronically	136,412	140,000	145,000	
Total number of Annual Reports filed	143,700	146,000	151,000	
Total number of Same Day/Next Day filings	6,154	6,300	6,500	

◆ Goal 2 To provide customers the most expedient public information services possible.

Objective: 1 FY2021: Customer service and requests

FY2022: Customer service and requests FY2023: Customer service and requests

	FY 2021	FY 2022	FY 2023	
Performance Measures	Actual	Estimate	Estimate	
Division-wide calls received	148,908	149,000	150,000	
Division-wide calls answered	109,555	119,200	120,000	
Range of days to process expedited requests - Records Section	3-5	2-4	1-3	
Range of days to process regular requests - Records Section	15-17	15-17	15-17	
Counter, mail and fax work orders	15,729	16,000	17,250	
Number of website hits (in millions)	34.2	34.2	34.3	
Corps. Forms hits	52,918	60,000	62,000	
Explanation: Changed from	millions to tho	usands in FY18	3	
Total number of document images viewed (in millions)	1.4	1.4	1.5	

Goal 3 To streamline and improve internal customer-related administrative/ operational functions.

Objective: 1 FY2021:

FY2022: Customer relation operations

FY2023:

F12023.				
Performance Measures	FY 2021 Actual	FY 2022 Estimate	FY 2023 Estimate	
Total mail and faxes received, division-wide	39,909	39,000	38,750	
Number of documents scanned - IPS Section	59,725	58,000	55,000	
Total Payments processed	358,598	362,000	365,000	

Goal 4 To expand training opportunities for division staff members.

Objective: 1 FY2021:

FY2022: Staff Training

FY2023:

Performance Measures	FY 2021 Actual	FY 2022 Estimate	FY 2023 Estimate	
General in-house class hours	1,434	1,000	1,000	_
Class hours per full-time equivalent (FTE)	28.69	25	25	

CCA 4.0

Program Summary

SECURITIES

Mark Dinell, Director

Securities Division (602) 542-0626

A.R.S. §§ 44-1801 to 44-2041

Mission:

To ensure the integrity of the securities marketplace through investigative actions as well as the registration and/or oversight of securities, securities dealers and brokers, investment advisers, and their representatives; to enhance legitimate capital formation; and to minimize the unnecessary burden and expense of regulatory compliance by legitimate businesses.

Description:

The Division reviews prospective offerings of securities to ascertain that full and fair disclosure is made to potential securities investors and that the terms of offerings are not inherently fraudulent. Securities dealers and salespersons are required to register with the Division. Investment advisers and their representatives are required to be licensed by the Division unless exempt. The Division reviews these applications and monitors the conduct of dealers and salespersons, investment advisers, and their representatives and investigates possible violations. Where the evidence warrants, the Division brings administrative, civil, or criminal enforcement actions. The Division is working towards improving efficiency through modernization of

electronic processing and enhancing the Division's information technology and infrastructure.

♦ Goal 1 To ensure that registered securities offered to public investors are structured fairly and equitably and fully disclose all information necessary for an investor to make an informed decision.

Objective: 1 FY2021:

FY2022: Applications and Filings FY2023: Applications and Filings

Performance Measures	FY 2021 Actual	FY 2022 Estimate	FY 2023 Estimate	
Number of applications/filings	26072	26,000	26000	
Number of registrations/exemptions	28944	28,000	28000	
Number of exemptions (Rule 126)	2895	2000	2000	
Number of months required to review applications	1.5	1.5	1.5	
Number of other exemptions	47	60	60	
Number of name changes	1,671	1,500	1,500	
Number of dealer examinations	8	2	2	
Number of dealer registrations	1,816	1,800	1,800	
Number of salesman registrations	221,489	200,000	210,000	
Number of IA registrations	700	500	500	
Number of IAR registrations	10,683	9,000	9,000	
Number of IA examinations	29	40	40	
Number of Public Educational Programs	33	30	30	
Number of Legislative initiatives	0	0	0	

Goal 2 To reduce the public investor losses and protect Arizona's reputation from damage caused by fraudulent sales and services peddled to victims by unlicensed and unregistered frauds.

Objective: 1 FY2021: Cases and Orders

FY2022: Cases and Orders FY2023: Cases and Orders

	202	1 - 2023 A	RIZUNA IVIA	SIE
Performance Measures	FY 2021 Actual	FY 2022 Estimate	FY 2023 Estimate	
Number of complaints	183	200	200	
Enforcement action: number of investigations initiated	189	50	50	
Enforcement action: number of subpoenas issued	250	200	200	
Commission Order: Number of Cease and Desist Orders	29	25	25	
Commission Order: Fines- Number of Respondents	61	30	30	
Commission Order: Restitution - Number of Respondents	56	30	30	
Number of civil cases initiated	3	0	0	
Number of indictments - True Bills	2	5	5	
Number of civil proceedings closed	2	2	2	
Number of civil proceedings open at year end	2	2	2	
Total examinations under oath	9	30	2	
Number of cases to hearing	28	2	30	
Administrative Proceedings: Number Respondents	73	30	30	
Number of administrative proceedings initiated	28	15	15	
Civil Proceeding Initiated : Number of Defendants	9	0	0	
Number Criminal Defendants - Indicted	2	5	5	
Number of Criminal Restitution Orders	3	5	5	
Number of Defendant Pleas and Convictions	8	5	5	
Explanation: 30 Number of Investigations Closed	150	30	30	
Number of Investigations Open at Year End	153	75	75	
Number of Respondents: Commission Orders	74	40	40	

CCA	5.0	Program Summary
		RAILROAD SAFETY
Chris	Watson, Director	
(602)	262-5601	
A.R.S	5. §§ 42-201 et. seq.	

Mission:

To ensure that the citizens of Arizona as well as railroad employees throughout the State have a Railroad System that is operated and maintained in as safe a manner as possible.

Description:

The Railroad Safety Section is responsible for inspection activities on both intrastate and interstate railroads operating in Arizona. Inspection activities are carried out under the authority of the federal government by way of an Interagency Agreement between the Commission and the Federal Railroad

Administration (FRA). It is through this agreement that the Commission's Rail Safety Staff obtains the authority to fulfill its mission objectives.

Under the terms of the agreement, Commission Inspectors must be FRA certified. Inspectors conduct inspections, informing railroads of any defects that are found. Defects must be corrected and verified by a re-inspection. If an inspector finds that defects were not corrected and no effort was made to address the problem, he/she may submit a federal violation against the company. The Division is working towards improving efficiency through modernization of electronic processing and enhancing the Division's information technology and infrastructure.

◆ Goal 1 To promote and ensure the safe operation of Arizona railroads.

Objective: 1 FY2021:

FY2022: Inspections and Violations

FY2023:

	FY 2021	FY 2022	FY 2023	
Performance Measures	Actual	Estimate	Estimate	
Miles of railroad track inspected	3,993	3,900	3,900	
Freight cars inspected	2,621	2,500	2,500	
Locomotive units inspected	114	100	100	
Operating practices inspections	143	140	140	
Hazardous materials inspections	1,245	1,100	1,100	
Grade crossing inspections	278	220	200	
Industrial spur track inspections	141	100	100	
Federal violations filed	13	20	10	
Derailments	38	50	50	
Number of grade crossing accidents	35	35	35	
Other accidents	34	40	20	
Grade crossing complaints	48	50	55	
Other complaints	20	40	45	
Operation Lifesaver presentations	4	2	4	
HazMat Accidents/Incidents	28	30	30	

◆ Goal 2 To ensure rail/highway grade crossings safety.

Objective: 1 FY2021:

FY2022: Grade crossing Safety

FY2023:

	FY 2021	FY 2022	FY 2023	
Performance Measures	Actual	Estimate	Estimate	
Grade crossings improved	3	8	5	
New Grade Crossings Installed	0	1	0	
Signal & Train control inspections	128	120	120	
Signal system components inspected	1,226	1,100	1,100	

CCA 6.0 Program Summary
PIPELINE SAFETY
Chris Watson, Director
(602) 262-5601

Mission:

A.R.S. §§ 42-201 et. seq.

To enforce federal and state pipeline safety regulations and to provide training and guidance to pipeline operators to ensure safe operation of pipeline facilities. To enforce the Arizona Underground Facilities Law and to provide training to facility owners and excavators in an attempt to reduce damage to underground facilities and to eliminate personal injuries and deaths associated with underground facilities.

Description:

The Pipeline Safety Office maintains staff in Phoenix and Tucson. The Office has the responsibility for the inspection of all intrastate pipeline operators within the State of Arizona. The Office also has the responsibility to enforce the Arizona Underground Facilities Law and to provide training to facility owners and excavators. The Office conducts training classes for operators of master meter gas systems and is an active participant in the Arizona 811 program. The Division is working towards improving efficiency through modernization of electronic processing and enhancing the Division's information technology and infrastructure.

 Goal 1 To protect the public and the environment by providing the highest level of pipeline safety awareness.

Objective: 1 FY2021:

FY2022: Inspections and Violations

FY2023:

112025.				
Performance Measures	FY 2021 Actual	FY 2022 Estimate	FY 2023 Estimate	
Fines collected (in thousands)	158	40	40	
Total intrastate inspections (major operator only)	234	200	200	
Violations: Intrastate (major operators only) Prior years include master meter operators	86	50	50	
Violations: Master Meter	943	1,000	1,000	
Total master meter inspections	1,063	1,000	1,000	
Total number of code compliance inspections	1,063	1,000	1,000	
Total Underground Facilities Law violations written	5650	50	0	
Random Underground Facilities Law inspections	248	100	180	
Seminars/Public awareness meetings held	4	20	20	
Investigated incidents	243	200	200	
Total number of Interstate pipeline safety violations	4	0	0	
Total interstate inspections	19	15	15	

Goal 2 To ensure the pipeline operators in Arizona operate gas pipeline systems as safely as possible.

Objective: 1 FY2021:

FY2022: Pipeline Safety

FY2023:

Performance Measures	FY 2021 Actual	FY 2022 Estimate	FY 2023 Estimate	
Total intrastate violations corrected (major operators only) *Past years included Master Meter violations corrected	82	50	50	
Major pipeline operators training classes held	0	0	0	
Master Meter training classes held/persons attending	3/22	15/200	15/200	
One Call training classes held/persons attending	7/343	25/1,500	25/1,500	
Total master meter violations corrected	1,032	1,000	1,000	

♦ **Goal** 3 To receive and maintain an interagency agreement with the Federal Dept. of Transportation to ensure safe operations of interstate pipeline.

Objective: 1 FY2021:

FY2022: Interstate relations

FY2023:

	FY 2021	FY 2022	FY 2023	
Performance Measures	Actual	Estimate	Estimate	
Renewal of interstate agreement for	2	2	2	
gas and liquid				

◆ Goal 4 To maintain and improve the professional skills of the ACC pipeline staff.

Objective: 1 FY2021:

FY2022: Staff Training

FY2023:

	FY 2021	FY 2022	FY 2023	
Performance Measures	Actual	Estimate	Estimate	
Development/updating of training	16	15	15	
courses for staff				

CCA 7.0 Program Sur	nmary
UTILITIE	S
Elijah O. Abinah, Director	
Utilities Division (602) 542-4251	
A.R.S. § 40-201 et. seq.	

Mission:

To recommend thoroughly researched, sound regulatory policy and rate recommendations to the Commissioners, which are based on a balanced analysis of the benefits and impacts on all stakeholders and are consistent with the public interest.

Description:

The Utilities Division carries out its responsibilities through seven organizational sections: Administrative Services, Compliance, Consumer Services, Directors Office, Engineering, Finance & Regulatory Analysis and Telecom & Energy. The Utilities Division makes specific recommendations to the Commissioners to assist them in reaching decisions regarding public utility rates, financial condition and quality of service for approximately 550 traditional utilities. The Division implements Commission rules. The Division conducts research, presents evidence in hearings, and contracts with utility rate analysts and expert witnesses in carrying out its responsibilities. The Division also monitors compliance with Commission decisions. The staff conducts public workshops and other public proceedings on various regulatory topics. The Division is working toward improving efficiency through modernization of electronic processing and enhancing the Division's information technology and infrastructure.

Goal 1 To ensure that utility service within the Commission's jurisdiction is available to all consumers at authorized rates.

Objective: 1 FY2021:

FY2022: Regulation and Rate Cases

FY2023:			
Performance Measures	FY 2021 Actual	FY 2022 Estimate	FY 2023 Estimate
Utilities regulated	538	541	541
Rate cases completed	43	37	37
Fariff applications processed	118	105	105

Goal 2 To ensure that any transition of the telecommunications and electricity generation markets from the current regulated monopoly structure to one of competition maintains safe and reliable service.

Objective: 1 FY2021:

FY2022: Telecom applications

FY2023:

Performance Measures	FY 2021 Actual	FY 2022 Estimate	FY 2023 Estimate
CLEC applications filed	33	35	35
ILEC applications filed	3	8	8
CLEC Interconnection Agreements filed	57	35	35
Certifications processed: CLECs	19	15	15
Certifications processed: ILEC	1	0	0
CLEC interconnection agreements processed	24	20	20
Total Telcom applications filed	93	78	78
Total Telecom applications processed	68	58	58

Goal 3 To maximize the Division's operating efficiency through modernization of electronic processing and enhancing the Division's information technology.

Objective: 1 FY2021:

FY2022: Customer Service

FY2023:

	FY 2021	FY 2022	FY 2023	
Performance Measures	Actual	Estimate	Estimate	
Consumer complaints/requests	3,826	3,881	3,881	
submitted electronically				

 Goal 4 To maintain public involvement, accessibility, and regulatory oversight by conducting workshops, forums, and community outreach programs.

Objective: 1 FY2021:

FY2022: Public Awareness

FY2023

112025.				
Performance Measures	FY 2021 Actual	FY 2022 Estimate	FY 2023 Estimate	
Number of public awareness functions	15	20	20	
Number of water workshops	0	2	2	
Number of electric workshops	6	8	8	

CCA 8.0

Program Summary

LEGAL

Robin Mitchell, Chief Counsel Legal Division (602) 542-6029

A.R.S. § 40-106

Mission:

To provide legal representation to the Corporation Commission in the performance of all of its powers and duties, except for matters pertaining to

the activities of the Securities Division.

Description:

Matters handled by the Legal Division fall into five general categories: Commission dockets; federal regulatory dockets; litigation; other administrative matters; and special projects. The Legal Division represents the Commission in all matters relating to public utility-rate setting, and in other areas not associated with the Securities Division. Securities-related legal cases are litigated by the Attorney General's Office. The Division is working towards improving efficiency through modernization of electronic processing and enhancing the Division's information technology and infrastructure.

◆ Goal 1 To provide efficient, high-quality legal representation.

Objective: 1 FY2021:

FY2022: Staff Training and Tools

FY2023:

Performance Measures	FY 2021 Actual	FY 2022 Estimate	FY 2023 Estimate	
Education and training expenditures (\$)	5,296	7,200	7,200	
Attorney legal education classes completed	44	20	20	
Job-related education classes for attorneys	44	75	75	
Classes completed: job-related education for support staff	14	20	20	
Expenditures on advanced research tools	26,662	33,000	33,000	

◆ Goal 2 To provide high-quality representation in administrative matters before the Corporation Commission.

Objective: 1 FY2021:

FY2022: Hearings and Processing of Documents

FY2023:

Performance Measures	FY 2021 Actual	FY 2022 Estimate	FY 2023 Estimate	
Docketed matters handled	360	500	500	
Administrative hearing days handled by the Legal Division	178	30	30	
Orders to Show Cause prepared by the Legal Division	0	1	1	
Formal complaints prepared by the Legal Division	0	1	1	
Discovery/Data Requests/ Responses/ Oppositions prepared	175	300	300	
Motions, Briefs, & other pleadings prepared	186	300	300	

 Goal 3 To provide high-quality representation in Judicial matters before various courts.

Objective: 1 FY2021:

FY2022: Commission Actions

FY2023:

Performance Measures	FY 2021 Actual	FY 2022 Estimate	FY 2023 Estimate
Commission actions appealed to courts	1	3	3
Motions, briefs and other pleadings filed in courts	38	20	20

◆ Goal 4 To provide high-quality legal advice to the Commission.

Objective: 1 FY2021:

FY2022: Agency Meetings

FY2023:

		FY 2021	FY 2022	FY 2023	
Performance Measu	res	Actual	Estimate	Estimate	
Open/Special Open Meetings attended by Legal counsel		52	40	40	
Explanation:	On numerous	occassions, mo	re than 1 staff	member attend.	
Line Siting hearing da counsel	ys attended by	0	4	4	
Explanation:	On numerous	occassions, mo	re than 1 staff	member attend.	
Commission Staff Mee by counsel	etings attended	17	20	20	
Explanation: On numerous occassions, more than 1 staff me			member attend.		

CCA	9.0 Program Summary		
	INFORMATION TECHNOLOGY		
Letty Butner, IT Director			
(602)	542-0671		
A.R.S.	5. § 40-105 (B)(2)		

Mission:

To provide accurate, efficient, and timely technology design, development, implementation, communications and maintenance support services to the agency and its respective divisions.

Description:

The Information Technology Division provides technology services and support such as application development, network services, hardware support, and project management for the entire Commission. The Division is working towards improving efficiency through modernization of electronic processing and enhancing the Division's information technology and infrastructure.

♦ Goal 1

To provide electronic interaction effectively with the public and other governmental entities. In addition, to implement effective protocols, software, and communication with the public to allow them to retrieve and submit data, forms, and all other documents.

Objective: 1 FY2021: Electronic submissions FY2022: Electronic submissions FY2023: Electronic submissions

Performance Measures	FY 2021 Actual	FY 2022 Estimate	FY 2023 Estimate	
Number of Corporations available via the internet (in thousands) * - Includes entities that are not active, but not past their 6 year removal date.	1,762	1,900	2,200	
Number of dockets available via the internet (in thousands)	23.6	24.6	26	
Number of internet-submitted electronic filings to the ACC (in thousands)	438.8	450	450	

◆ **Goal** 2 To use information technologies effectively to enhance intraaqency communications and performance.

Objective: 1 FY2021: Consumer outreach and availability
FY2022: Consumer outreach and availability
FY2023: Consumer outreach and availability

Performance Measures	FY 2021 Actual	FY 2022 Estimate	FY 2023 Estimate
Number of hits to agency intranet pages (in thousands of user sessions)	122.2	85	85
Percentage of staff using electronic document management integrated with business processes.	86	91	91

◆ Goal 3 To provide the public with video and audio broadcasts of agency meetings and decisions for communication, participation and transparency.

Objective: 1 FY2021: Agency Meetings Broadcasted FY2022: Agency Meetings Broadcasted FY2023: Agency Meetings Broadcasted

Performance Measures	FY 2021 Actual	FY 2022 Estimate	FY 2023 Estimate	
Open Meetings	23	24	24	
Hearings	163	130	120	
Special Open Meetings	19	18	18	
Staff Meetings	17	12	12	
Workshops	4	8	8	

CCA	10.0	Program Summary
		COMMUNICATIONS
,		
A.R.S	. § 40-105 (B)(2)	