## Arizona Public Service Company 2017 Summer Preparedness

Arizona Corporation Commission April 25, 2017





#### **Presenters**

Jeff Burke
 Director, Resource Planning

#### Mikel Cole

Director, Transmission and Distribution Statewide Delivery



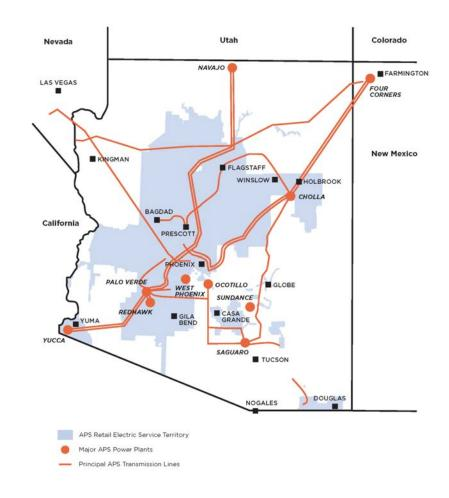
## **APS 2017 Summer Readiness Overview**

- Generation resources, fuel supplies and transmission capacity in place to meet reliably customer demand
  - 2017 expected peak of 7,023 MW
- Emergency response improvements and improved integration with external agencies
- New and improved technology and communication channels in place for customers
- Additional system improvements and maintenance efforts on track for summer



### **APS Service Territory**

- 11 of Arizona's 15 counties
- 34,646 square mile service area
- Serving about 2.7 million people
- 430 substations, 300,000 transformers, more than 550,000 poles and structures
- More than 35,000 miles of transmission and distribution lines

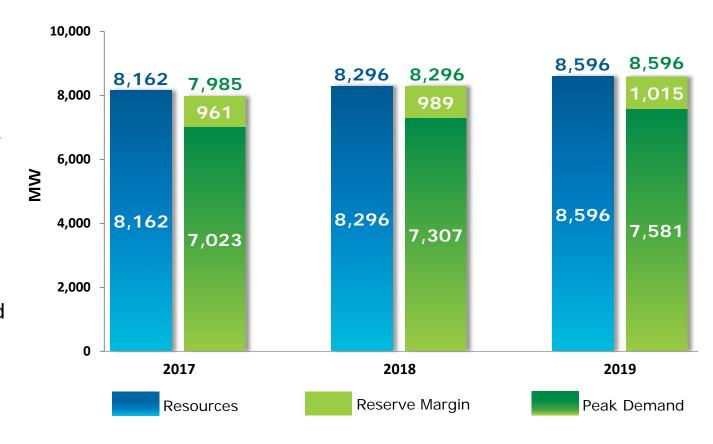




### 2017 - 2019 Peak Resources and Demand - System

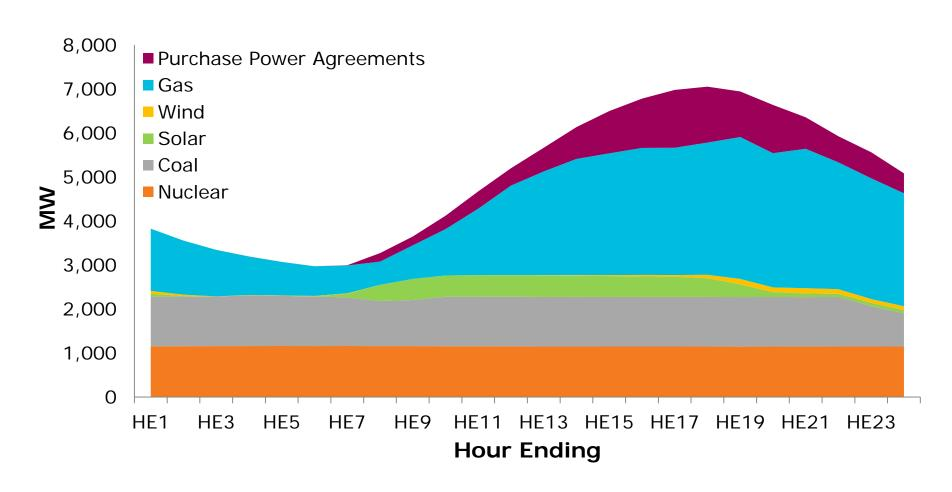
## Planned reserve margin to manage uncertainties

- Unplanned unit outages
- Varying levels of customer participation in resource standards
- Resource
   additions needed
   in 2017 and
   beyond to
   maintain 15%
   reserve margin
   minimum





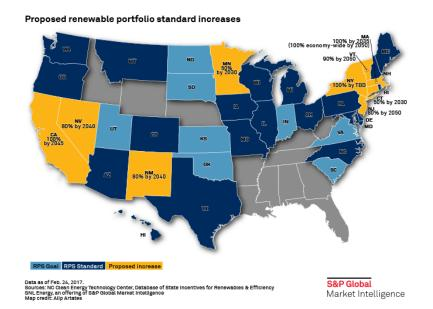
### Peak Day Generation Stack June 19, 2016

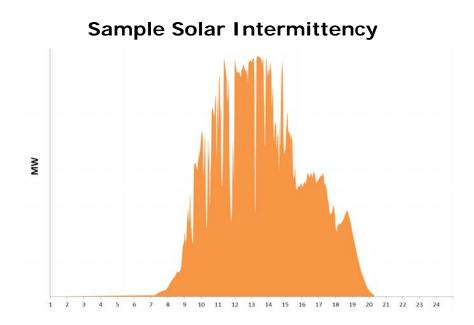




#### Changing System Resources and Summer Reliability

- Regional state renewable mandates are increasing solar resources throughout the west
- Solar intermittency is increasing the need for flexible generation

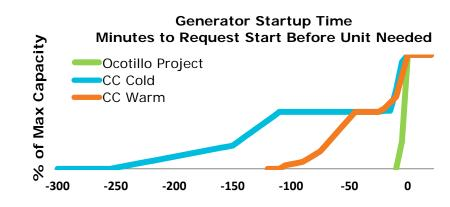




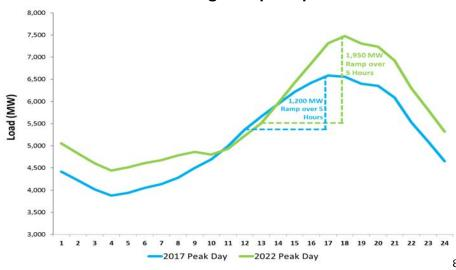


## Flexible Natural Gas Resources Will Provide Affordable Near-Term Reliability

- Increasing deployment of solar resources drives the need for fast-starting and quick-ramping capacity
- Flexible resources can be used for both summer capacity needs as well as non-summer net load management
- APS will continue to use EIM to enhance customer economics









### Microgrids and Storage Solutions

#### **Microgrids**

- Yuma Marine Corps Air Station
   Microgrid has responded to 10
   regional grid events to date
- Provides autonomous frequency response
- Full output in less than 20 seconds



#### **APS Storage Projects**

- APS pilot storage deployments available for support throughout summer months allowing for performance evaluation
  - Solar Power Partners (SPP) Two batteries
     (2 MW/2MWh each)
  - Solar Integration Study (SIS) Ten batteries (20 kW/20kWh)





## 2017 Available Generation Resources At Peak

Fuel Source	<u>Capacity</u> (MW)
Gas Combined Cycle	1,852
Coal	1,672
Gas/Oil CT, Steam (504 MW Quick Start)	1,254
Long-Term Contracts (Gas Tolling)	1,235
Nuclear	1,146
Renewables (nameplate 885 MW)	514
Incremental Rooftop Solar (nameplate 180 MW)	15
Microgrid (Quick Start)	33
Demand Response	18
Short-Term Purchase	325
Total	8,064



# APS has adequate fuel supply for all of its generating facilities

#### Palo Verde

- Fuel sourced from multiple suppliers
- 100% of 2017 fuel sourced
  - · Spring Outage, all fuel is on site
  - Fall Outage, all fuel components procured, fabrication on normal schedule
- 100% of fuel requirements contracted through 2018
- Overall station capacity factor over 93% in 2016

#### Other Conventional Generation

 Fuel contracts in place for all other APS generating facilities





#### **Summer Storms of 2016**

- APS replaced 150 poles following July 29, 2016 storm
- Due to hotter weather, 33% more transformers replaced than average
- West Valley experienced the highest storm impact

#### **Liberty to Panda 230kV Line Storm Damage**

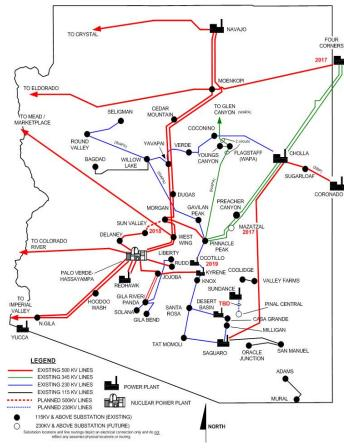




## **Transmission Planning**

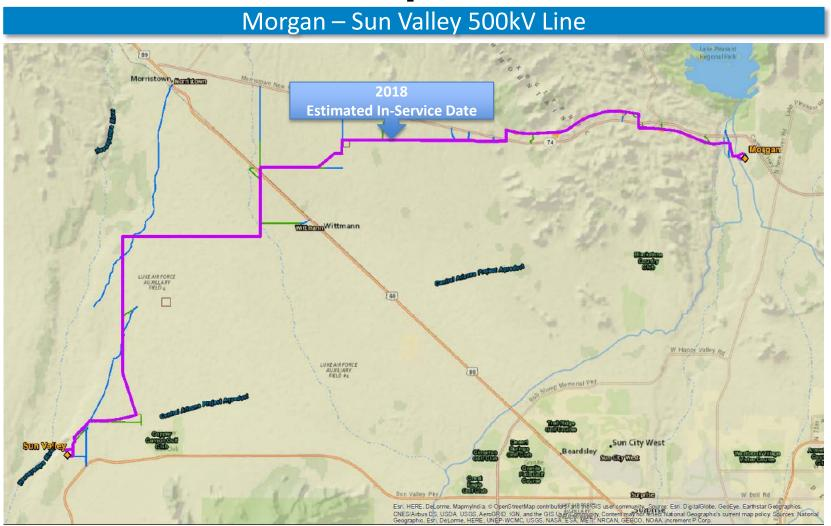
- Significant amount of coordination occurs for the transmission system
- Situational awareness of the transmission grid within the western interconnect has improved
- Access to markets is an important factor in managing supply contingencies and bringing new resources to load

#### APS EHV & OUTER DIVISION 115/230 KV TRANSMISSION PLANS





## **Transmission Improvements**





## Planned Reliability Activities

Category	Activities
System preparation	<ul> <li>Line patrols and tower inspections</li> </ul>
	<ul> <li>Predictive and preventative maintenance programs</li> </ul>
	<ul> <li>Transmission peak load studies</li> </ul>
	<ul> <li>Daisy Mountain substation, serving Anthem area, projected in service May 23, 2017</li> </ul>
management	<ul> <li>Tree trimming on cycle for all transmission circuits and distribution feeders</li> </ul>
	<ul> <li>Wildfire prevention training with APS crews and first responders</li> </ul>
	<ul> <li>Defensible Space Around Poles (DSAP) Program</li> </ul>







## Planned Reliability Activities

Category	Activities
External Emergency Preparedness and Response	<ul> <li>Contacts and process updated for mutual assistance with neighboring utilities (SRP &amp; TEP)</li> </ul>
	<ul> <li>Coordination of summer operating study with nearby utilities</li> </ul>
	<ul> <li>Fire and emergency management coordination with various Federal, State, and Local agencies.</li> </ul>
Internal Emergency Preparedness and Response	Black start system restoration drill
	<ul> <li>Electric Load Curtailment Plan filed with ACC</li> </ul>
	<ul> <li>Incident Command System training</li> </ul>
	<ul> <li>Operations 101 for media and customer care teams</li> </ul>





#### **Customer Service and Technology** Solutions Available 24x7

#### **People**

- Associates available 24/7 to handle outage and electric emergency calls
  - Leveraging of over 50 at home associates when needed for larger storms
- Correspondence assistance with customer specific inquiries on social media



Alerts and notifications campaign

#### **Process**

- Distribution Operation Center (DOC) listening to customer calls to continue our efforts to strengthen communication between Customer Operations and DOC
- Ongoing marketing efforts to promote outage map, outage alerts, mobile app and social media

#### **Technology**

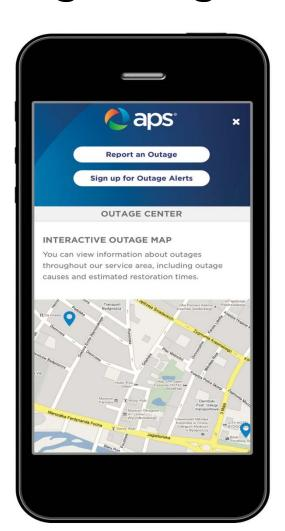
- Launch of Advanced Distribution Management System(ADMS) to report outages
- Improved Interactive Voice Response (IVR) experience
- Outbound dialer utilized for longer duration outage updates



Mobile app campaign



# Digital tools to help customers manage usage



#### APS mobile app

 Create transparency in-usage and demand information

## Notifications and alerts center

- Alert customers via text and email set to their threshold preferences
  - Overall energy usage
  - Peak usage alert
  - Payment alert
  - Outage reporting and map



### **Summary**

- APS has adequate generation resources, fuel supplies and transmission capacity in place to reliably meet customer demand
- APS has made improvements to its emergency response processes and has improved integration with external agencies
- APS is prepared with new and improved technology and communication channels for its customers
- APS's additional system improvements and maintenance efforts are on track and progressing